### **CB**INSIGHTS

# State Of Venture

#### GLOBAL | 2021

Global data and analysis on dealmaking, funding, and exits by private market companies



# Guess Less. Win More.

Sign up for a free trial

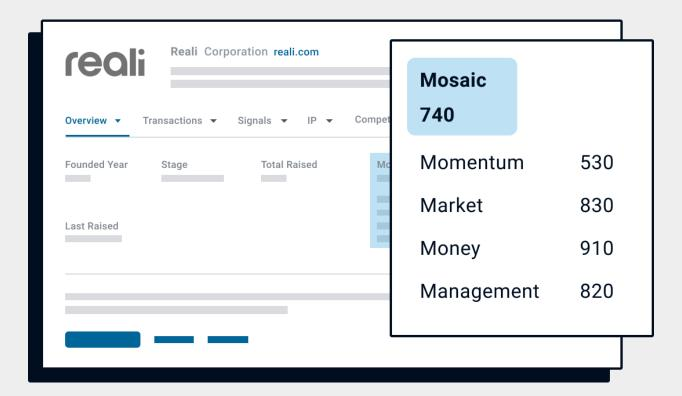
### **CBINSIGHTS**

CB Insights helps the world's leading companies make smarter technology decisions with data, not opinion.

Our Technology Insights Platform provides companies with comprehensive data, expert insights and work management tools that enable them to discover, understand and make technology decisions.

# **Mosaic Scores**

Identify, shortlist and benchmark companies across the entire market using Mosaic. We aggregate all the information you need about any startup and distill it into a single score.



# ADP + ECBINSIGHTS

CB Insights helps us compress our time-to-decision when gathering and analyzing data and getting an external view on what's happening in the market so we can quickly take action.

Meraj Mohammad Vice President, Ventures Group, ADP



# Dig Deeper.

**CB Insights clients** can find and track companies using our analyst-curated Expert Collections.

#### **Fintech**

**Payments** 

InsurTech

**Digital Health** 

Mental Health/Wellness Tech

**In-Store Retail Tech** 

**E-Commerce** 

**Supply Chain & Logistics Tech** 

	ess Tech	Expert Collection Expert Collection Expert Stage 2022		(	
Comp					
_				i≣ Table	
Latest Fu	unding Round 👻 Country	•			
	Companies	▼ Expert Tag ▼	Description	Total Funding 🗸 🔻	All Investors
	F Fitn				
	G Genergy				
	F Fitnesta				
	W workout.ly				
	S Spike				
	L Leisurge				
	P Physioty				
	A Athletech				

# The TL;DR Live: State of Venture

January 27th, 2pm ET





# STATE OF VENTURE

Global Trends	20	Denver	160	Israel	231
Investment Trends	21	DC	164	_	
Unicorns & Valuations	57	Chicago	168	Europe	235
Exit Trends	68	Dallas	172	United Kingdom	244
Investors	79	Austin	176	Germany	248
		Miami	180	France	252
Sector Spotlights	91	Atlanta	184	LatAm	256
Fintech	92	Philadelphia	188	Mexico	265
Retail Tech	105	Raleigh	192	Brazil	269
Digital Health	118			DIAZII	209
	101	Canada	196		
	131	Toronto	205		
Silicon Valley	140	Vancouver	209		
New York	144				
Los Angeles	148	Asia	213		
Boston	152	China	223		
Seattle	156	India	227		

#### STATE OF VENTURE What you need to know about venture in 2021

### 959

#### Total unicorns. Up 69% YoY.

The global unicorn count hit 959 in 2021 – up 69% from 2020 – with the year seeing a staggering 517 unicorn births. The increase was driven primarily by rapidly rising valuations at late-stage deals.

Today, there are 44 startups with decacorn (\$10B+) valuations.

### \$621B

#### Global financing. Record year.

Global venture funding reached a record \$621B in 2021, more than double the 2020 mark of \$294B. Q4'21 closed the year with an all-time high of \$176B in funding – the 6<sup>th</sup> straight quarter of growth. All regions saw record funding, signaling the globalization of innovation capital. The US was by far the leading region for total dollars, followed by Asia, Europe, and LatAm.

## 1,556

#### Global megarounds in 2021.

The number of \$100M+ mega-rounds crossed the 1,000 barrier for the first time in 2021, shattering last year's record of 630. Mega-rounds only made up ~5% of global deals but accounted for 59% of total funding dollars. This comes as fierce competition among VCs, PE firms, and other investors is driving up round amounts.

## \$311B

## Raised in the US — half the global total.

Annual US venture funding doubled to hit a record high of \$311B in 2021, accounting for half the global total.

The US also saw a record high for yearly deals at 12,281. Early-stage deals were a key driver, accounting for 55% of total deals and signaling an even more robust US venture market in 2022.

### 36%

#### Asia deal share. #1 Region.

Asia is now the top region for global deals in 2021, with 36% deal share. Asia's 12,485 deals surpassed US deal count for the first time in 7 years of tracking. Deals to Chinabased startups accounted for over half of Asia's total. Asia also saw a record year for funding dollars at \$176B, growing 89% YoY.



#### STATE OF VENTURE What you need to know about venture in 2021

## 10,792

## Global M&A exits. 58% growth.

Global mergers and acquisitions crossed the 10,000 mark for the first time in 2021 – increasing 58% compared to 2020. Digital transformation has become a must-have for companies across all industries, leading to a rise in startup acquisitions.

M&As have gone up the last 6 straight quarters, leading to a record high 2,938 in Q4'21.

**CBINSIGHTS** 

### \$1.6B

### SPAC median exit valuation.

The median valuation for SPAC exits jumped more than 2X in 2021 to hit \$1.6B, crushing the median IPO valuation of \$547M.

The number of completed SPACs grew 247% in 2021, as SPACs have become an attractive alternative for going public at a quicker pace. That said, SPAC exits will likely slow as the SEC contemplates more regulation in 2022.

### 21%

### \$1 out of every \$5 goes to fintech.

Fintech startups raised \$132B in funding in 2021 – accounting for 21% of all venture dollars. Fintech funding is up 169% compared to 2020's \$49B. In addition, 1 in every 4 unicorns is in fintech – the most by far of any industry.

Fintechs also saw the highest proportion of earlystage deals of any industry, indicating that the sector is ripe for explosion in 2022 and beyond as startups mature.

## 328

#### Tiger-funded cos. Top investor.

Tiger Global Management took the crown as 2021's top investor, backing 328 companies. Tiger backed 107 companies in Q4'21 – the highest count of any investor in any quarter of 2021. SOSV wasn't too far behind, backing 314 companies over the course of the year, followed by Sequoia Capital China at 276.

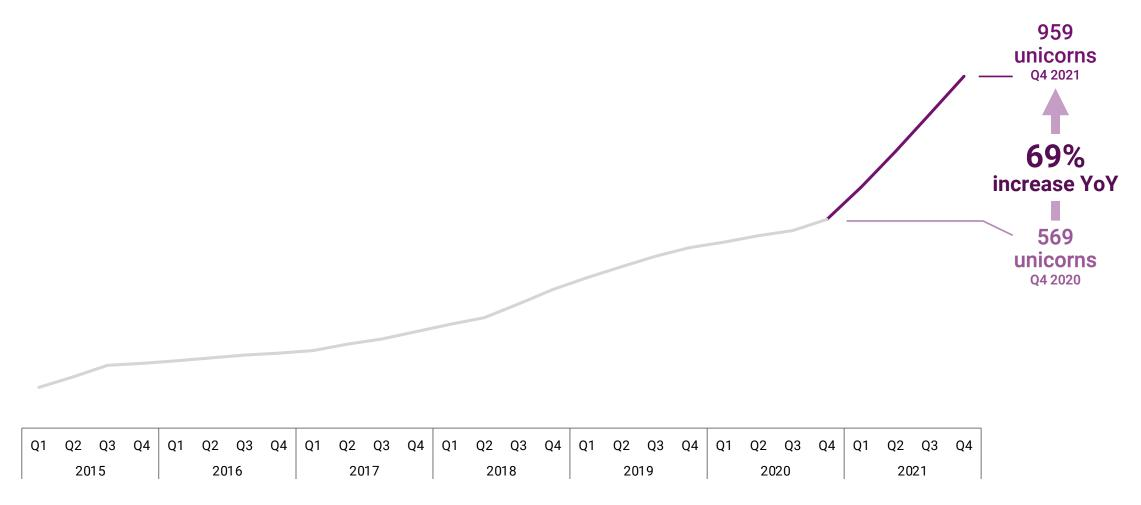
## \$105B

#### Silicon Valley funding. #1 Metro.

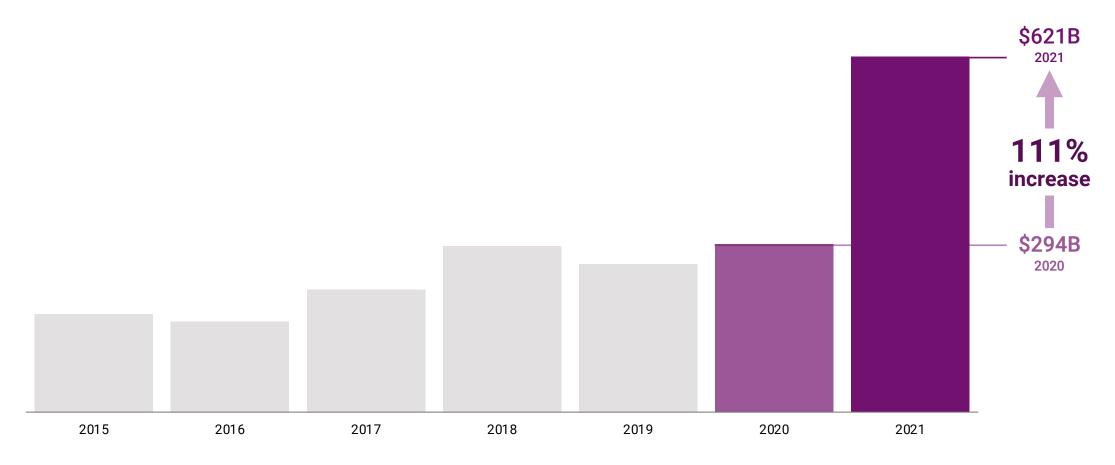
Silicon Valley, including San Francisco, is still by far the tech capital of the US. Startups here raised \$105B in funding in 2021, doubling 2020's total of \$52B.

New York took the #2 spot at \$55B in funding, growing threefold from last year's \$18B. For every \$2 invested in Silicon Valley, \$1 now goes to New York. Third place goes to Boston at \$32B, bolstered by a thriving biotech market. <sup>9</sup> **STATE OF VENTURE** | GLOBAL TRENDS | UNICORNS & VALUATIONS

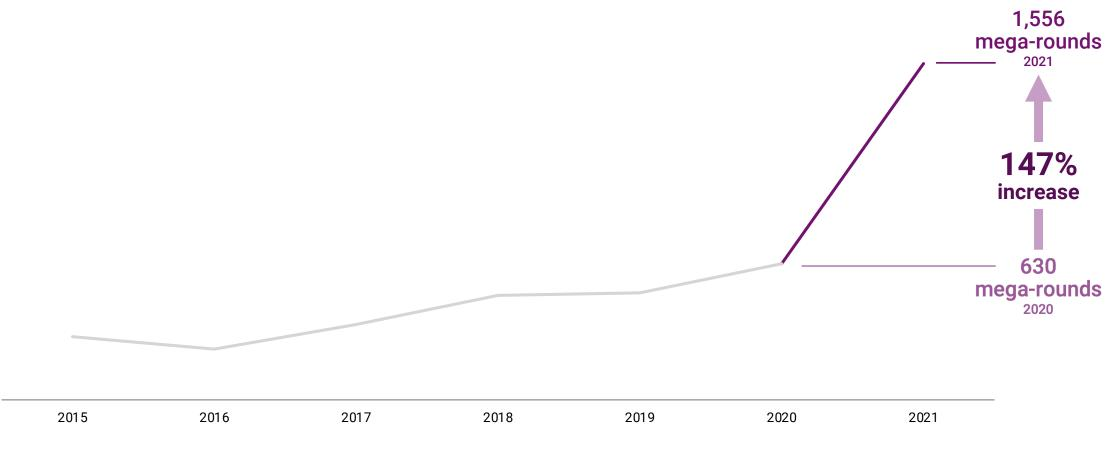
#### **Global unicorn count reaches a new high of 959**



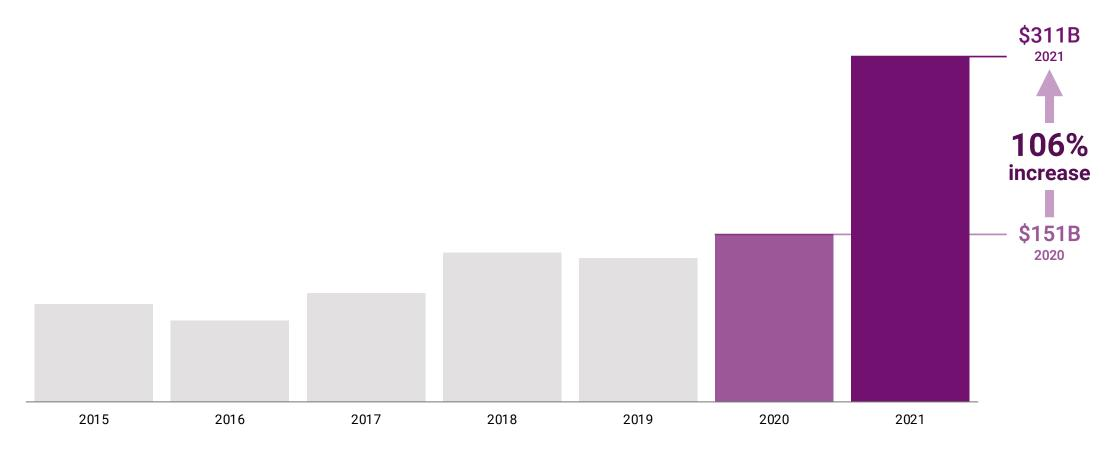
#### **STATE OF VENTURE** GLOBAL TRENDS INVESTMENT TRENDS **Global funding increases 111% YoY to reach \$621B**



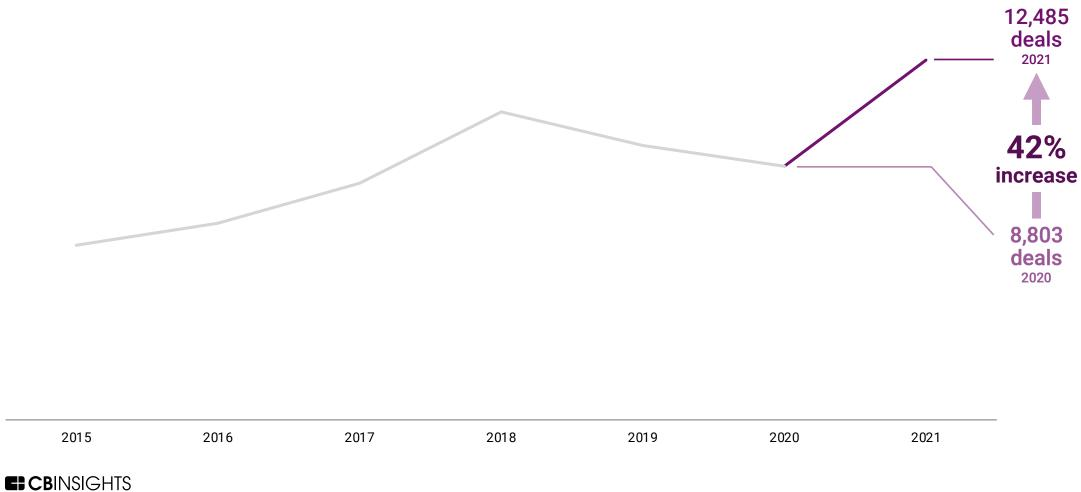
#### **STATE OF VENTURE** | GLOBAL TRENDS | INVESTMENT TRENDS **Mega-rounds worth \$100M+ surpass 1,500 deals**



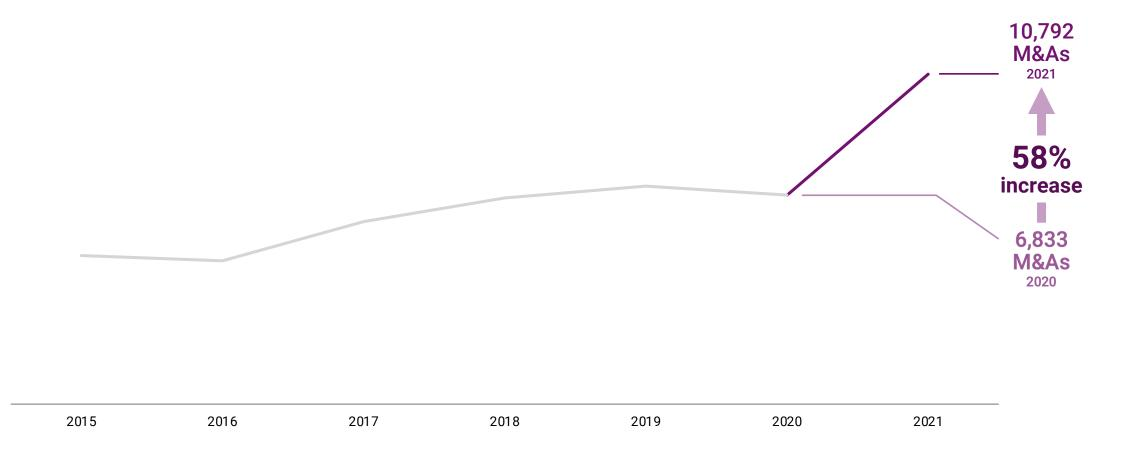
#### STATE OF VENTURE US US funding grows 106% YoY to reach \$311B



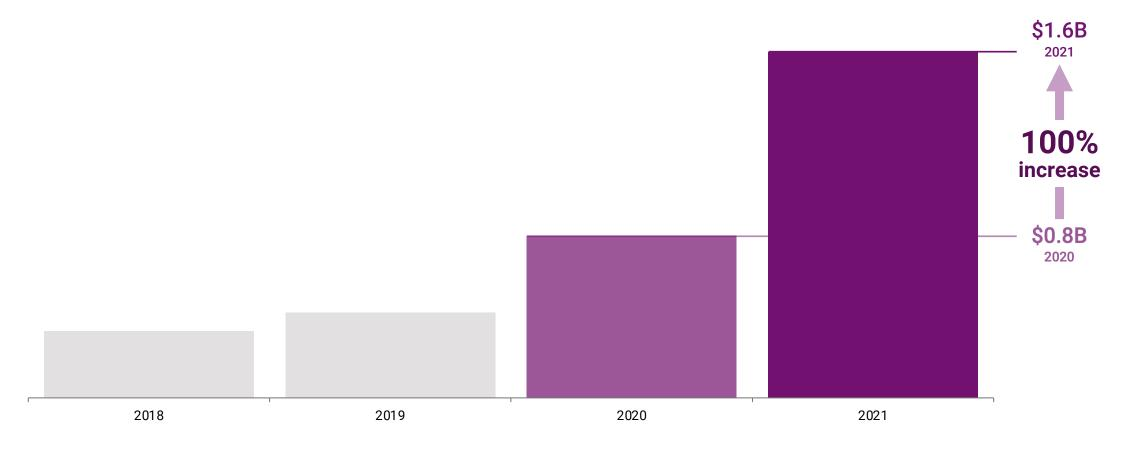
STATE OF VENTURE ASIA Asia sees 12,485 deals as the region leads with 36% global deal share



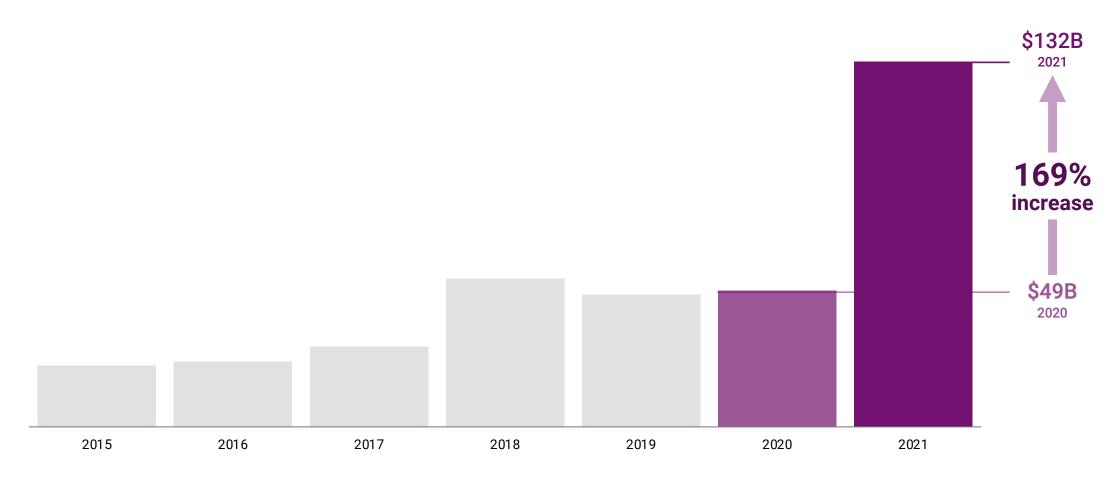
#### **STATE OF VENTURE** | GLOBAL TRENDS | EXIT TRENDS **Global M&A exits surpass 10K for the first time**



#### **STATE OF VENTURE** | GLOBAL TRENDS | EXIT TRENDS **Global median SPAC exit valuation doubles to \$1.6B**



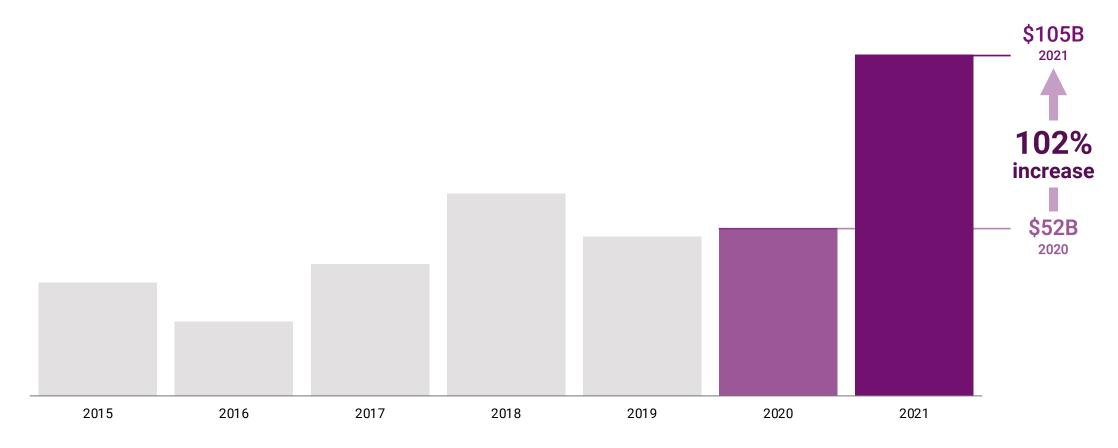
#### **STATE OF VENTURE** | SECTOR SPOTLIGHTS | FINTECH **Global fintech funding reaches \$132B – 21% of total venture funding**



#### Tiger Global is the top investor of 2021, backing 328 companies

	Investor	Company Count	Investor Group	Country
1	Tiger Global Management	328	Asset/investment management	United States
2	SOSV	314	VC	United States
3	Sequoia Capital China	276	VC	China
4	Andreessen Horowitz	240	VC	United States
5	Insight Partners	240	VC	United States
6	Tencent Holdings	217	Corp	China
7	Accel	210	VC	United States
8	SoftBank Group	195	Other	Japan
9	Global Founders Capital	188	VC	Germany
10	Hillhouse Capital Management	182	Asset/investment management	China


#### **STATE OF VENTURE** US | SILICON VALLEY **Silicon Valley funding doubles to a record \$105B**





# **Global Trends**

Q4 2021







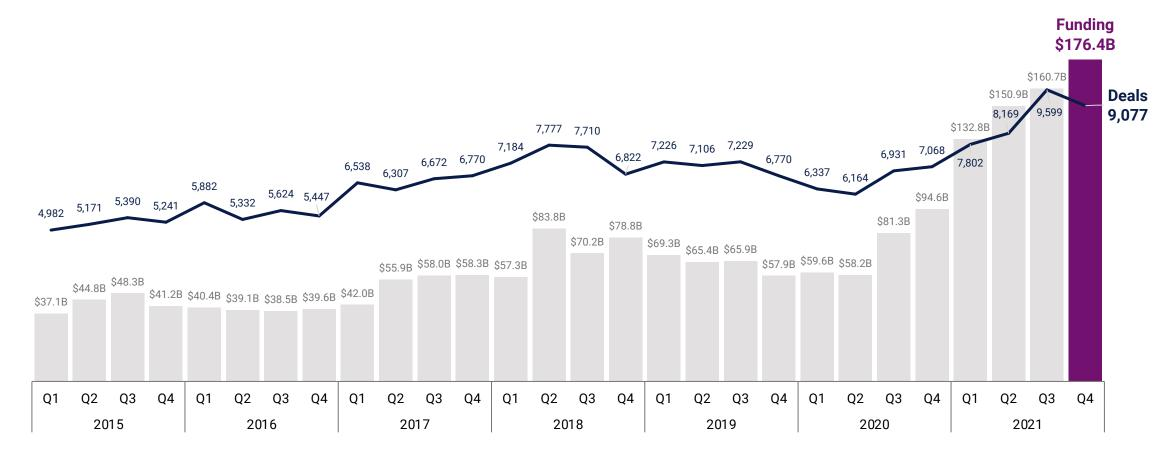
# **Investment Trends**

**GLOBAL TRENDS | Q4 2021** 

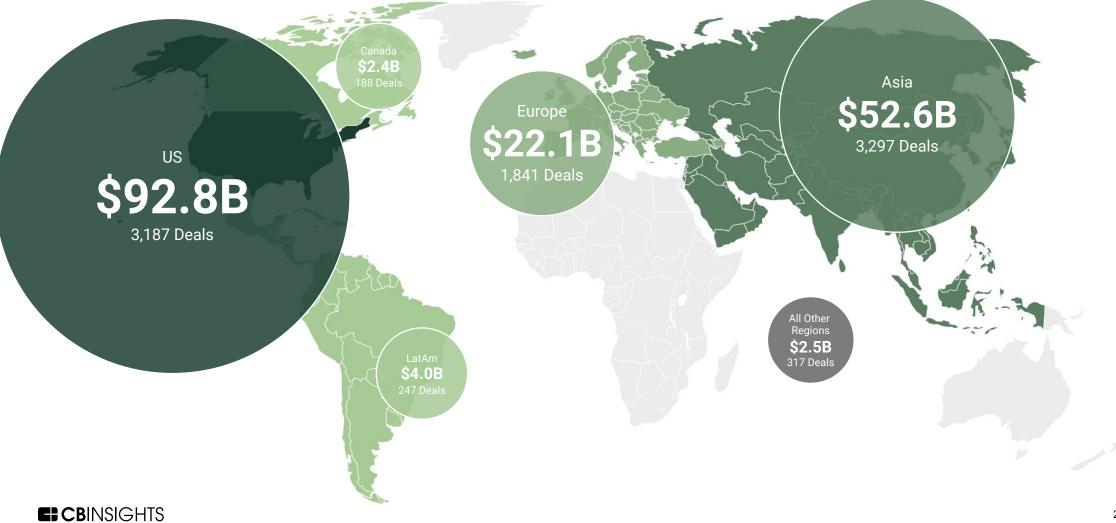
#### **STATE OF VENTURE** | GLOBAL TRENDS | INVESTMENT TRENDS **Global venture funding up 111% YoY to reach \$620.8B**



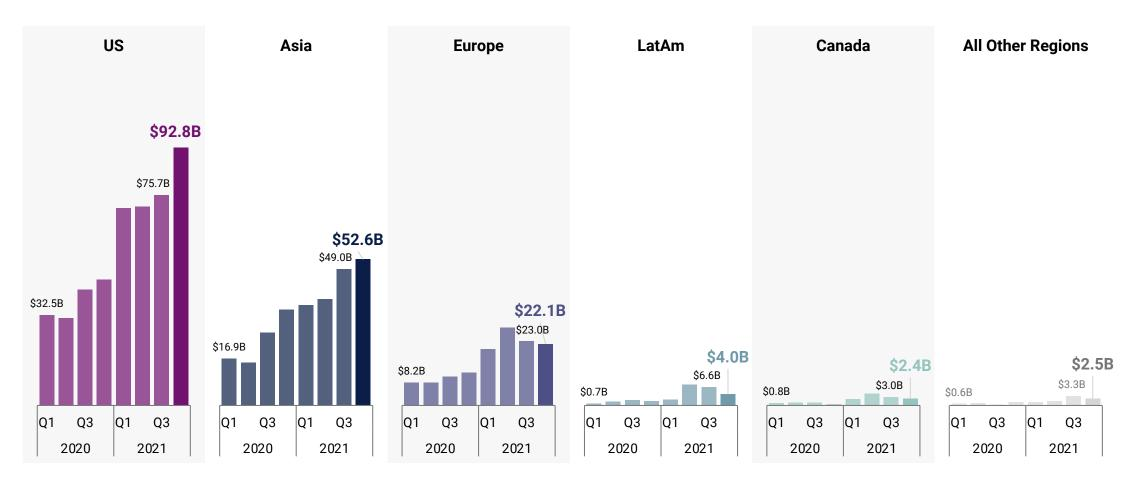
#### **STATE OF VENTURE** | GLOBAL TRENDS | INVESTMENT TRENDS Global funding hits an all-time high of \$176.4B in Q4'21



#### **STATE OF VENTURE** | GLOBAL TRENDS | INVESTMENT TRENDS **Global regional comparison Q4'21**



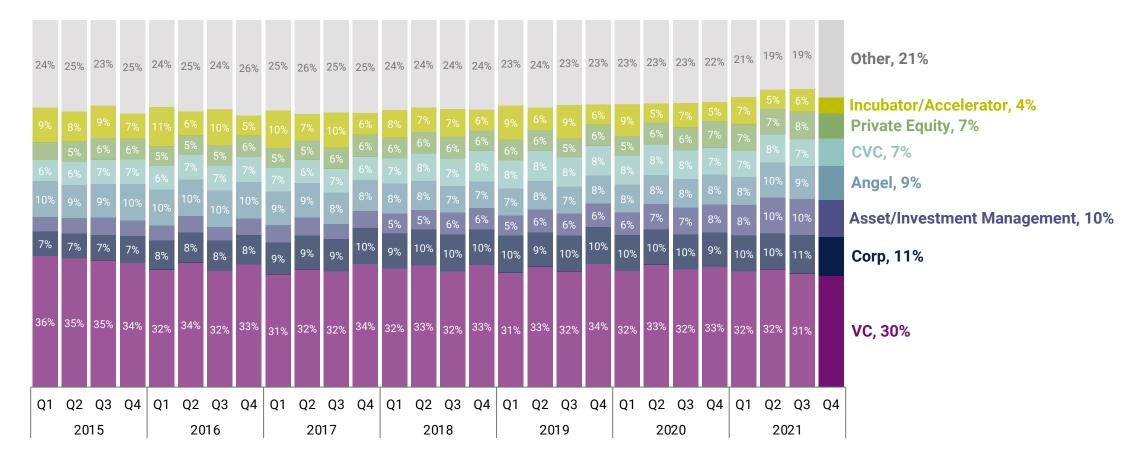
#### The US leads funding at \$92.8B in Q4'21, followed by Asia and Europe



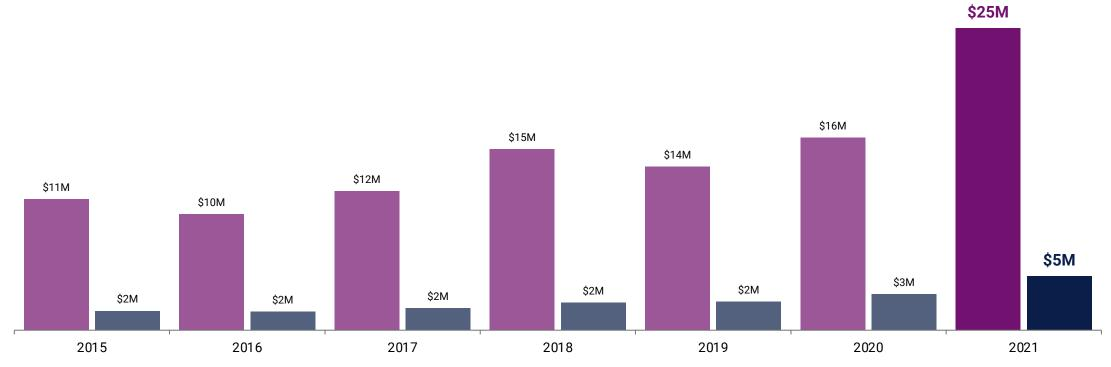
#### Asia leads in global deal share at 36% in Q4'21, followed by US and Europe

17%	15%	16%	17%	17%	20%	20%	22%	21%	22%	21%	22%	21%	19%	18%	22%	22%	22%	19%	22%			20%	3% 2% 22%	2% 3% 3%	3% 3% 3%	3% 2% 3% 17%		All Other Regions, 3% Canada, 2% LatAm, 3%
							2270	24%	2270		~~ /0	2170				22%	22%		22%	22%	23%	2070	2270	22%	23%			Europe, 20%
27%	28%	30%	31%	32%	30%	29%	31%	29%	30%	32%	33%	33%	37%	39%	35%	33%	32%	34%	36%	30%	33%	36%	35%	33%	34%	40%		Asia, 36%
50%	51%	49%	46%	45%	45%	43%	40%	41%	41%	41%	38%	38%	37%	36%	37%	38%	39%	39%	35%	40%	37%	37%	37%	38%	35%	34%		US, 35%
Q1	Q2 20	Q3 115	Q4	Q1	Q2 20	Q3 016	Q4	Q1	Q2 20	Q3 17	Q4	Q1	Q2 20	Q3 18	Q4	Q1	Q2 20	Q3 19	Q4	Q1	Q2 20	Q3 20	Q4	Q1	Q2 20	Q3 21	Q4	

#### VC continues to lead in investor deal share in Q4'21

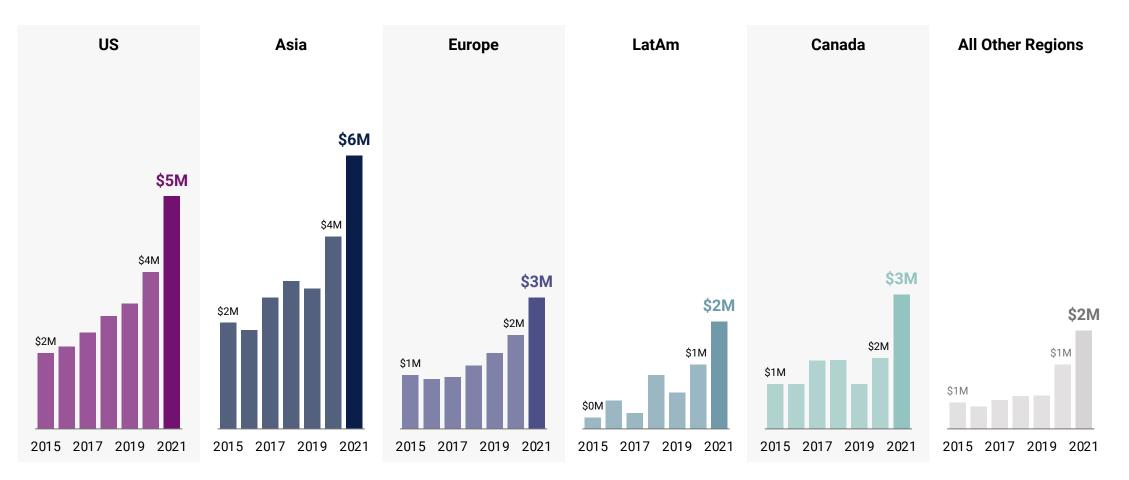


#### Average and median deal sizes reach new all-time highs

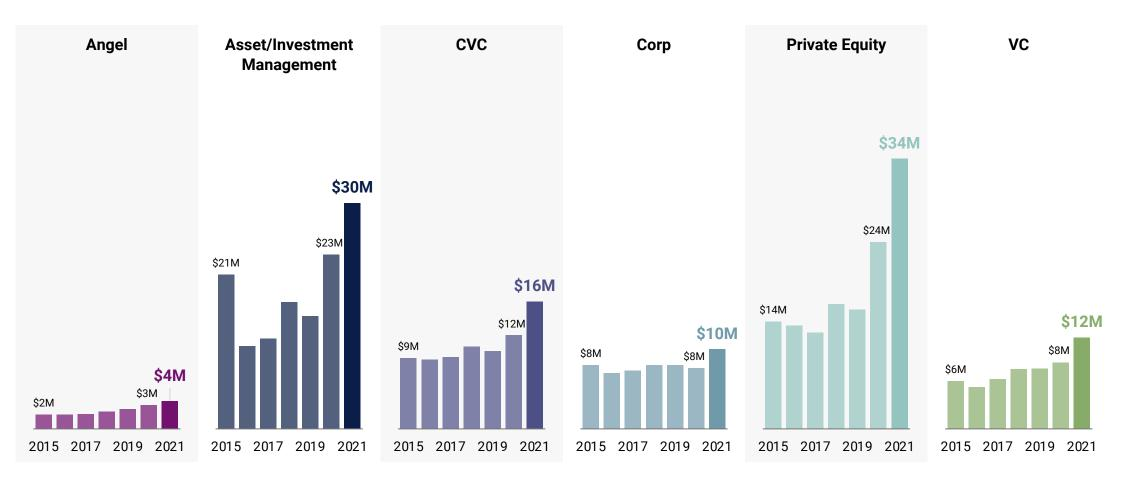


Average Size Median Size

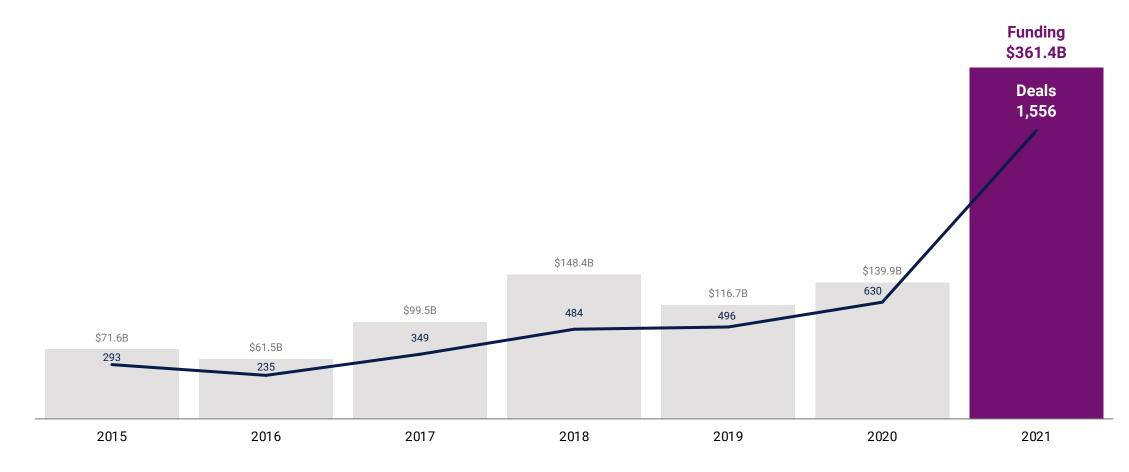
#### Median deal size is up in all regions, with Asia leading



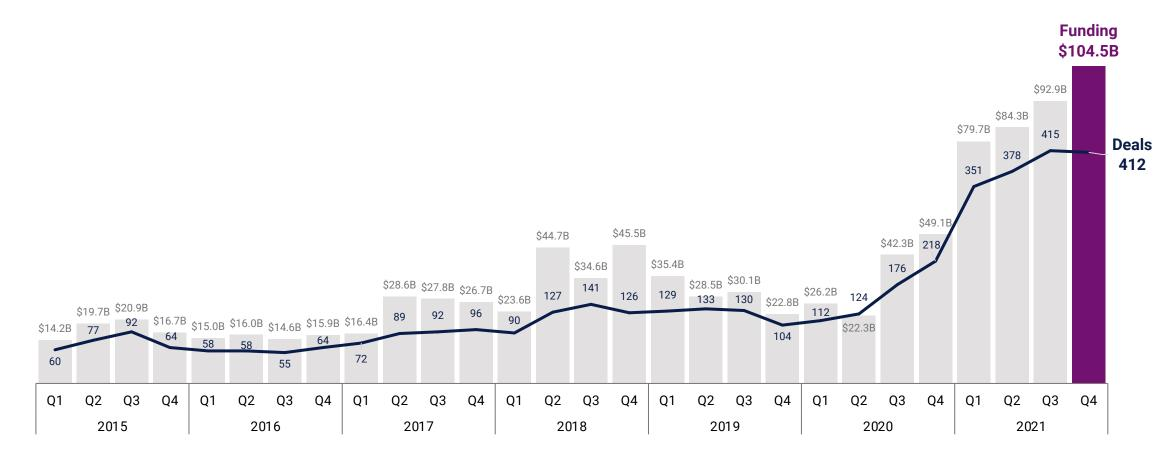
Median deal size is up for all investor categories, private equity leads



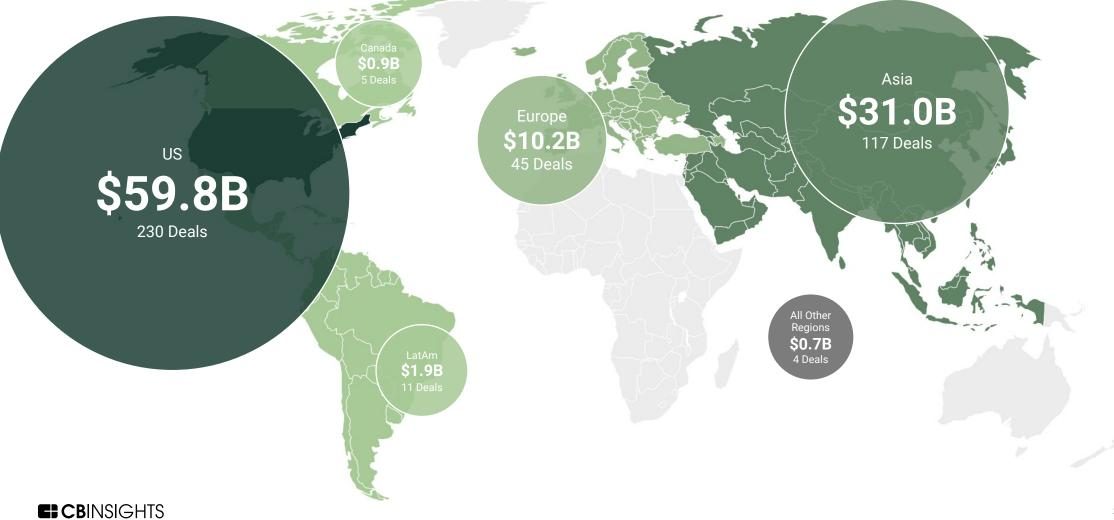
# Mega-rounds (worth \$100M+) jump, accounting for \$361.4B in funding across 1,500+ deals



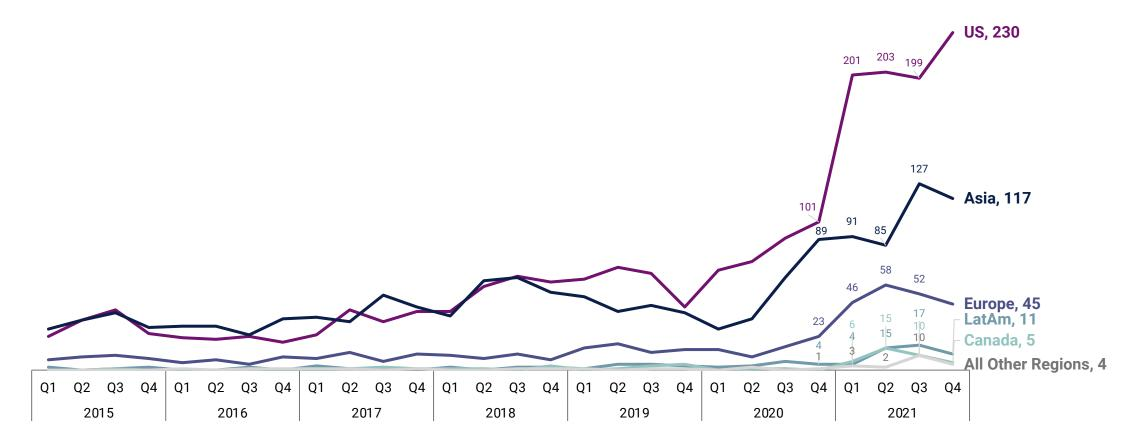
#### Q4'21 mega-rounds account for a record \$104.5B



#### state of venture | global trends | investment trends Global mega-round comparison Q4'21



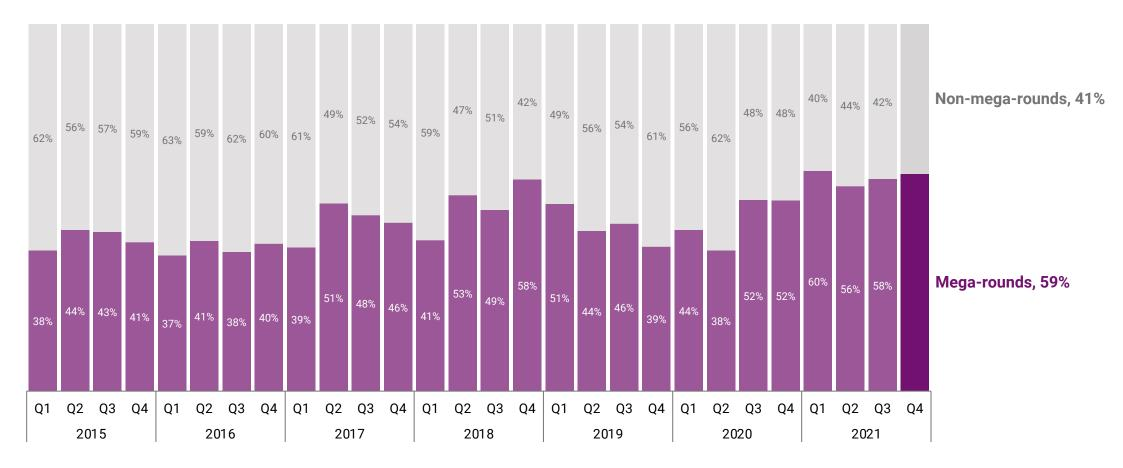
#### US leads in Q4'21 mega-rounds at 230, followed by Asia and Europe



#### Global mega-rounds make up 5% of Q4'21 total deals

99	% 99%	98%	99%	99%	99%	99%	99%	99%	99%	99%	99%	99%	98%	98%	98%	98%	98%	98%	98%	98%	98%	97%	97%	96%	95%	96%		Non-mega-rounds, 95%
Q	1 Q2	Q3	Q4	Q1	Q2	Q3	3% Q4	4% Q1		4% Q3	Q4	Mega-rounds, 5%																
	20	015			20	016			20	)17			20	)18			20	19			20	20			2021			

#### Mega-rounds account for 59% of total Q4'21 funding dollars



### **STATE OF VENTURE** | GLOBAL TRENDS | INVESTMENT TRENDS **Global: Top equity deals in Q4'21**

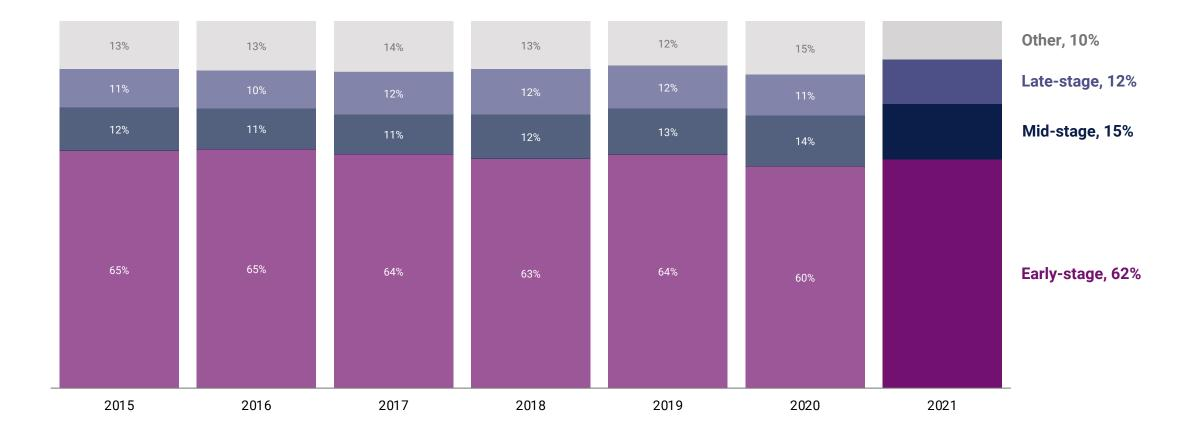
	Company	Round Amount		Round Valuation	Select Investors	Country	Sector	<b>Industry</b> Subindustry	% of Total Funding
1	Authentic Brands Group	\$3.5B	Private equity 2021-11-22	\$12.7B	CVC Capital Partners, HPS Investment Partners	United States	Business Products & Services	<b>Advertising, Marketing &amp; PR</b> N/A	2.0%
2	J&T Express	\$2.5B	Private equity 2021-11-25	\$20.0B	Boyu Capital, Hillhouse Capital Management, Sequoia Capital China, SIG Asia Investments, Tencent Holdings	Indonesia	Automotive & Transportation	<b>Transportation</b> <b>Services</b> Freight Forwarding & Courier Services	1.4%
3	Commonwealth Fusion Systems	\$1.8B	<b>Series B</b> 2021-12-01	N/A	Tiger Global Management, Breakthrough Energy Ventures, Eni Next, Future Ventures, Hostplus	United States	Energy & Utilities	<b>Electric</b> Nuclear	1.0%
4	DNE Group	\$1.5B	Private equity 2021-12-16	N/A	Sequoia Capital, CPE, D1 Capital Partners, Partners Group, Warburg Pincus	China	Business Products & Services	<b>Consulting &amp;</b> <b>Outsourcing</b> N/A	0.9%
5	Sierra Space	\$1.4B	<b>Series A</b> 2021-11-19	\$4.5B	Coatue Management, General Atlantic, Moore Strategic Ventures, AE Industrial Partners, BlackRock	United States	Industrials	<b>Aerospace &amp; Defense</b> N/A	0.8%

### **STATE OF VENTURE** | GLOBAL TRENDS | INVESTMENT TRENDS **Global: Top equity deals in Q4'21**

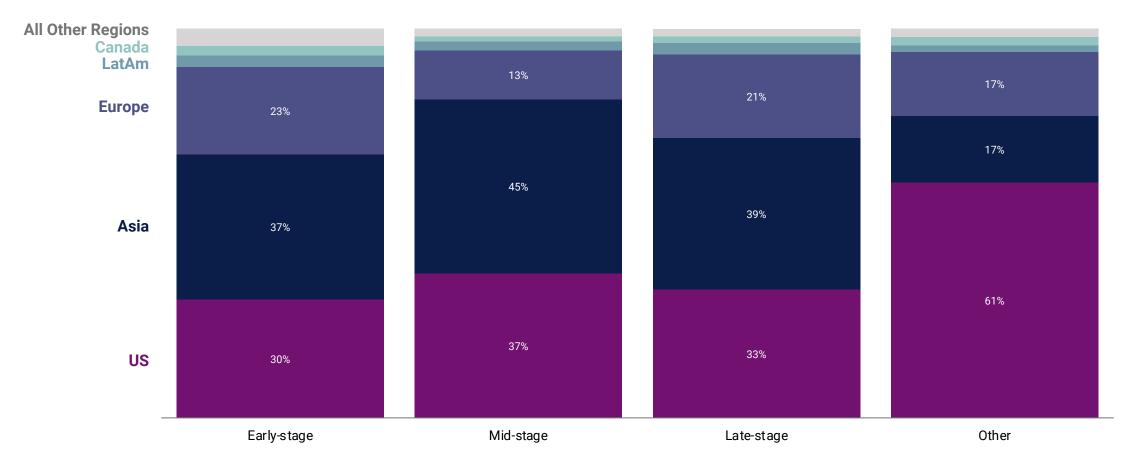
	Company	Round Amount		Round Valuation	Select Investors	Country	Sector	<b>Industry</b> Subindustry	% of Total Funding
6	GoTo	\$1.3B	Private equity 2021-11-11	N/A	Abu Dhabi Investment Authority, Avanda Investment Management, Fidelity International, Google, Permodalan Nasional Berhad	Indonesia	Internet	Internet Software & Services Accounting & Finance	0.7%
6	Lacework	\$1.3B	<b>Series E</b> 2021-11-18	\$8.3B	Altimeter Capital, D1 Capital Partners, Sutter Hill Ventures, Tiger Global Management, General Catalyst	United States	Internet	Internet Software & Services Monitoring & Security	0.7%
8	Integrity Marketing Group	\$1.2B	<b>Private equity</b> 2021-12-09	N/A	Silver Lake	United States	Finance	<b>Insurance</b> Life Insurance	0.7%
9	Devoted Health	\$1.1B	Series D 2021-10-08	\$12.6B	SoftBank Group, Uprising Capital, Andreessen Horowitz, General Catalyst, Premji Invest	United States	Healthcare	<b>Healthcare Plans</b> N/A	0.7%
10	Chipone	\$1.0B	<b>Series E</b> 2021-12-16	\$4.7B	Oceanpine Capital, GGV Capital, Beijing Singularity Power Investment Fund, China Grand Prosperity Investment, CCB Principal Capital Management	China	Electronics	<b>Electronic</b> <b>Components</b> Display Components	0.6%

#### **STATE OF VENTURE** | GLOBAL TRENDS | INVESTMENT TRENDS

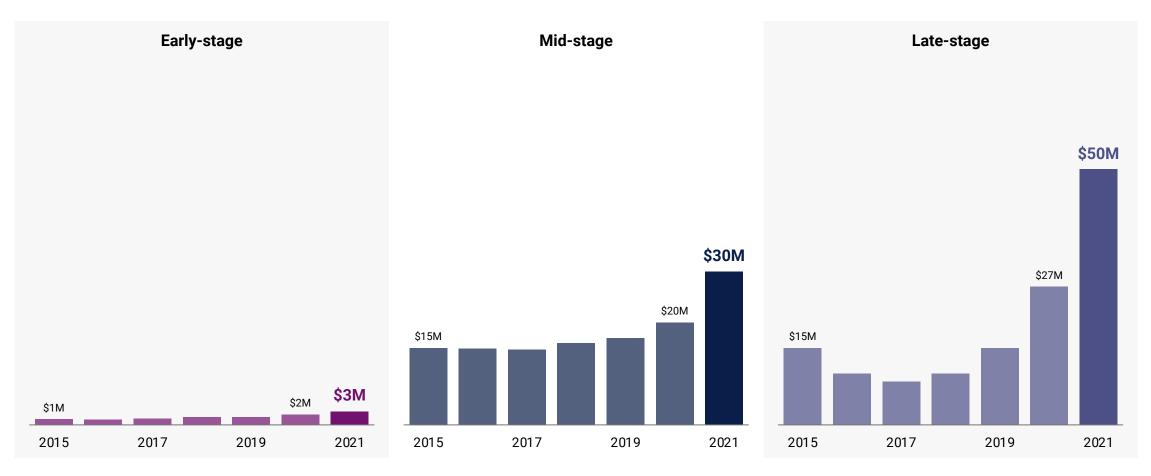
## Early-stage deals dominate at 62% deal share



#### **STATE OF VENTURE** | GLOBAL TRENDS | INVESTMENT TRENDS Asia leads deal share across stages in Q4'21

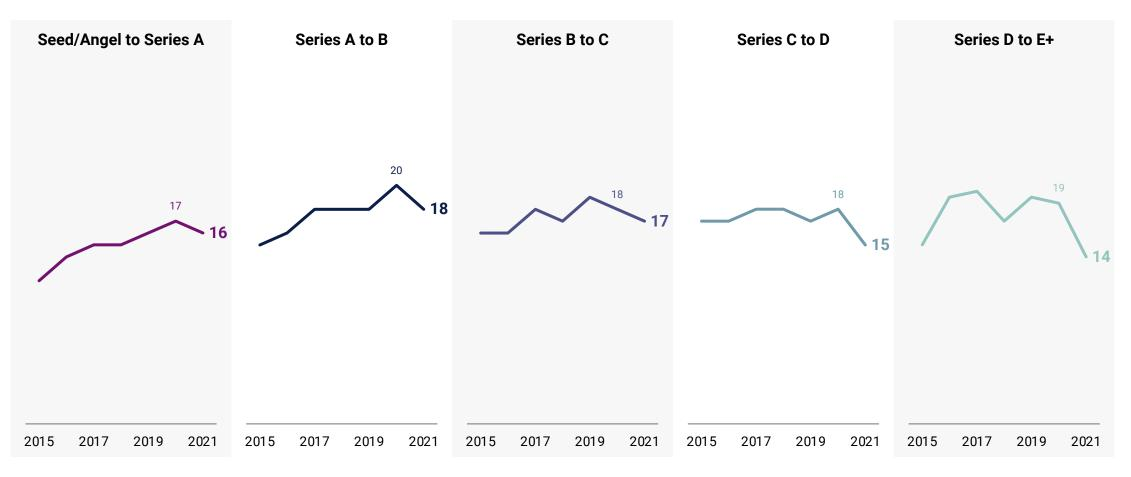


## Median deal size is up for all stages — nearly double for late-stage deals



#### **STATE OF VENTURE** | GLOBAL TRENDS | INVESTMENT TRENDS

## Median months between raises drops across stages in 2021



### **STATE OF VENTURE** | GLOBAL TRENDS | INVESTMENT TRENDS **Global: Top seed/angel deals in Q4'21**

	Company	Round Amount	<b>Round</b> Date	Select Investors	Country	Sector	<b>Industry</b> Subindustry
1	1E Therapeutics	\$120M	<b>Seed</b> 2021-12-08	Marius Nacht	Israel	Healthcare	<b>Drug Development</b> N/A
2	The Bank of London	\$90M	<b>Seed VC</b> 2021-11-30	ForgeLight, 14W, Mangrove Capital Partners	United Kingdom	Finance	N/A N/A
3	Clounix	\$63M	Seed VC 2021-10-20	China Internet Investment Fund, Qiming Venture Partners, GoldSand Capital, Lingang Technology Investment, Ondine Capital	China	Electronics	<b>Chips &amp; Semiconductors</b> Semiconductors: Memory, Networking & Sensor Chips
4	Multichain	\$60M	Seed VC 2021-12-21	Binance Labs, Circle Ventures, DeFiance Capital, HashKey Capital, Hypersphere Ventures	Singapore	Internet	Internet Software & Services Asset & Financial Management & Trading
4	Aculys Pharma	\$60M	<b>Seed</b> 2021-11-01	SoftBank Group	Japan	Healthcare	<b>Biotechnology</b> N/A

#### state of venture | global trends | investment trends Global: Top seed/angel deals in Q4'21

	Company	Round Amount	<b>Round</b> Date	Select Investors	Country	Sector	<b>Industry</b> Subindustry
6	Gravitiq Holdings	\$55M	Seed VC 2021-11-18	CoVenture, Crossbeam Venture Partners	United States	Internet	<b>Stealth Mode</b> N/A
7	Bleed eSports	\$51M	Seed VC 2021-12-22	N/A	Singapore	Internet	Internet Software & Services Sports
8	CECE	\$50M	<b>Seed</b> 2021-11-02	Global Internet of People	China	Electronics	<b>Electrical Product</b> <b>Distribution</b> Power Generation & Storage
8	Harbinger Health	\$50M	Seed VC 2021-12-10	Flagship Pioneering	United States	Healthcare	Medical Devices & Equipment Imaging & Diagnostic Equipment
8	Parallel	\$50M	Seed VC 2021-10-21	Paradigm	Canada	Internet	Internet Software & Services Gaming
8	Velavigo	\$50M	Seed VC 2021-11-15	HighLight Capital, Med-Fine Capital, Panacea Venture, Trinity Innovation Fund, Vertex Ventures China	China	Healthcare	<b>Drug Development</b> N/A

### **STATE OF VENTURE** | GLOBAL TRENDS | INVESTMENT TRENDS **Global: Top Series A deals in Q4'21**

	Company	Round Amount		Select Investors	Country	Sector	<b>Industry</b> Subindustry
1	Sierra Space	\$1.4B	<b>Series A</b> 2021-11-19	Coatue Management, General Atlantic, Moore Strategic Ventures, AE Industrial Partners, BlackRock	United States	Industrials	<b>Aerospace &amp; Defense</b> N/A
2	MoonPay	\$555M	<b>Series A</b> 2021-11-22	Coatue Management, Tiger Global Management, New Enterprise Associates, Blossom Capital, Paradigm	United States	Internet	Internet Software & Services Asset & Financial Management & Trading
3	NIUTRON	\$500M	<b>Series A</b> 2021-12-15	Coatue Management, IDG Capital	China	Automotive & Transportation	<b>Automobile Manufacturing</b> N/A
3	Neumora Therapeutics	\$500M	<b>Series A</b> 2021-10-07	ARCH Venture Partners, Amgen	United States	Healthcare	<b>Drug Development</b> N/A
5	Gemini	\$400M	<b>Series A</b> 2021-11-19	Morgan Creek Digital, 10T Fund, Jane Street Group, K5 Global Technology, Marcy Venture Partners	United States	Internet	Internet Software & Services Asset & Financial Management & Trading

### **STATE OF VENTURE** | GLOBAL TRENDS | INVESTMENT TRENDS **Global: Top Series A deals in Q4'21**

	Company	Round Amount		Select Investors	Country	Sector	<b>Industry</b> Subindustry
6	Benitago	\$325M	<b>Series A</b> 2021-11-23	CoVenture, HSBC UK	United States	Internet	<b>E-commerce</b> E-commerce Enablement
7	Moore Threads	\$313M	<b>Series A</b> 2021-11-25	5Y Capital, BOC International, Shanghai Guosheng Capital, CCB International, Qianhai Fund of Funds	China	Electronics	<b>Chips &amp; Semiconductors</b> Semiconductors: Graphics, Video Chips & Boards
8	Robotic Research	\$228M	<b>Series A</b> 2021-10-27	Enlightenment Capital, SoftBank Group, Crescent Cove Capital Management, Henry Crown and Company, Luminar Technologies	United States	Industrial	Machinery & Equipment Robotics
9	Odyssey Therapeutics	\$218M	<b>Series A</b> 2021-12-07	OrbiMed Advisors, SR One, Colt Ventures, Creacion Ventures, Foresite Capital	United States	Healthcare	<b>Biotechnology</b> N/A
10	Avistone Pharmaceuticals	\$200M	<b>Series A</b> 2021-12-08	Vivo Capital, Bain Capital, Primavera Capital Group	China	Healthcare	<b>Biotechnology</b> N/A
10	ConsenSys	\$200M	<b>Series A</b> 2021-11-17	Animoca Brands, Coinbase Ventures, DeFiance Capital, Dragonfly Capital Partners, Electric Capital	United States	Software (non-internet/mobile)	Asset & Financial Management & Trading Software N/A

### **STATE OF VENTURE** | GLOBAL TRENDS | INVESTMENT TRENDS **Global: Top Series B deals in Q4'21**

	Company	Round Amount		Select Investors	Country	Sector	<b>Industry</b> Subindustry
1	Commonwealth Fusion Systems	\$1.8B	Series B 2021-12-01	Tiger Global Management, Breakthrough Energy Ventures, Eni Next, Future Ventures, Hostplus	United States	Energy & Utilities	<b>Electric</b> Nuclear
2	Flink	ink \$750M Series B Bond, DoorDash, Mubadala Capital, Prosus Germany 2021-12-01 Ventures, REWE Group		Mobile & Telecommunications	Mobile Commerce Food & Grocery		
3	Forte Labs	\$725M	Series B 2021-11-12	Kora Management, Sea Capital, Andreessen Horowitz, Animoca Brands, Big Bets	United States	Internet	Internet Software & Services Gaming
4	FTX	\$421M	<b>Series B</b> 2021-10-21	Institutional Venture Partners, Lightspeed Venture Partners, Sequoia Capital, Ribbit Capital, Temasek	Bahamas	Internet	Internet Software & Services Asset & Financial Management & Trading
5	Celsius Network	\$400M	<b>Series B</b> 2021-10-12	Caisse de depot et placement du Quebec, WestCap Group	United States	Mobile & Telecommunications	Mobile Software & Services Asset & Financial Management & Trading

### **STATE OF VENTURE** | GLOBAL TRENDS | INVESTMENT TRENDS **Global: Top Series B deals in Q4'21**

	Company	Round Amount		Select Investors	Country	Sector	<b>Industry</b> Subindustry
6	Generate Biomedicines	\$370M	<b>Series B</b> 2021-11-18	ARCH Venture Partners, Abu Dhabi Investment Authority, Alaska Permanent Fund, Altitude Life Science Ventures, Flagship Pioneering	United States	Healthcare	<b>Biotechnology</b> N/A
7	Celsius Network	\$350M	<b>Series B</b> 2021-12-14	N/A	United States	Mobile & Telecommunications	Mobile Software & Services Asset & Financial Management & Trading
8	Future Meat Technologies	\$347M	<b>Series B</b> 2021-12-17	ADM Ventures, S2G Ventures, ADM Capital, Bits x Bites, Emerald Technology Ventures	Israel	Food & Beverages	Meat, Fish, Seafood & Alternative Proteins N/A
9	Cardurion Pharmaceuticals	\$300M	<b>Series B</b> 2021-10-28	Bain Capital, Polaris Partners, Takeda Pharmaceutical	United States	Healthcare	<b>Biotechnology</b> N/A
9	LTK	\$300M	<b>Series B</b> 2021-11-22	SoftBank Group	United States	Mobile & Telecommunications	Mobile Software & Services Advertising, Sales & Marketing

### **STATE OF VENTURE** | GLOBAL TRENDS | INVESTMENT TRENDS **Global: Top Series C deals in Q4'21**

	Company	Round Amount	<b>Round</b> Date	Select Investors	Country	Sector	<b>Industry</b> Subindustry
1	Gorillas	\$1.0B	Series C 2021-10-18	Delivery Hero, DST Global, Atlantic Food Labs, Coatue Management, Dragoneer Investment Group	Germany	Mobile & Telecommunications	Mobile Commerce Food & Grocery
2	Dreame Technology	\$563M	Series C 2021-10-20	CPE, Huasheng Capital, IDG Capital, Shunwei Capital Partners, Xiaomi	China	Consumer Products & Services	<b>Appliances</b> N/A
3	Heyday	\$555M	Series C 2021-11-16	Premji Invest, The Raine Group, General Catalyst, Khosla Ventures, Victory Park Capital	United States	Internet	<b>E-commerce</b> E-commerce Enablement
4	Momenta	\$500M	Series C 2021-11-04	Temasek, The Bosch Group, Yunfeng Capital, General Motors, SAIC Motor	China	Software (non-internet/mobile)	Scientific, Engineering Software N/A
5	ClickUp	\$400M	Series C 2021-10-27	Andreessen Horowitz, Tiger Global Management, Lightspeed Venture Partners, Meritech Capital Partners	United States	Internet	Internet Software & Services Collaboration & Project Management
5	Vuori	\$400M	<b>Series C</b> 2021-10-13	SoftBank Group	United States	Internet	<b>E-commerce</b> Apparel & Accessories
7	ESWIN	\$392M	Series C 2021-12-01	China Internet Investment Fund, GoldStone Investment, IDG Capital, Legend Capital, InnoVision Capital	China	Electronics	Chips & Semiconductors Semiconductors: Integrated Circuits

### **STATE OF VENTURE** | GLOBAL TRENDS | INVESTMENT TRENDS **Global: Top Series C deals in Q4'21**

	Company	Round Amount	<b>Round</b> Date	Select Investors	Country	Sector	<b>Industry</b> Subindustry
8	Course Hero	\$380M	Series C 2021-12-14	Wellington Management, Sequoia Capital, GSV Ventures, NewView Capital, SuRo Capital	United States	Internet	Internet Software & Services Education & Training
9	Orca Security	\$340M	Series C 2021-10-05	Temasek, GGV Capital, Redpoint Ventures, CapitalG, ICONIQ Capital	United States	Internet	Internet Software & Services Monitoring & Security
10	Abogen	\$300M	Series C 2021-11-29	5Y Capital, SoftBank Group, Chimera Investments, IMO Ventures, Jinyi Investment	China	Healthcare	<b>Drug Development</b> N/A
10	Cerebral	\$300M	<b>Series C</b> 2021-12-08	SoftBank Group, Access Industries, Artis Ventures, WestCap Group, Prysm Capital	United States	Healthcare	Medical Facilities & Services Medical Practice Management & Services
10	SJ Semiconductor	\$300M	<b>Series C</b> 2021-10-08	CCB Principal Capital Management, CCB Trust, China Everbright Limited, China International Capital Corporation, Country Garden Venture Capital	China	Electronics	<b>Electronic Manufacturing Services</b> N/A
10	Sigma Computing	\$300M	<b>Series C</b> 2021-12-16	D1 Capital Partners, XN Exponent Holdings, Sutter Hill Ventures, Altimeter Capital, Snowflake Ventures	United States	Internet	Internet Software & Services Application & Data Integration

### **STATE OF VENTURE** | GLOBAL TRENDS | INVESTMENT TRENDS **Global: Top Series D deals in Q4'21**

	Company	Round Amount		Round Valuation	Select Investors	Country	Sector	<b>Industry</b> Subindustry
1	Devoted Health	\$1.1B	<b>Series D</b> 2021-10-08	\$12.6B	SoftBank Group, Uprising Capital, Andreessen Horowitz, General Catalyst, Premji Invest	United States	Healthcare	<b>Healthcare Plans</b> N/A
2	Thrasio	\$1.0B	<b>Series D</b> 2021-10-25	\$10.0B	Advent International, Silver Lake, Oaktree Capital Management, PEAK6 Investments, RiverPark Ventures	United States	Business Products & Services	Consulting & Outsourcing Management & Strategy Consulting
3	Hozon Auto	\$626M	<b>Series D</b> 2021-10-28	N/A	Qihoo 360 Technology, CCB International, GF Venture Capital, CITIC Securities Investment, Shenwan Hongyuan Securities	China	Automotive & Transportation	<b>Automobile Manufacturing</b> N/A
4	Nuro	\$600M	<b>Series D</b> 2021-11-02	\$8.6B	Tiger Global Management, Baillie Gifford & Co., Fidelity Investments, Gaorong Capital, SoftBank Group	United States	Industrials	Machinery & Equipment Robotics
5	Deel	\$425M	<b>Series D</b> 2021-10-18	\$5.5B	Coatue Management, Andreessen Horowitz, Spark Capital, Y Combinator, Altimeter Capital	United States	Internet	Internet Software & Services HR & Workforce Management

### **STATE OF VENTURE** | GLOBAL TRENDS | INVESTMENT TRENDS **Global: Top Series D deals in Q4'21**

	Company	Round Amount		Round Valuation	Select Investors	Country	Sector	<b>Industry</b> Subindustry
6	Anchorage Digital	\$350M	<b>Series D</b> 2021-12-15	\$3.0B	KKR, Andreessen Horowitz, Blockchain Capital, Elad Gil, Alameda Research	United States	Internet	Internet Software & Services Asset & Financial Management & Trading
6	Dutchie	\$350M	<b>Series D</b> 2021-10-14	\$3.8B	D1 Capital Partners, Casa Verde Capital, DFJ Growth Fund, Dragoneer Investment Group, Gron Ventures	United States	Internet	<b>E-commerce</b> Marketplace
8	SaltPay	\$345M	<b>Series D</b> 2021-11-23	N/A	N/A	United Kingdom	Computer Hardware & Services	<b>Specialty Computer</b> <b>Hardware</b> Point of Sale & Retail Computer Systems
9	Bolt	\$333M	<b>Series D</b> 2021-10-08	\$6.0B	Activant Capital, General Atlantic, Tribe Capital, Moore Strategic Ventures, Soma Capital	United States	Internet	Internet Software & Services Payments
10	Huice	\$312M	<b>Series D</b> 2021-10-28	N/A	SoftBank Group, GIC, Hillhouse Capital Management, Legend Capital, CPE	China	Internet	Internet Software & Services Retail & Inventory

#### **STATE OF VENTURE** | GLOBAL TRENDS | INVESTMENT TRENDS **Global: Top Series E+ deals in Q4'21**

	Company	RoundRoundRoundAmountDateValuation					Sector	<b>Industry</b> Subindustry
1	Lacework	\$1.3B	<b>Series E</b> 2021-11-18	\$8.3B	Altimeter Capital, D1 Capital Partners, Sutter Hill Ventures, Tiger Global Management, General Catalyst	United States	Internet	Internet Software & Services Monitoring & Security
2	Chipone	\$1.0B	<b>Series E</b> 2021-12-16	\$4.7B	Oceanpine Capital, GGV Capital, Beijing Singularity Power Investment Fund, China Grand Prosperity Investment, CCB Principal Capital Management	China	Electronics	<b>Electronic</b> <b>Components</b> Display Components
3	N26	\$900M	<b>Series E</b> 2021-10-11	\$9.2B	Coatue Management, Third Point Ventures, Dragoneer Investment Group	Germany	Mobile & Telecommunications	Mobile Software & Services Accounting & Finance
4	Dream11	\$840M	Series F 2021-11-24	\$8.0B	Alpha Wave Global, D1 Capital Partners, DST Global, RedBird Capital Partners, Tiger Global Management	India	Internet	Internet Software & Services Sports
5	Better.com	\$750M	Series F 2021-12-03	N/A	Aurora Acquisition, SoftBank Group	United States	Internet	Internet Software & Services Accounting & Finance
6	Airtable	\$735M	<b>Series F</b> 2021-12-13	\$11.7B	XN Exponent Holdings, Benchmark, Caffeinated Capital, Coatue Management, D1 Capital Partners	United States	Internet	<b>Internet Software &amp;</b> <b>Services</b> Database Management

#### **STATE OF VENTURE** | GLOBAL TRENDS | INVESTMENT TRENDS **Global: Top Series E+ deals in Q4'21**

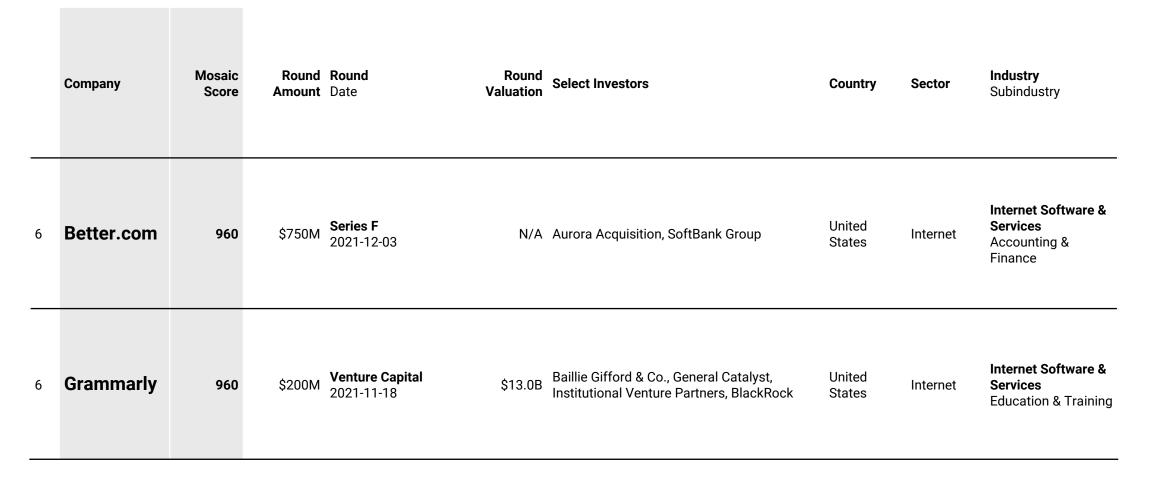
	Company	Round Amount	<b>Round</b> Date	Round Valuation	Select Investors	Country	Sector	<b>Industry</b> Subindustry
7	Medlinker	\$514M	<b>Series E</b> 2021-12-13	\$3.9B	Sino Biopharmaceutical	China	Mobile & Telecommunications	<b>Mobile Software &amp;</b> <b>Services</b> Social
8	Helion Energy	\$500M	<b>Series E</b> 2021-11-05	N/A	Sam Altman, Mithril Capital Management, Capricorn Investment Group, Dustin Moskovitz	United States	Energy & Utilities	<b>Electric</b> Nuclear
8	Impossible Foods	\$500M	Series H 2021-11-23	N/A	Mirae Asset Global Investments	United States	Food & Beverages	<b>Meat, Fish, Seafood &amp;</b> <b>Alternative Proteins</b> N/A
8	Jobandtalent	\$500M	<b>Series E</b> 2021-12-01	\$2.4B	Kinnevik, Atomico, DN Capital, InfraVia Capital, Kibo Ventures	Spain	Internet	Internet Software & Services HR & Workforce Management
8	Magic Leap	Leap \$500M Series F \$2.0B N/A		N/A	United States	Software (non- internet/mobile)	Scientific, Engineering Software N/A	
8	Monzo	\$500M	<b>Series H</b> 2021-12-08	\$4.5B	Abu Dhabi Fund for Development, Accel, General Catalyst, Goodwater Capital, Coatue Management	United Kingdom	Mobile & Telecommunications	Mobile Software & Services Accounting & Finance
8	Xiaohongshu	\$500M	<b>Series E</b> 2021-11-08	\$20.0B	Temasek, Tencent Holdings, Alibaba Group, Genesis Capital, Tiantu Capital	China	Mobile & Telecommunications	<b>Mobile Software &amp;</b> <b>Services</b> Social

## Global: Top companies that raised funding by Mosaic score in Q4'21


	Company	Mosaic Score	Round Amount		Round Valuation	Select Investors	Country	Sector	<b>Industry</b> Subindustry
1	Razorpay	990	\$375M	<b>Series F</b> 2021-12-20	\$7.5B	Alkeon Capital Management, Lone Pine Capital, Technology Crossover Ventures, GIC, Sequoia Capital India	India	Internet	Internet Software & Services Payments
2	Gemini	980	\$400M	<b>Series A</b> 2021-11-19	\$7.1B	Morgan Creek Digital, 10T Fund, Jane Street Group, K5 Global Technology, Marcy Venture Partners	United States	Internet	Internet Software & Services Asset & Financial Management & Trading
3	Brex	970	\$300M	<b>Series E</b> 2021-10-22	\$12.3B	Greenoaks Capital Management	United States	Internet	Internet Software & Services Payments
3	Groww	970	\$251M	<b>Series E</b> 2021-10-24	\$3.0B	ICONIQ Growth, Propel Venture Partners, Ribbit Capital, Sequoia Capital India, Tiger Global Management	India	Internet	Internet Software & Services Asset & Financial Management & Trading
3	Tipalti	970	\$270M	<b>Series F</b> 2021-12-08	\$8.3B	G Squared, 01 Advisors, Durable Capital Partners, Zeev Ventures, Marshall Wace Asset Management	United States	Internet	Internet Software & Services Accounting & Finance

**STATE OF VENTURE** | GLOBAL TRENDS | INVESTMENT TRENDS

## Global: Top companies that raised funding by Mosaic score in Q4'21



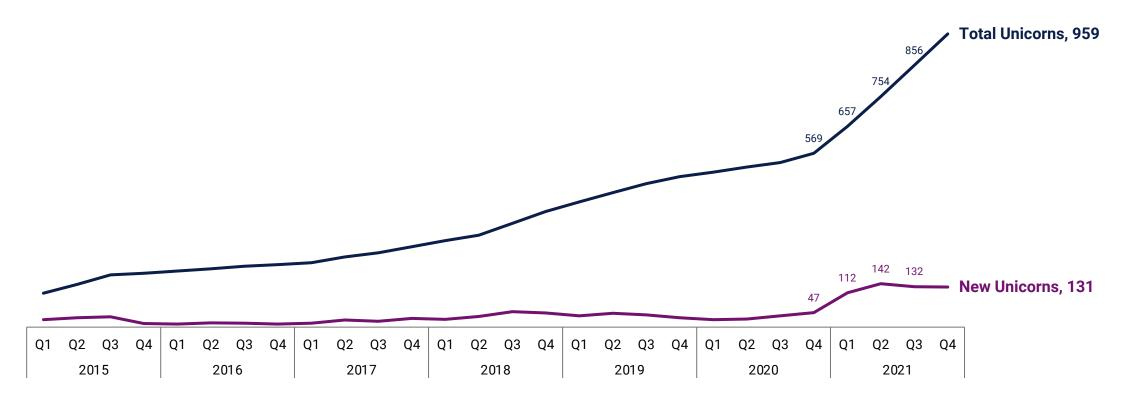




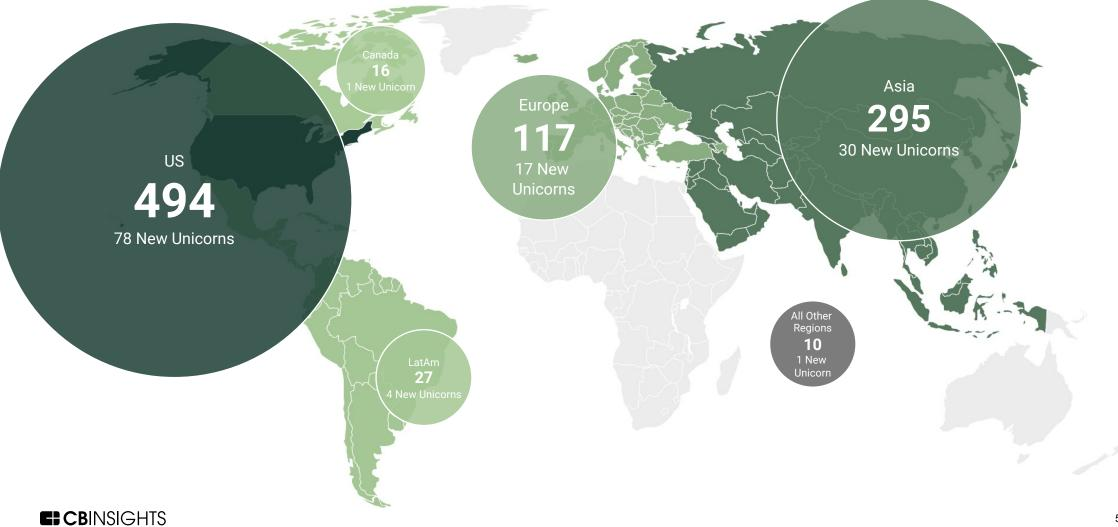
# **Unicorns & Valuations**

GLOBAL TRENDS | Q4 2021

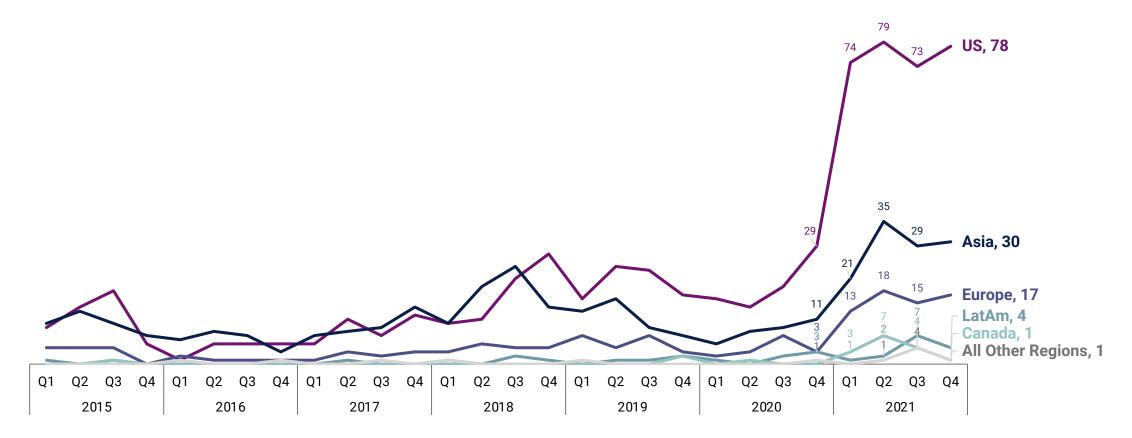
### Unicorn count reaches 959, births hit 100+ for the 4<sup>th</sup> straight quarter



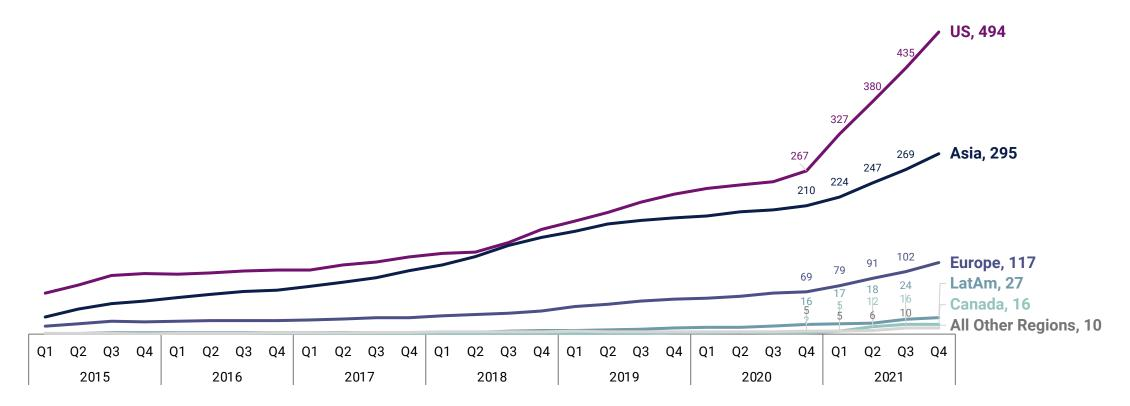
### state of venture | global trends | UNICORNS & VALUATIONS Global unicorn comparison Q4'21



#### STATE OF VENTURE | GLOBAL TRENDS | UNICORNS & VALUATIONS US leads unicorn births with 78 in Q4'21



## US leads in total unicorns in Q4'21 at 494, followed by Asia and Europe



## Average time from first funding to unicorn status stays flat at 4 years, 7 months



2015	2016	2017	2018	2019	2020	2021



## **Global: Top unicorn births by valuation in Q4'21**

	Company	Latest Valuation	Country	Sector	<b>Industry</b> Subindustry		
1	GoodLeap	\$12.0B	United States	Finance	<b>Lending</b> Consumer		
2	Digital Currency Group	\$10.0B	United States	Business Products & Services	<b>Consulting &amp; Outsourcing</b> Accounting & Finance Services		
3	Gemini	\$7.1B	United States	Internet	Internet Software & Services Asset & Financial Management & Trading		
4	Bolt	\$6.0B	United States	Internet	Internet Software & Services Payments		
5	Chipone	\$4.7B	China	Electronics	Electronic Components Display Components		

## **Global: Top unicorn births by valuation in Q4'21**

	Company	Latest Valuation	Country	Sector	Industry Subindustry
6	Vuori	\$4.0B	United States	Internet	<b>E-commerce</b> Apparel & Accessories
7	Alchemy	\$3.5B	United States	Internet	Internet Software & Services Web Development
7	Celsius Network	\$3.5B	United States	Mobile & Telecommunications	Mobile Software & Services Asset & Financial Management & Trading
9	MoonPay	\$3.4B	United States	Internet	Internet Software & Services Asset & Financial Management & Trading
9	Upstox	\$3.4B	India	Internet	Internet Software & Services Asset & Financial Management & Trading

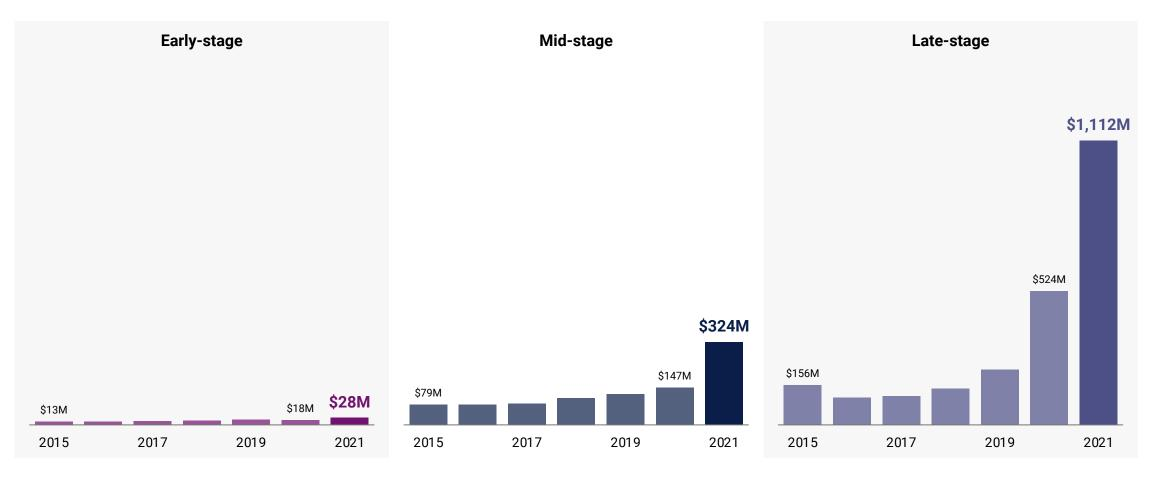
**STATE OF VENTURE** | GLOBAL TRENDS | UNICORNS & VALUATIONS **Global: Top unicorns by valuation in Q4'21** 


	Company	Latest Valuation	Country	Sector	<b>Industry</b> Subindustry
1	ByteDance	\$140.0B	China	Mobile & Telecommunications	Mobile Software & Services Social
2	SpaceX	\$100.3B	United States	Industrials	<b>Aerospace &amp; Defense</b> N/A
3	Stripe	\$95.0B	United States	Internet	Internet Software & Services Payments
4	Klarna	\$45.6B	Sweden	Internet	Internet Software & Services Payments
5	Epic Games	\$42.0B	United States	Software (non-internet/mobile)	<b>Gaming</b> N/A


state of venture | global trends | UNICORNS & VALUATIONS Global: Top unicorns by valuation in Q4'21

	Company	Latest Valuation	Country	Sector	Industry Subindustry
6	Canva	\$40.0B	Australia	Internet	Internet Software & Services Multimedia & Graphics
7	Instacart	\$39.0B	United States	Mobile & Telecommunications	Mobile Commerce Food & Grocery
8	Databricks	\$38.0B	United States	Internet	Internet Software & Services Data & Document Management
9	Revolut	\$33.0B	United Kingdom	Mobile & Telecommunications	Mobile Software & Services Payments
10	Chime	\$25.0B	United States	Mobile & Telecommunications	Mobile Software & Services Accounting & Finance
10	FTX	\$25.0B	Bahamas	Internet	Internet Software & Services Asset & Financial Management & Trading

## Median valuations up across all deal stages, late-stage reaches \$1B+





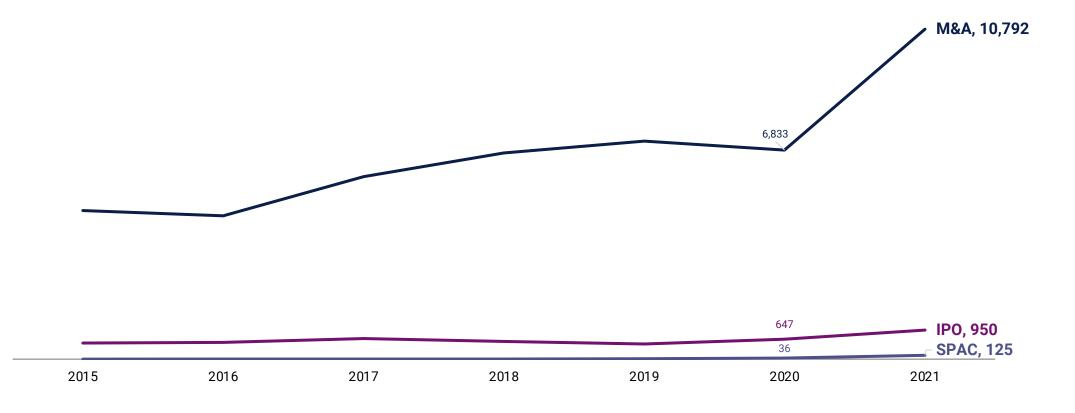


# **Exit Trends**

GLOBAL TRENDS | Q4 2021

STATE OF VENTURE | GLOBAL TRENDS | EXIT TRENDS

Global M&A exits jump to over 10K, IPOs and SPACs also hit record highs



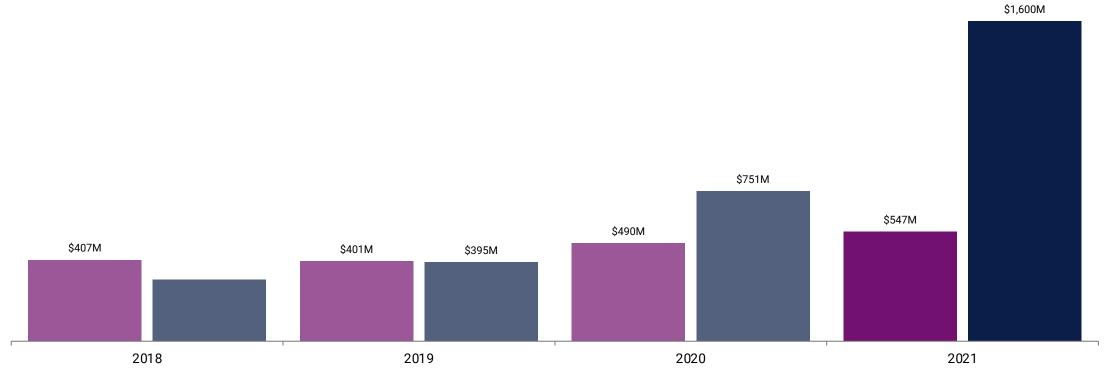
#### **STATE OF VENTURE** | GLOBAL TRENDS | EXIT TRENDS M&A exits hit quarterly high in Q4'21 while IPOs and SPACs tick down



#### **STATE OF VENTURE** | GLOBAL TRENDS | EXIT TRENDS US leads in global exits in Q4'21, followed by Europe and Asia

5%												6%			5%								3% 5% 5%	3% 5% 3%	4% 4% 4%	4% 4% 5%		All Other Regions, 4% Canada, 4% LatAm, 5%
24%	23%	24%	24%	24%	25%	30%	28%	28%	32%	29%	29%	29%	33%	28%	31%	32%	33%	30%	31%	31%	35%	31%		33%				Europe, 32%
14%	16%	13%	18%	15%	14%	17%	17%	14%		1.00	ł	ł						ł		1								
						17%	1770		15%	16%	16%	12%	13%	17%	12%	12%	11%	13%	14%	11%	13%	16%	12%	12%	12%	14%		Asia, 14%
52%	52%	54%	51%	53%	51%	46%	46%	49%	44%	45%	45%	47%	43%	44%	45%	44%	46%	45%	43%	47%	41%	40%	41%	44%	42%	42%		US, 40%
Q1	Q2	Q3	Q4	Q1	Q2		Q4	Q1	Q2	Q3	Q4	Q1	Q2	Q3	Q4	Q1	Q2	Q3	Q4	Q1	Q2	Q3	Q4	Q1	Q2	Q3	Q4	
	20	015			20	016			20	17			20	18			20	19			20	20			20	121		1

#### **STATE OF VENTURE** | GLOBAL TRENDS | EXIT TRENDS **Global median exit valuations for SPACs grow to \$1.6B**



■IPO ■SPAC

#### **STATE OF VENTURE** | GLOBAL TRENDS | EXIT TRENDS **Global: Top M&A exits in Q4'21**

	Company	Round Valuation Acquirer Country Sector		<b>Industry</b> Subindustry		
1	VillageMD	\$15.8B	Walgreens Boots Alliance	United States	Healthcare	Medical Facilities & Services Medical Practice Management & Services
2	Wolt	\$8.1B	orliach Einland Mobile X. Lelecommunications		Mobile Commerce Food & Grocery	
3	BodyArmor	\$8.0B	The Coca-Cola Company	United States	Food & Beverages	<b>Non-Alcoholic Beverages</b> N/A
4	Oak Hill Advisors	\$4.2B	T. Rowe Price	United States	Finance	Investment Firms & Funds N/A
5	Glovo	\$2.6B	Delivery Hero	Spain	Mobile & Telecommunications	Mobile Software & Services Supply Chain & Logistics

#### **STATE OF VENTURE** | GLOBAL TRENDS | EXIT TRENDS **Global: Top M&A exits in Q4'21**

	Company	Round Valuation Acquirer Country Sector		<b>Industry</b> Subindustry		
6	HEYDUDE	\$2.5B	Crocs	United States	Internet	<b>E-commerce</b> Apparel & Accessories
6	DentaQuest	\$2.5B Sun Life		United States	Healthcare	<b>Dental Products &amp; Services</b> N/A
8	SalesLoft	\$2.3B	Vista Equity Partners	United States	Internet	Internet Software & Services Customer Relationship Management
9	Generate Life Sciences	\$1.6B	CooperCompanies	United States	Healthcare	<b>Medical Facilities &amp; Services</b> Specialized Healthcare Services
10	Gyroscope Therapeutics	\$1.5B	Novartis	United Kingdom	Healthcare	<b>Biotechnology</b> N/A

	Company	Round Valuation	Country	Sector	<b>Industry</b> Subindustry
1	Rivian	\$66.5B	United States	Automotive & Transportation	<b>Automobile Manufacturing</b> N/A
2	Nubank	\$41.5B	Brazil	Mobile & Telecommunications	Mobile Software & Services Accounting & Finance
3	GlobalFoundries	\$25.0B	United States	Electronics	Chips & Semiconductors N/A
4	HashiCorp	\$14.0B	United States	Computer Hardware & Services	<b>IT Services</b> Virtualization
5	One97 Communications	\$13.6B	India	Mobile & Telecommunications	<b>Mobile Software &amp; Services</b> Payments


	Company	Round Valuation	Country	Sector	<b>Industry</b> Subindustry
6	Samsara	\$12.5B	United States	Internet	Internet Software & Services Business Intelligence, Analytics & Performance Mgmt
7	Liaoning Chengda Biotechnology	\$7.2B	China	Healthcare	<b>Biotechnology</b> N/A
8	Braze	\$5.9B	United States	Mobile & Telecommunications	Mobile Software & Services Customer Relationship Management
9	ACM Research China	\$5.8B	China	Electronics	Chips & Semiconductors Semiconductor Equipment
10	AvidXchange	\$4.8B	United States	Internet	Internet Software & Services Billing, Expense Management, And Procurement

## **STATE OF VENTURE** | GLOBAL TRENDS | EXIT TRENDS | Global: Top SPACs in Q4'21

	Company Round Valuation Select Investors		Country	Sector	<b>Industry</b> Subindustry	
1	Grab	\$39.6B	Altimeter Growth	Singapore	Mobile & Telecommunications	<b>Mobile Commerce</b> Travel (mobile)
2	Aurora	ra \$11.0B Reinvent Technology Partners Y		United States	Automotive & Transportation	<b>Automobile Manufacturing</b> N/A
3	Embark Trucks	\$5.2B	Northern Genesis Acquisition II	United States	Software (non-internet/mobile)	Supply Chain & Logistics Software N/A
4	Vacasa	\$4.5B	TPG Pace Solutions	United States	Internet	<b>E-commerce</b> Travel (internet)
5	Nextdoor	\$4.3B	Khosla Ventures Acquisition II	United States	Internet	Internet Software & Services Social

## **STATE OF VENTURE** | GLOBAL TRENDS | EXIT TRENDS | Global: Top SPACs in Q4'21

	Company	ompany Round Valuation Select Investors		Country	Sector	<b>Industry</b> Subindustry
6	Babylon Health	\$4.2B	Alkuri Global Acquisition	United Kingdom	Mobile & Telecommunications	Mobile Software & Services Health & Wellness
7	Planet	\$2.8B	\$2.8B dMY Technology Group IV		Industrials	Aerospace & Defense N/A
8	Bird Rides	\$2.3B	Switchback II	United States	Mobile & Telecommunications	Mobile Software & Services Travel
9	Bakkt	\$2.1B	VPC Impact Acquisition	United States	Internet	<b>Internet Software &amp; Services</b> Asset & Financial Management & Trading
10	Heliogen	\$2.0B	Athena Technology Acquisition	United States	Energy & Utilities	<b>Renewables</b> Solar
10	lonQ	\$2.0B	dMY Technology Group III	United States	Computer Hardware & Services	Supercomputers N/A





# Investors

GLOBAL TRENDS | Q4 2021

#### state of venture global trends investors Global: Top investors by company count in Q4'21

	Investor	Company Count	Investor Group	Country
1	Tiger Global Management	107	Asset/investment management	United States
2	SOSV	79	VC	United States
3	Global Founders Capital	71	VC	Germany
4	Andreessen Horowitz	66	VC	United States
5	Insight Partners	65	VC	United States
6	Sequoia Capital China	61	VC	China
7	SoftBank Group	60	Other	Japan
8	Gaingels	58	Angel	United States
9	Accel	51	VC	United States
10	Bpifrance	49	Other	France
10	Coatue Management	49	Asset/investment management	United States

## **Global: Top investors by median Mosaic score of companies in 2021**

	Investor	Median Mosaic Score	Country	Median Money Score	Median Momentum Score	Median Market Score	Median Management Score
1	Bertelsmann India Investments	900	India	960	840	880	580
1	Generation Investment Management	900	United Kingdom	940	885	895	545
1	Ontario Teachers' Pension Plan	900	Canada	940	880	880	445
4	Amazon	890	United States	950	890	850	640
4	GoldenTree Asset Management	890	United States	950	830	960	605
4	Sunley House Capital Management	890	United States	965	760	875	620

## **Global: Top investors by median Mosaic score of companies in 2021**

	Investor	Median Mosaic Score	Country	Median Money Score	Median Momentum Score	Median Market Score	Median Management Score
7	Glynn Capital Management	880	United States	940	820	870	640
7	Marshall Wace Asset Management	880	United Kingdom	970	835	940	640
7	Owl Rock Capital Partners	880	United States	930	840	880	660
7	Permira	880	United Kingdom	930	830	840	660
7	T. Rowe Price	880	United States	960	890	840	580

#### **STATE OF VENTURE** | GLOBAL TRENDS | INVESTORS

#### **Global: Top VCs by company count in Q4'21**

	Investor	Company Count	Country
1	SOSV	79	United States
2	Global Founders Capital	71	Germany
3	Andreessen Horowitz	66	United States
4	Insight Partners	65	United States
5	Sequoia Capital China	61	China
6	Accel	51	United States
7	General Catalyst	48	United States
7	Lightspeed Venture Partners	48	United States
9	Sequoia Capital	38	United States
10	Sequoia Capital India	36	India

#### **STATE OF VENTURE** | GLOBAL TRENDS | INVESTORS **Global: Top VCs by median Mosaic score of companies in 2021**

	Investor	Median Mosaic Score	Country	Median Money Score	Median Momentum Score	Median Market Score	Median Management Score
1	Glynn Capital Management	880	United States	940	820	870	640
2	Durable Capital Partners	875	United States	970	825	845	570
3	LUN Partners Capital	870	China	930	770	960	620
4	DFJ Growth Fund	860	United States	965	820	860	590
5	Blue Cloud Ventures	855	United States	935	725	900	540

#### **STATE OF VENTURE** | GLOBAL TRENDS | INVESTORS **Global: Top VCs by median Mosaic score of companies in 2021**

	Investor	Median Mosaic Score	Country	Median Money Score	Median Momentum Score	Median Market Score	Median Management Score
5	Moore Strategic Ventures	855	United States	950	750	850	580
5	Sutter Hill Ventures	855	United States	975	770	885	670
8	Institutional Venture Partners	850	United States	960	745	880	560
8	NewView Capital	850	United States	880	840	910	600
8	VY Capital	850	United States	930	820	860	795

## **Global: Top CVCs by company count in Q4'21**

	Investor	Company Count	Country
1	Google Ventures	27	United States
2	KB Investment	24	South Korea
3	Coinbase Ventures	22	United States
3	Salesforce Ventures	22	United States
5	Mitsubishi UFJ Capital	18	Japan
6	Alexandria Venture Investments	15	United States
6	Prosus Ventures	15	Netherlands
6	SMBC Venture Capital	15	Japan
9	Huobi Ventures	14	Seychelles
10	Samsung NEXT	13	United States

#### **STATE OF VENTURE** | GLOBAL TRENDS | INVESTORS

### **Global: Top CVCs by median Mosaic score of companies in 2021**

	Investor	Median Mosaic Score	Country	Median Management Score	Median Money Score	Median Momentum Score	Median Market Score
1	Bertelsmann India Investments	900	India	580	960	840	880
2	Snowflake Ventures	875	United States	630	960	785	910
3	Allianz X	860	Germany	640	950	870	940
3	CapitalG	860	United States	545	950	770	900
5	Third Point Ventures	840	United States	490	920	780	910

#### **STATE OF VENTURE** | GLOBAL TRENDS | INVESTORS

### **Global: Top CVCs by median Mosaic score of companies in 2021**

	Investor	Median Mosaic Score	Country	Median Management Score	Median Money Score	Median Momentum Score	Median Market Score
6	PayPal Ventures	830	United States	585	940	720	920
7	ION Crossover Partners	825	Israel	555	965	710	795
8	Kraken Ventures	820	United States	635	840	720	940
8	SCB 10X	820	Thailand	570	880	765	925
10	Fidelity International Strategic Ventures	815	United Kingdom	485	800	630	960

### Global: Top investor pairs by number of shared companies in 2021

	Investor 1 Name	Investor 1 Country	Investor 2 Name	Investor 2 Country	2021 Shared Portfolio Companies
1	Shunwei Capital Partners	China	Xiaomi	China	27
2	Coatue Management	United States	Tiger Global Management	United States	25
2	Logos Capital	United States	Surveyor Capital	United States	25
4	X21	United States	AU21	China	23
5	Accel	United States	Tiger Global Management	United States	22

## **Global: Top investor pairs by number of shared companies in 2021**


	Investor 1 Name	Investor 1 Country	Investor 2 Name	Investor 2 Country	2021 Shared Portfolio Companies
5	Tiger Global Management	United States	Insight Partners	United States	22
7	Logos Capital	United States	RA Capital Management	United States	20
7	Logos Capital	United States	Janus Henderson Investors	United Kingdom	20
9	Tiger Global Management	United States	Sequoia Capital	United States	19
10	Hillhouse Capital Management	China	Sequoia Capital China	China	18
10	Sequoia Capital China	China	IDG Capital	China	18



# Sector Spotlights

Q4 2021





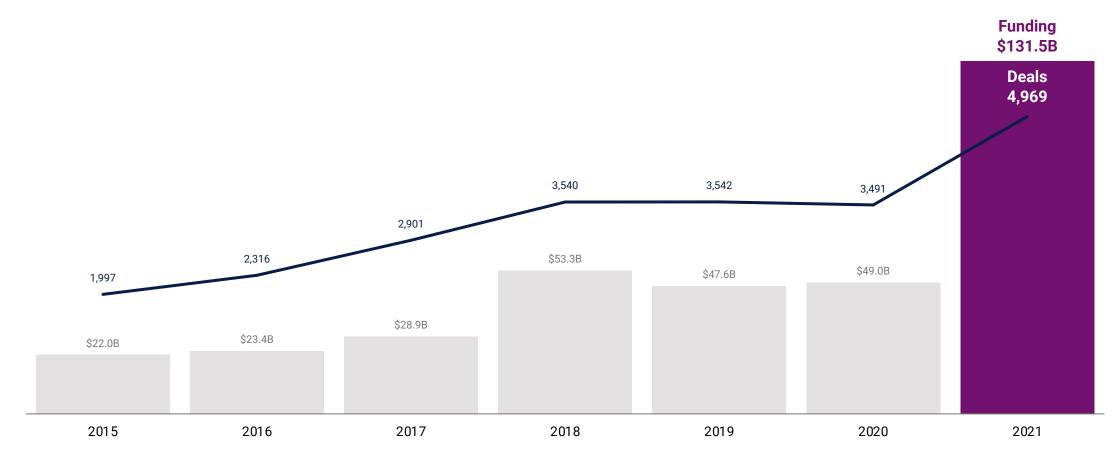




# Fintech

**SECTOR SPOTLIGHTS | Q4 2021** 

#### **STATE OF VENTURE** | SECTOR SPOTLIGHTS | FINTECH **Global fintech funding jumps to a new record of \$131.5B**

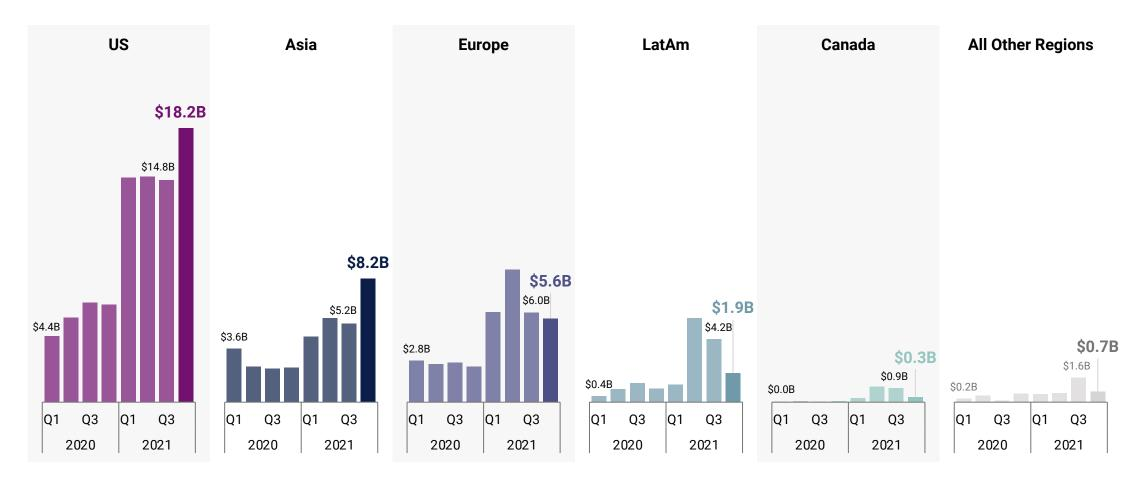


#### **STATE OF VENTURE** | SECTOR SPOTLIGHTS | FINTECH **Fintech funding reaches \$34.9B in Q4'21, the second-biggest quarter ever**



#### STATE OF VENTURE | SECTOR SPOTLIGHTS | FINTECH

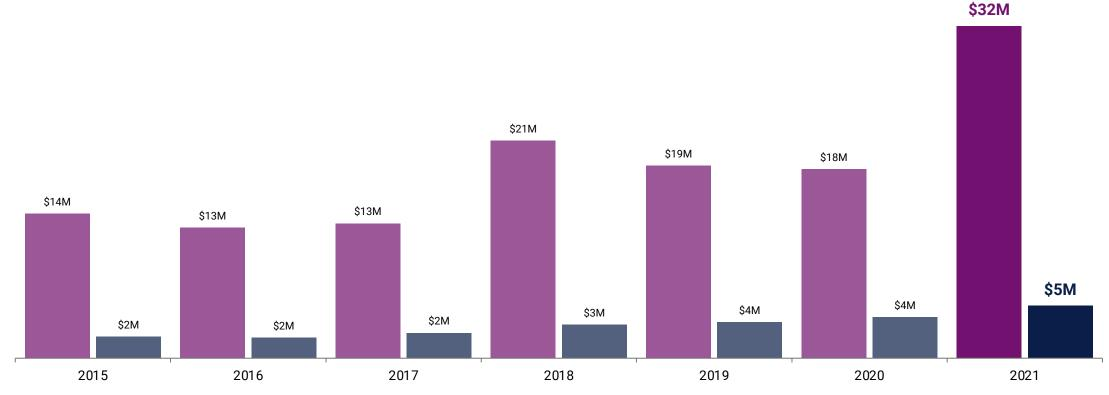
#### US leads in fintech funding in Q4'21, followed by Asia and Europe



#### STATE OF VENTURE | SECTOR SPOTLIGHTS | FINTECH US maintains global fintech deal share lead as Asia and Europe gain share

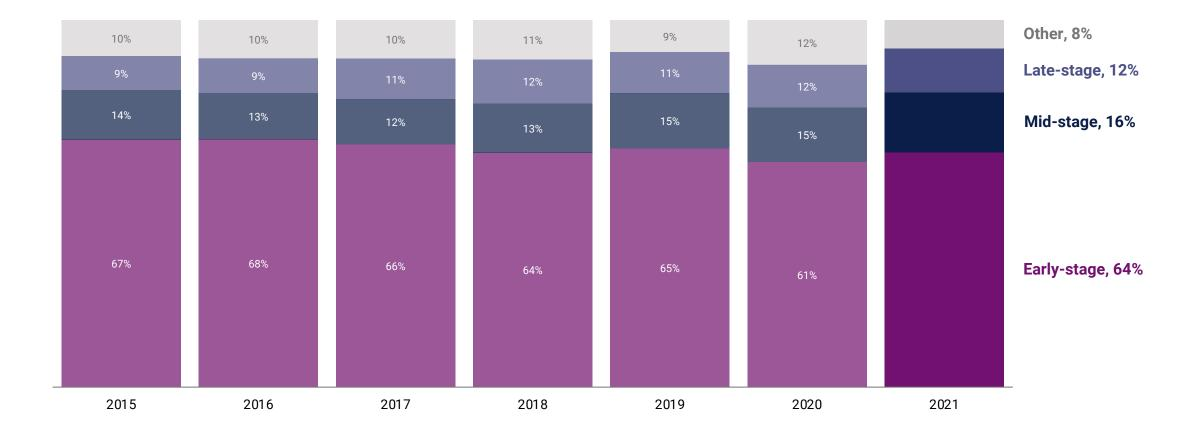
					6%				6%							6%	5%	5% 5%	6%	5%	5% 5%	6%	7% 2% 4%	5% 3% 5%	6% 3% 6%	6% 3% 7%		All Other Regions, 6% Canada, 2%
20%	17%	19%	23%	21%	20%	23%	24%	28%	22%	23%	27%	22%	20%	23%	27%	24%	28%	20%	23%	24%		24%		25%	23%			LatAm, 7% Europe, 23%
21%	23%	24%	23%	24%	26%	25%	23%	22%	29%	27%	23%	27%	31%	30%	26%	25%	22%	30%	27%	24%	26%	26%	25%	24%	24%	26%		Acia 29%
																	22%				20%	20%						Asia, 28%
51%	50%	48%	48%	47%	43%	42%	41%	40%	37%	41%	39%	40%	40%	36%	39%	39%	37%	37%	37%	39%	35%	36%	37%	38%	38%	38%		US, 34%
Q1	Q2 20	Q3 115	Q4	Q1	Q2 20	Q3 016	Q4	Q1	Q2 20	Q3 17	Q4	Q1	Q2 20	Q3 18	Q4	Q1	Q2 20	Q3 19	Q4	Q1	Q2 20	Q3 20	Q4	Q1	Q2 20	Q3 21	Q4	

#### **STATE OF VENTURE** | SECTOR SPOTLIGHTS | FINTECH **Average and median fintech deal sizes reach new records**



Average Size Median Size

#### **STATE OF VENTURE** | SECTOR SPOTLIGHTS | FINTECH **Fintech early-stage deal share ticks up to 64%**



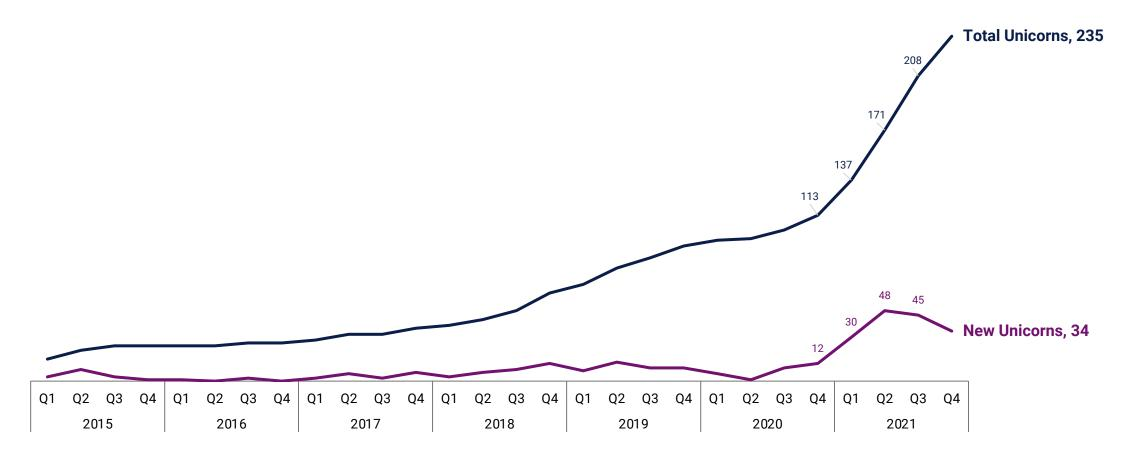
#### **STATE OF VENTURE** | SECTOR SPOTLIGHTS | FINTECH **Fintech: Top equity deals in Q4'21**

	Company	Round Amount	<b>Round</b> Date	Round Valuation	Select Investors	Country	Sector	<b>Industry</b> Subindustry	% of Total Funding
1	GoTo	\$1.3B	Private equity 2021-11-11	N/A	Abu Dhabi Investment Authority, Avanda Investment Management, Fidelity International, Google, Permodalan Nasional Berhad	Indonesia	Internet	Internet Software & Services Accounting & Finance	3.7%
2	Integrity Marketing Group	\$1.2B	Private equity 2021-12-09	N/A	Silver Lake	United States	Finance	<b>Insurance</b> Life Insurance	3.4%
3	Devoted Health	\$1.1B	Series D 2021-10-08	\$12.6B	SoftBank Group, Uprising Capital, Andreessen Horowitz, General Catalyst, Premji Invest	United States	Healthcare	<b>Healthcare Plans</b> N/A	3.3%
4	NYDIG	\$1.0B	Growth Equity 2021-12-14	\$7.0B	WestCap Group, Bessemer Venture Partners, FinTech Collective, MassMutual, Morgan Stanley	United States	Internet	Internet Software & Services Asset & Financial Management & Trading	2.9%
5	N26	\$900M	<b>Series E</b> 2021-10-11	\$9.2B	Coatue Management, Third Point Ventures, Dragoneer Investment Group	Germany	Mobile & Telecommunications	Mobile Software & Services Accounting & Finance	2.6%

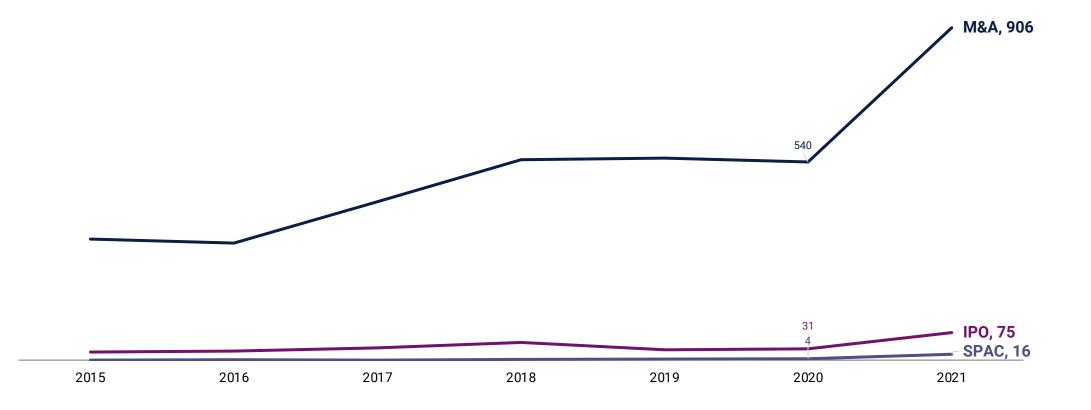
#### **STATE OF VENTURE** | SECTOR SPOTLIGHTS | FINTECH **Fintech: Top equity deals in Q4'21**

	Company	Round Amount		Round Valuation	Select Investors	Country	Sector	<b>Industry</b> Subindustry	% of Total Funding
6	Better.com	\$750M	<b>Series F</b> 2021-12-03	N/A	Aurora Acquisition, SoftBank Group	United States	Internet	Internet Software & Services Accounting & Finance	2.1%
7	MoonPay	\$555M	<b>Series A</b> 2021-11-22	\$3.4B	Coatue Management, Tiger Global Management, New Enterprise Associates, Blossom Capital, Paradigm	United States	Internet	<b>Internet Software &amp; Services</b> Asset & Financial Management & Trading	1.6%
8	Atome	\$500M	Corporate Minority 2021-10-13	N/A	Standard Chartered	Singapore	Internet	Internet Software & Services Payments	1.4%
8	Monzo	\$500M	<b>Series H</b> 2021-12-08	\$4.5B	Abu Dhabi Fund for Development, Accel, General Catalyst, Goodwater Capital, Coatue Management	United Kingdom	Mobile & Telecommunications	Mobile Software & Services Accounting & Finance	1.4%
10	Socure	\$450M	<b>Series E</b> 2021-11-09	\$4.5B	Bain Capital, Tiger Global Management, Commerce Ventures, Scale Venture Partners, Sorenson Ventures	United States	Internet	Internet Software & Services Monitoring & Security	1.3%

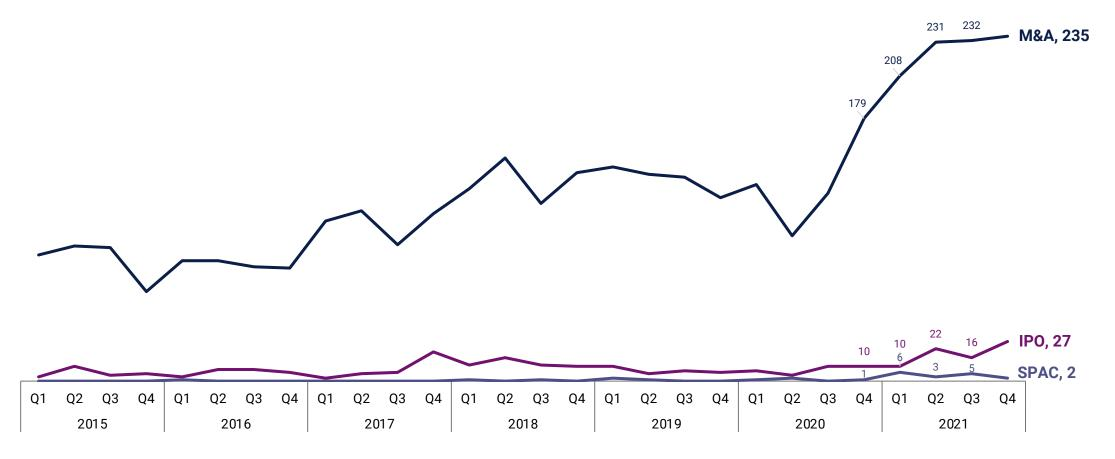
## **34 fintech unicorns born in Q4'21 as total count hits 235**



#### **STATE OF VENTURE** | SECTOR SPOTLIGHTS | FINTECH Fintech M&A, IPO, and SPAC exits all reach record totals in 2021



#### **STATE OF VENTURE** | SECTOR SPOTLIGHTS | FINTECH Fintech M&A and IPO exits hit quarterly highs in Q4'21




#### **STATE OF VENTURE** | SECTOR SPOTLIGHTS | FINTECH **Fintech: Top investors by company count in Q4'21**

	Investor	Company Count	Investor Group	Country
1	Tiger Global Management	37	Asset/investment management	United States
2	Global Founders Capital	23	VC	Germany
3	Accel	17	VC	United States
4	Andreessen Horowitz	15	VC	United States
4	Jump Capital	15	VC	United States
4	Sequoia Capital India	15	VC	India
7	SoftBank Group	14	Other	Japan
8	Coinbase Ventures	13	CVC	United States
9	General Catalyst	12	VC	United States
9	Ribbit Capital	12	VC	United States
9	Sequoia Capital	12	VC	United States
9	Tencent Holdings	12	Corp	China



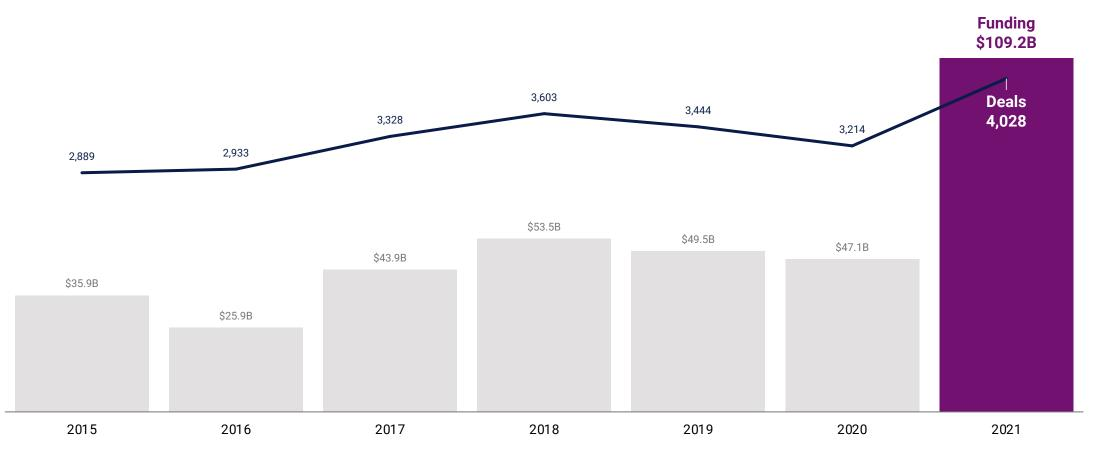
# **Retail Tech**

SECTOR SPOTLIGHTS | Q4 2021



#### **STATE OF VENTURE** | SECTOR SPOTLIGHTS | RETAIL TECH

#### Global retail tech funding more than doubles YoY to reach \$109.2B

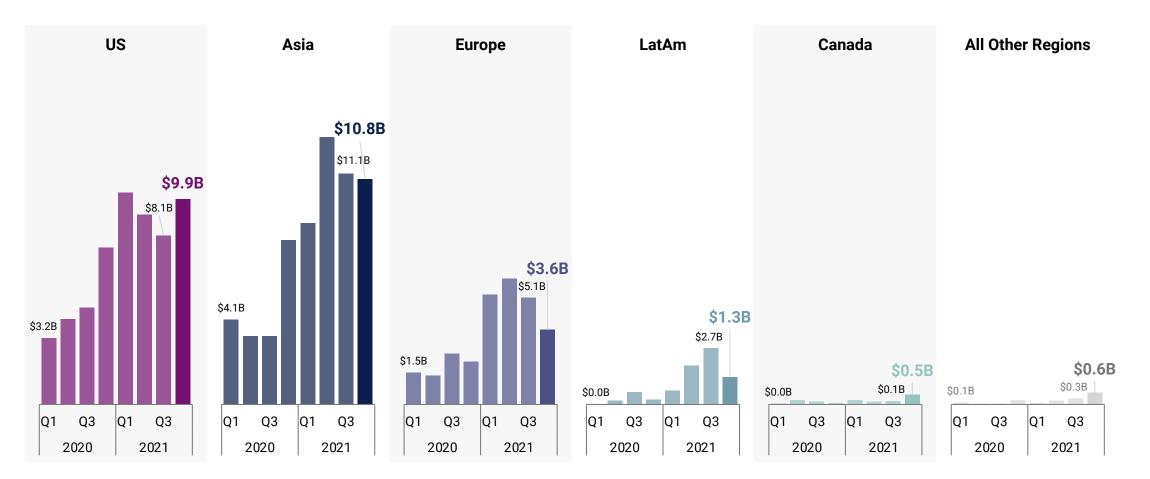


#### **STATE OF VENTURE** | SECTOR SPOTLIGHTS | RETAIL TECH **Retail tech dollars slip QoQ in Q4'21, but are still up 49% YoY**



#### STATE OF VENTURE | SECTOR SPOTLIGHTS | RETAIL TECH

#### Asia leads Q4'21 retail tech funding at \$10.8B, followed by the US and Europe

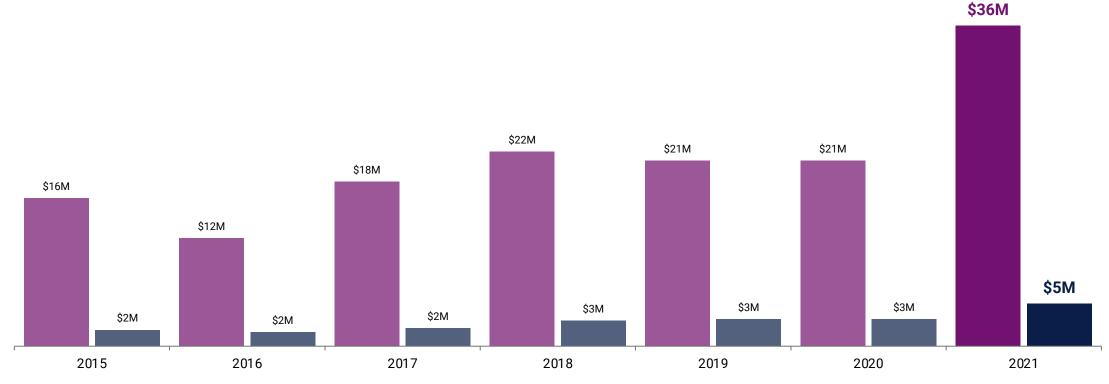


#### **STATE OF VENTURE** | SECTOR SPOTLIGHTS | RETAIL TECH Asia continues to lead retail tech deal share at 39% in Q4'21

18%	15%	15%	18%	16%	18%									17%	19%								4% 2% 4%	3% 2% 4%	5% 2% 4%	5% 2% 5%		All Other Regions, 6% Canada, 2% LatAm, 5%
			ł			22%	23%	26%	26%	20%	20%	20%	19%			22%	21%	19%	21%	24%	24%	21%	24%	22%	23%	20%		Europe, 19%
37%	38%	43%	39%	39%	36%	33%	36%	33%	33%	37%	38%	37%	38%	42%	38%	35%	36%	39%	40%	35%	36%	35%	36%	35%	37%	40%		Asia, 39%
40%	41%	37%	37%	40%	40%	38%	35%	35%	34%	36%	34%	36%	35%	34%	38%	36%	33%	34%	30%	34%	31%	34%	31%	33%	30%	28%		US, 29%
Q1	Q2 20	Q3 15	Q4	Q1	Q2 20	Q3 )16	Q4	Q1	Q2 20	Q3 017	Q4	Q1	Q2 20	Q3 )18	Q4	Q1	Q2 20	Q3 19	Q4	Q1	Q2 20	Q3 20	Q4	Q1	Q2 20	Q3 21	Q4	

STATE OF VENTURE | SECTOR SPOTLIGHTS | RETAIL TECH

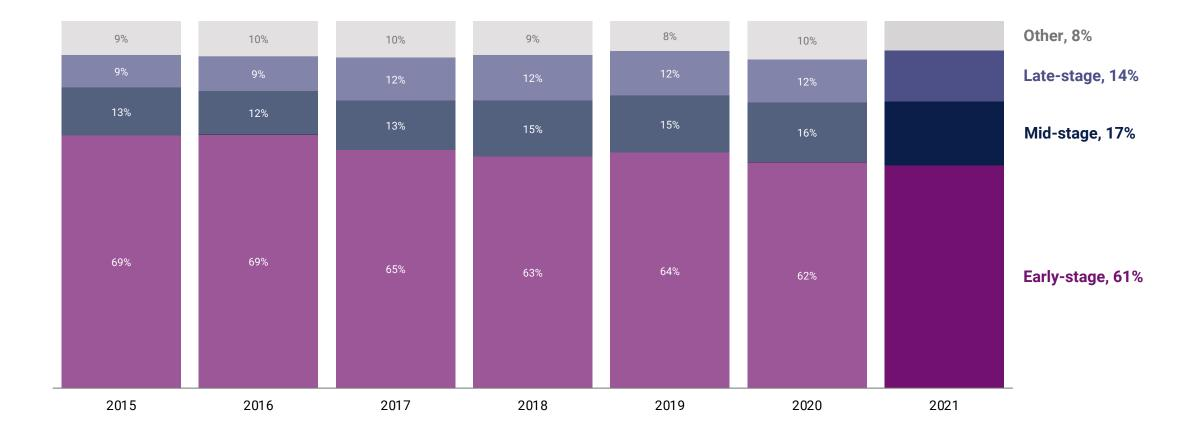
Retail tech average and median deal sizes reach new records



Average Size Median Size

#### STATE OF VENTURE | SECTOR SPOTLIGHTS | RETAIL TECH

#### Late-stage deal share expands slightly, for the first time since 2017



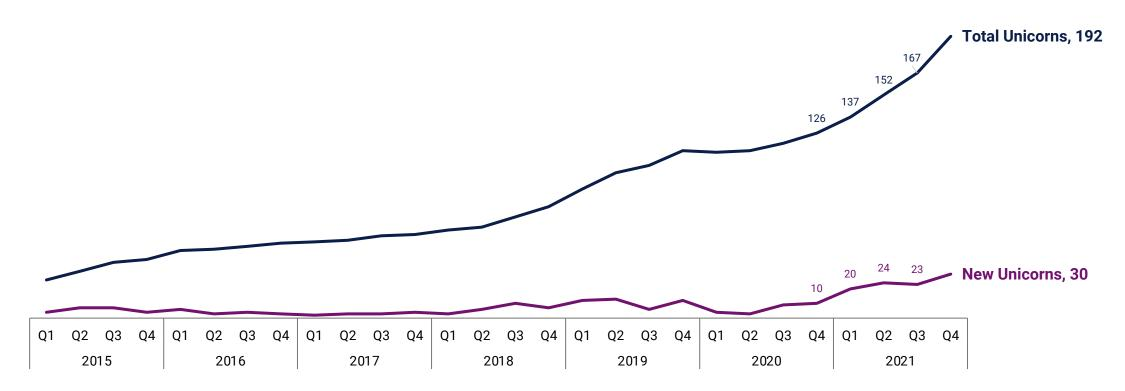
#### **STATE OF VENTURE** | SECTOR SPOTLIGHTS | RETAIL TECH **Retail Tech: Top equity deals in Q4'21**

	Company	Round Amount	<b>Round</b> Date	Round Valuation	Select Investors	Country	Sector	<b>Industry</b> Subindustry	% of Total Funding
1	J&T Express	\$2.5B	Private equity 2021-11-25	\$20.0B	Boyu Capital, Hillhouse Capital Management, Sequoia Capital China, SIG Asia Investments, Tencent Holdings	Indonesia	Automotive & Transportation	<b>Transportation</b> <b>Services</b> Freight Forwarding & Courier Services	9.4%
2	Gorillas	\$1.0B	<b>Series C</b> 2021-10-18	\$3.1B	Delivery Hero, DST Global, Atlantic Food Labs, Coatue Management, Dragoneer Investment Group	Germany	Mobile & Telecommunications	<b>Mobile Commerce</b> Food & Grocery	3.8%
2	Thrasio	\$1.0B	<b>Series D</b> 2021-10-25	\$10.0B	Advent International, Silver Lake, Oaktree Capital Management, PEAK6 Investments, RiverPark Ventures	United States	Business Products & Services	Consulting & Outsourcing Management & Strategy Consulting	3.8%
4	Flink	\$750M	<b>Series B</b> 2021-12-01	\$2.9B	Bond, DoorDash, Mubadala Capital, Prosus Ventures, REWE Group	Germany	Mobile & Telecommunications	<b>Mobile Commerce</b> Food & Grocery	2.8%
5	Nuro	\$600M	<b>Series D</b> 2021-11-02	\$8.6B	Tiger Global Management, Baillie Gifford & Co., Fidelity Investments, Gaorong Capital, SoftBank Group	United States	Industrials	Machinery & Equipment Robotics	2.3%

#### **STATE OF VENTURE** | SECTOR SPOTLIGHTS | RETAIL TECH **Retail Tech: Top equity deals in Q4'21**

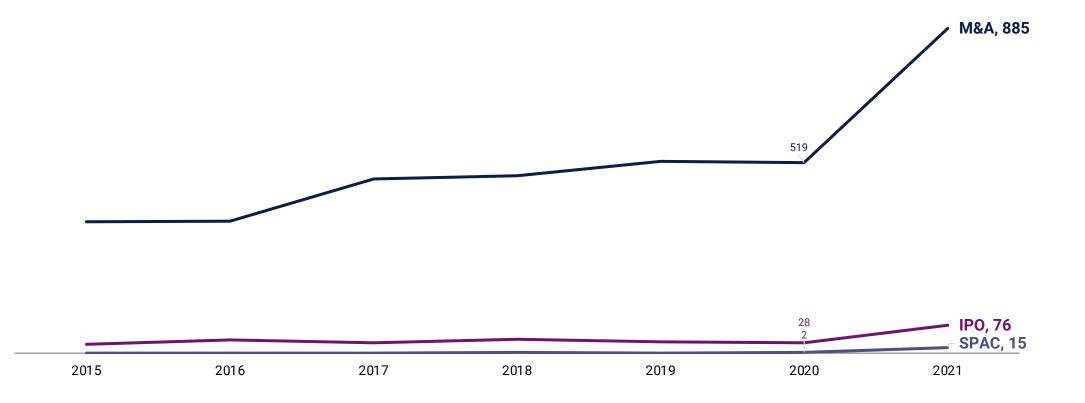
	Company	Round Amount	<b>Round</b> Date	Round Valuation	Select Investors	Country	Sector	<b>Industry</b> Subindustry	% of Total Funding
6	Heyday	\$555M	<b>Series C</b> 2021-11-16	\$1.0B	Premji Invest, The Raine Group, General Catalyst, Khosla Ventures, Victory Park Capital	United States	Internet	<b>E-commerce</b> E-commerce Enablement	2.1%
7	Xiaohongshu	\$500M	<b>Series E</b> 2021-11-08	\$20.0B	Temasek, Tencent Holdings, Alibaba Group, Genesis Capital, Tiantu Capital	China	Mobile & Telecommunications	<b>Mobile Software &amp;</b> <b>Services</b> Social	1.9%
8	Faire	\$400M	<b>Series G</b> 2021-11-16	\$12.4B	D1 Capital Partners, Dragoneer Investment Group, Durable Capital Partners, DST Global, Lightspeed Venture Partners	United States	Internet	Internet Software & Services Retail & Inventory	1.5%
8	Vuori	\$400M	<b>Series C</b> 2021-10-13	\$4.0B	SoftBank Group	United States	Internet	<b>E-commerce</b> Apparel & Accessories	1.5%
10	Dutchie	\$350M	<b>Series D</b> 2021-10-14	\$3.8B	D1 Capital Partners, Casa Verde Capital, DFJ Growth Fund, Dragoneer Investment Group, Gron Ventures	United States	Internet	<b>E-commerce</b> Marketplace	1.3%

#### **STATE OF VENTURE** | SECTOR SPOTLIGHTS | RETAIL TECH **30 retail tech unicorns born in Q4'21 as total count hits 192**

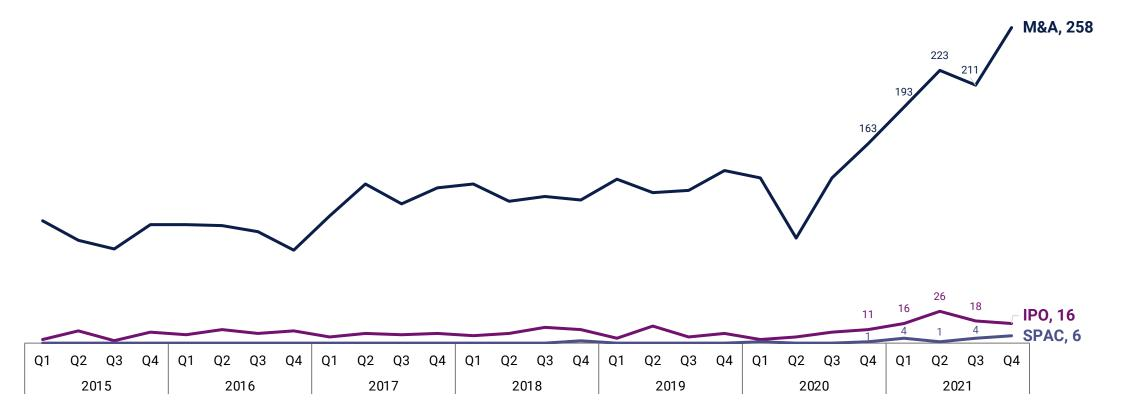


**STATE OF VENTURE** | SECTOR SPOTLIGHTS | RETAIL TECH

#### Retail tech M&A, IPO, and SPAC exits all reach record totals in 2021




#### **STATE OF VENTURE** | SECTOR SPOTLIGHTS | RETAIL TECH **Retail tech M&A and SPAC exits hit quarterly highs in Q4'21**



#### **STATE OF VENTURE** | SECTOR SPOTLIGHTS | RETAIL TECH **Retail Tech: Top investors by company count in Q4'21**

_	Investor	Company Count	Investor Group	Country
1	Tiger Global Management	24	Asset/investment management	United States
2	Global Founders Capital	20	VC	Germany
3	SoftBank Group	12	Other	Japan
4	FJ Labs	11	VC	United States
4	Flexport	11	Corp	United States
4	Lightspeed Venture Partners	11	VC	United States
7	SOSV	10	VC	United States
8	Sequoia Capital India	9	VC	India
9	9Unicorns	8	VC	India
9	Goodwater Capital	8	VC	United States
9	Tencent Holdings	8	Corp	China





# **Digital Health**

**SECTOR SPOTLIGHTS | Q4 2021** 

#### **STATE OF VENTURE** | SECTOR SPOTLIGHTS | DIGITAL HEALTH **Global digital health funding grows 79% YoY to reach \$57.2B**

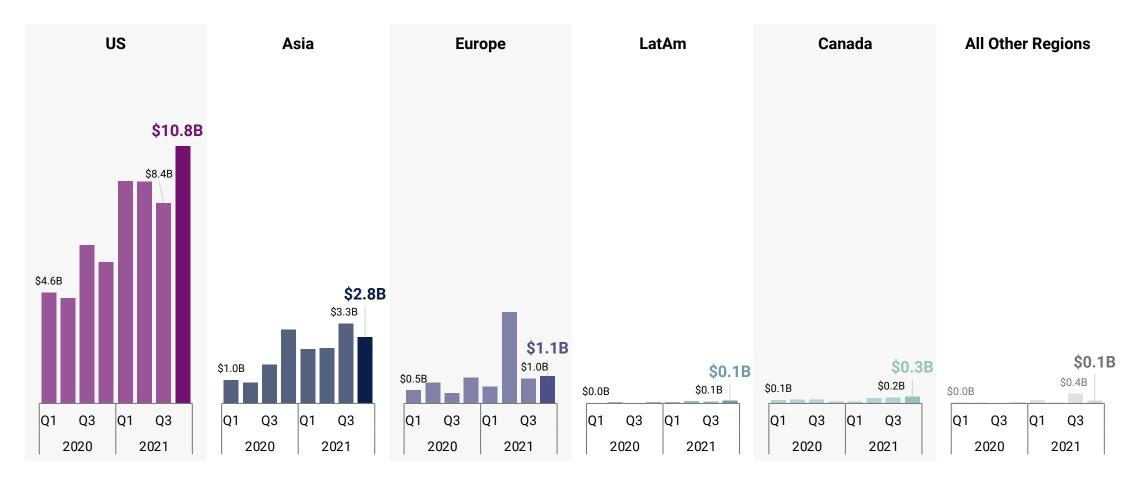


#### **STATE OF VENTURE** | SECTOR SPOTLIGHTS | DIGITAL HEALTH **Digital health funding hits \$15.3B in Q4'21, near record levels**



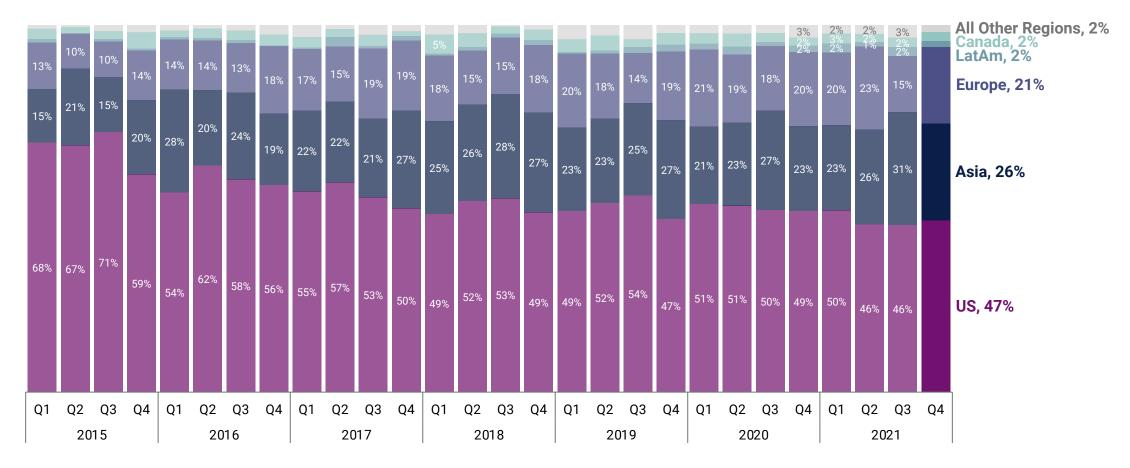
#### STATE OF VENTURE | SECTOR SPOTLIGHTS | DIGITAL HEALTH

### The US leads Q4'21 digital health funding at \$10.8B



#### STATE OF VENTURE | SECTOR SPOTLIGHTS | DIGITAL HEALTH

# The US maintains its digital health deal share lead in Q4'21, as Europe share expands and Asia contracts

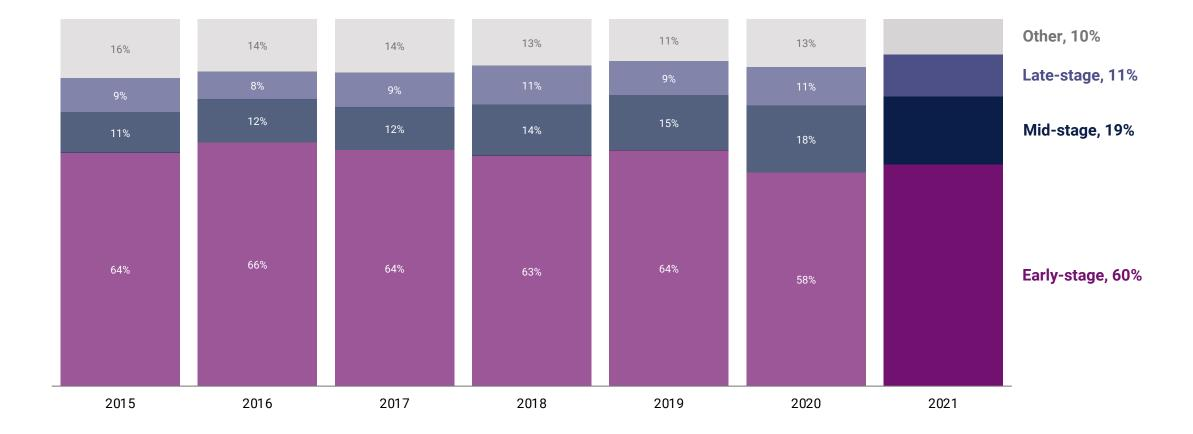


#### **STATE OF VENTURE** | SECTOR SPOTLIGHTS | DIGITAL HEALTH **Average and median digital health deal sizes reach new records**



Average Size Median Size

#### **STATE OF VENTURE** | SECTOR SPOTLIGHTS | DIGITAL HEALTH **Digital health early-stage deal share ticks up slightly to 60%**



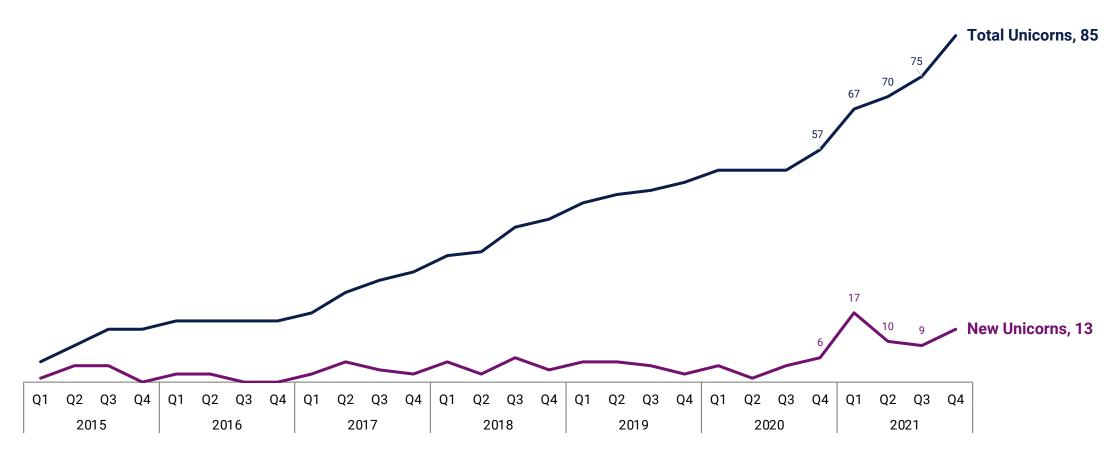
#### state of venture | sector spotlights | digital health Digital Health: Top equity deals in Q4'21

	Company	Round Amount	<b>Round</b> Date	Round Valuation	Select Investors	Country	Sector	<b>Industry</b> Subindustry	% of Total Funding
1	Devoted Health	\$1.1B	<b>Series D</b> 2021-10-08	\$12.6B	SoftBank Group, Uprising Capital, Andreessen Horowitz, General Catalyst, Premji Invest	United States	Healthcare	Healthcare Plans N/A	7.5%
2	Medlinker	\$514M	<b>Series E</b> 2021-12-13	\$3.9B	Sino Biopharmaceutical	China	Mobile & Telecommunications	Mobile Software & Services Social	3.4%
3	Magic Leap	\$500M	<b>Series F</b> 2021-10-11	\$2.0B	N/A	United States	Software (non- internet/mobile)	Scientific, Engineering Software N/A	3.3%
3	Neumora Therapeutics	\$500M	<b>Series A</b> 2021-10-07	N/A	ARCH Venture Partners, Amgen	United States	Healthcare	<b>Drug Development</b> N/A	3.3%
5	Hinge Health	\$400M	<b>Series E</b> 2021-10-28	\$6.2B	Coatue Management, Tiger Global Management	United States	Mobile & Telecommunications	Mobile Software & Services Healthcare	2.6%

#### state of venture | sector spotlights | digital health Digital Health: Top equity deals in Q4'21

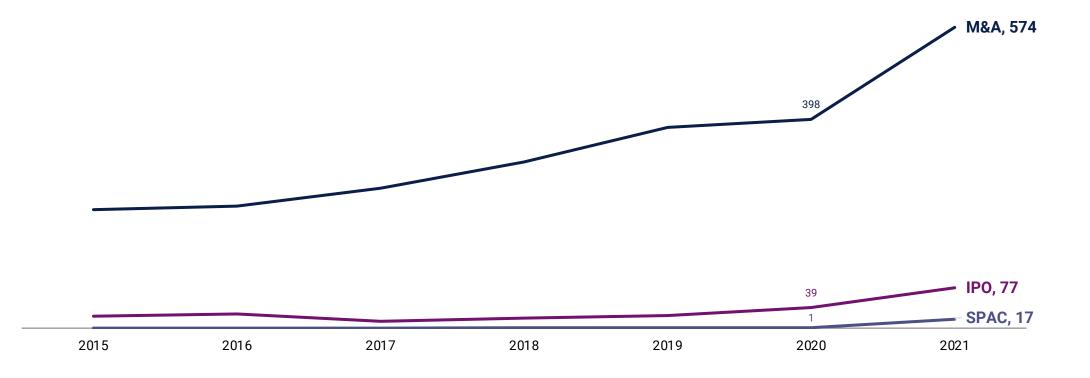
	Company	Round Amount		Round Valuation	Select Investors	Country	Sector	<b>Industry</b> Subindustry	% of Total Funding
6	Medable	\$304M	<b>Series D</b> 2021-10-26	\$2.1B	Blackstone, GSR Ventures, Tiger Global Management, Sapphire Ventures, Western Technology Investment	United States	Internet	Internet Software & Services Healthcare	2.0%
7	BetterUp	\$300M	<b>Series E</b> 2021-10-08	\$4.7B	ICONIQ Growth, Lightspeed Venture Partners, Wellington Management, Sapphire Ventures, Plus Capital	United States	Mobile & Telecommunications	Mobile Software & Services Education & Training	2.0%
7	Cerebral	\$300M	<b>Series C</b> 2021-12-08	\$4.8B	SoftBank Group, Access Industries, Artis Ventures, WestCap Group, Prysm Capital	United States	Healthcare	Medical Facilities & Services Medical Practice Management & Services	2.0%
7	Freenome	\$300M	Series D 2021-12-07	N/A	Perceptive Advisors, RA Capital Management, Andreessen Horowitz, Bain Capital, Fidelity Investments	United States	Healthcare	Disease Diagnosis N/A	2.0%
10	Fullscript	\$240M	Growth Equity 2021-11-10	N/A	HGGC, Snapdragon Capital Partners	Canada	Internet	<b>E-commerce</b> N/A	1.6%

#### **STATE OF VENTURE** | SECTOR SPOTLIGHTS | DIGITAL HEALTH **13 digital health unicorns born in Q4'21 as total count hits 85**



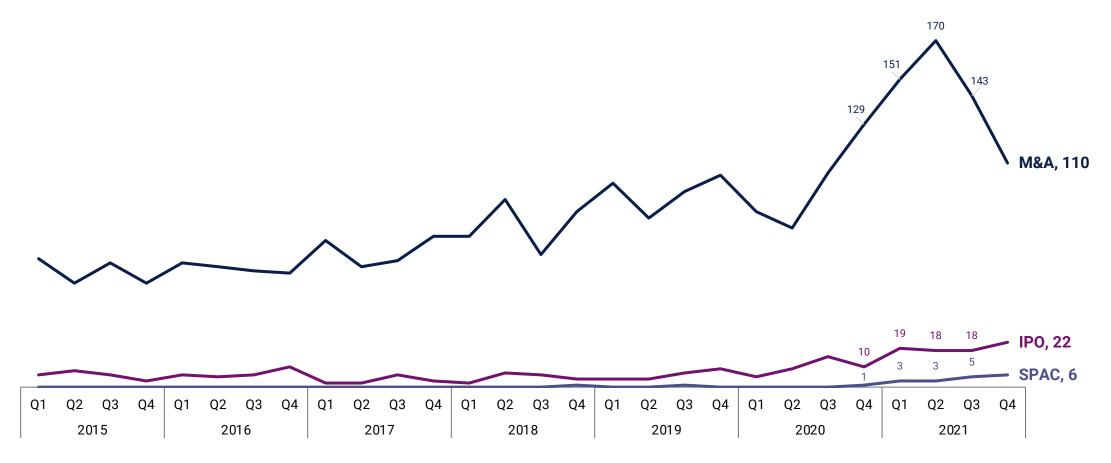
**STATE OF VENTURE** | SECTOR SPOTLIGHTS | DIGITAL HEALTH

### Digital health M&A, IPO, and SPAC exits all reach record totals in 2021



STATE OF VENTURE | SECTOR SPOTLIGHTS | DIGITAL HEALTH

# Digital health M&A exits slump as IPOs and SPACs hit quarterly highs in Q4'21



#### **STATE OF VENTURE** | SECTOR SPOTLIGHTS | DIGITAL HEALTH **Digital Health: Top investors by company count in Q4'21**

	Investor	Company Count	Investor Group	Country
1	General Catalyst	16	VC	United States
2	Andreessen Horowitz	8	VC	United States
2	Google Ventures	8	CVC	United States
2	Tiger Global Management	8	Asset/investment management	United States
5	Gaingels	7	Angel	United States
6	F-Prime Capital	6	VC	United States



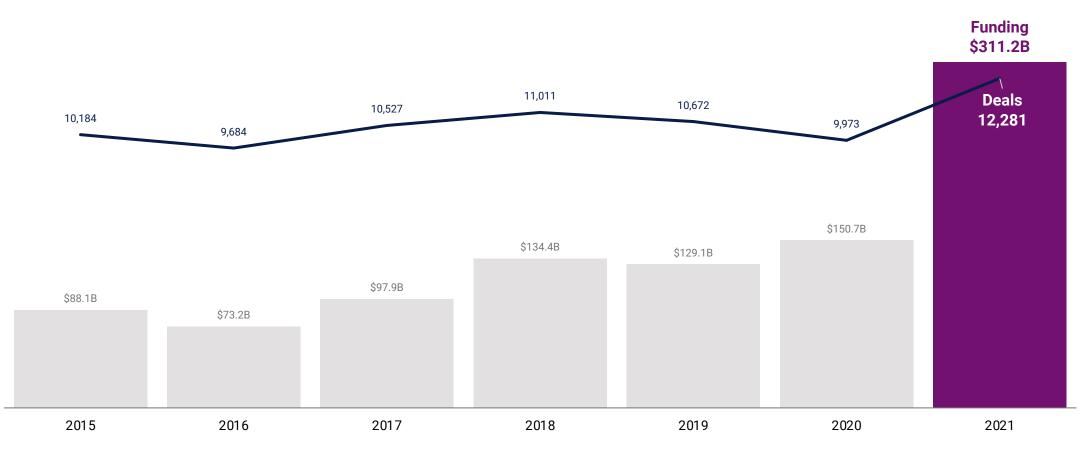
# **US Trends**

Q4 2021

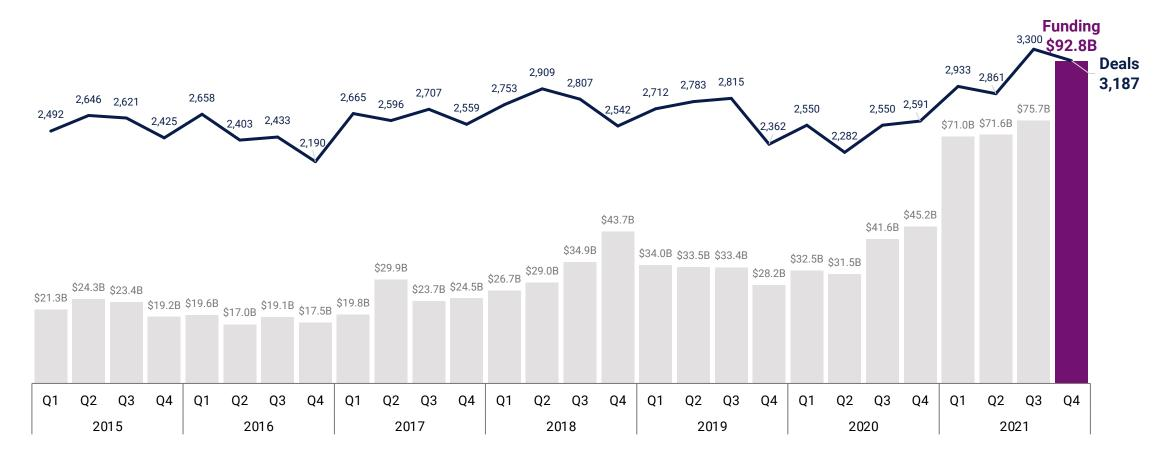




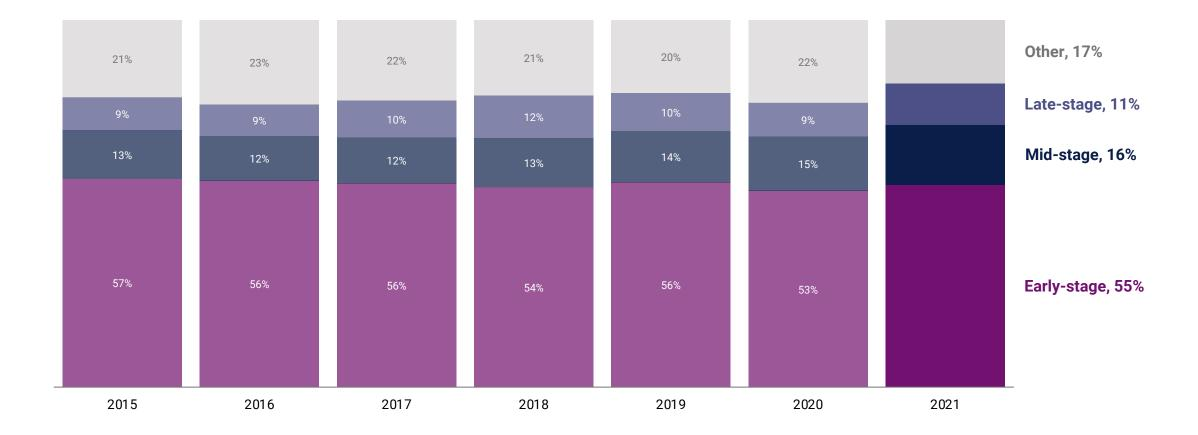
#### STATE OF VENTURE US US funding grows 107% YoY to reach \$311.2B



#### STATE OF VENTURE US US funding hits an all-time high of \$92.8B in Q4'21



#### state of venture us Early-stage deal share grows to 55% in 2021



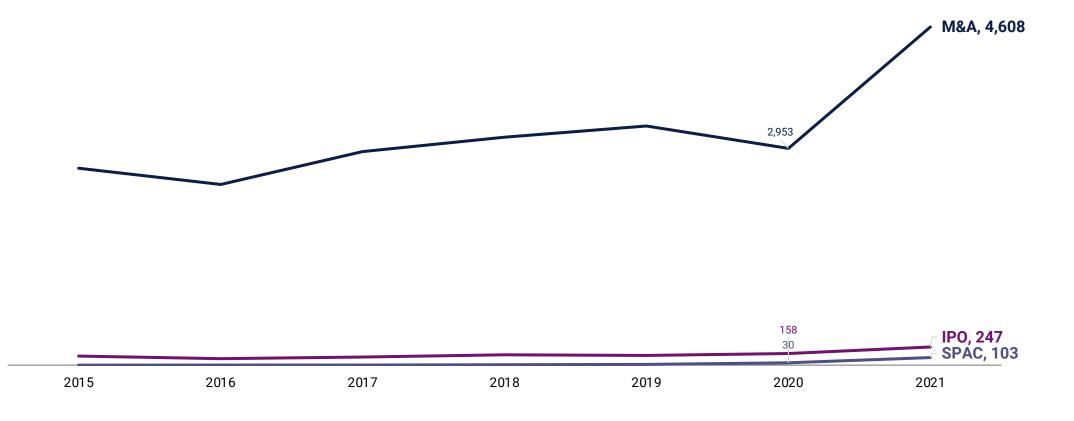
#### STATE OF VENTURE | US US: Top equity deals in Q4'21

	Company	Round Amount	<b>Round</b> Date	Round Valuation	Select Investors	Sector	<b>Industry</b> Subindustry	% of Total Funding
1	Authentic Brands Group	\$3.5B	Private equity 2021-11-22	\$12.7B	CVC Capital Partners, HPS Investment Partners	Business Products & Services	<b>Advertising, Marketing &amp; PR</b> N/A	3.8%
2	Commonwealth Fusion Systems	\$1.8B	<b>Series B</b> 2021-12-01	N/A	Tiger Global Management, Breakthrough Energy Ventures, Eni Next, Future Ventures, Hostplus	Energy & Utilities	<b>Electric</b> Nuclear	1.9%
3	Sierra Space	\$1.4B	<b>Series A</b> 2021-11-19	\$4.5B	Coatue Management, General Atlantic, Moore Strategic Ventures, AE Industrial Partners, BlackRock	Industrials	<b>Aerospace &amp;</b> Defense N/A	1.5%
4	Lacework	\$1.3B	<b>Series E</b> 2021-11-18	\$8.3B	Altimeter Capital, D1 Capital Partners, Sutter Hill Ventures, Tiger Global Management, General Catalyst	Internet	Internet Software & Services Monitoring & Security	1.4%
5	Integrity Marketing Group	\$1.2B	Private equity 2021-12-09	N/A	Silver Lake	Finance	<b>Insurance</b> Life Insurance	1.3%

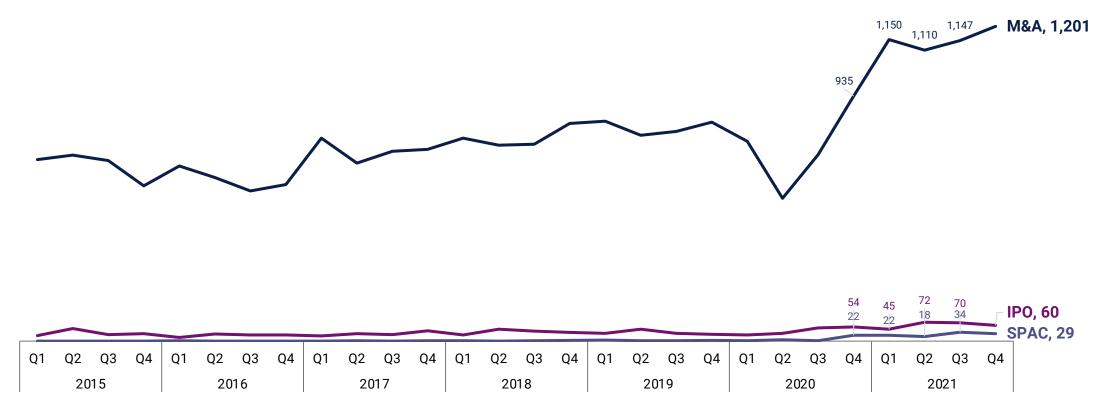
#### STATE OF VENTURE US US: Top equity deals in Q4'21

	Company	Round Amount	<b>Round</b> Date	Round Valuation	Select Investors	Sector	<b>Industry</b> Subindustry	% of Total Funding
6	Devoted Health	\$1.1B	<b>Series D</b> 2021-10-08	\$12.6B	SoftBank Group, Uprising Capital, Andreessen Horowitz, General Catalyst, Premji Invest	Healthcare	<b>Healthcare Plans</b> N/A	1.2%
7	NYDIG	\$1.0B	Growth Equity 2021-12-14	\$7.0B	WestCap Group, Bessemer Venture Partners, FinTech Collective, MassMutual, Morgan Stanley	Internet	Internet Software & Services Asset & Financial Management & Trading	1.1%
7	Thrasio	\$1.0B	<b>Series D</b> 2021-10-25	\$10.0B	Advent International, Silver Lake, Oaktree Capital Management, PEAK6 Investments, RiverPark Ventures	Business Products & Services	Consulting & Outsourcing Management & Strategy Consulting	1.1%
9	Silicon Ranch	\$838M	Private equity 2021-12-29	N/A	Mountain Group Partners, Royal Dutch Shell, TD Greystone Asset Management	Energy & Utilities	<b>Renewables</b> Solar	0.9%
10	GoodLeap	\$800M	<b>Growth Equity</b> 2021-10-13	\$12.0B	MSD Partners, BDT Capital Partners, Davidson Kempner Capital Management	Finance	<b>Lending</b> Consumer	0.9%

#### **STATE OF VENTURE US M&A, IPO, and SPAC exits all reach record totals**



## STATE OF VENTURE US M&A exits hit quarterly high in Q4'21, IPOs and SPACs down slightly QoQ



#### STATE OF VENTURE | US US: Top investors by company count in Q4'21

	Investor	Company Count	Investor Group
1	Tiger Global Management	107	Asset/investment management
2	SOSV	79	VC
3	Andreessen Horowitz	66	VC
4	Insight Partners	65	VC
5	Gaingels	58	Angel
6	Accel	51	VC
7	Coatue Management	49	Asset/investment management
8	General Catalyst	48	VC
8	Lightspeed Venture Partners	48	VC
10	Sequoia Capital	38	VC



# Silicon Valley

US | Q4 2021

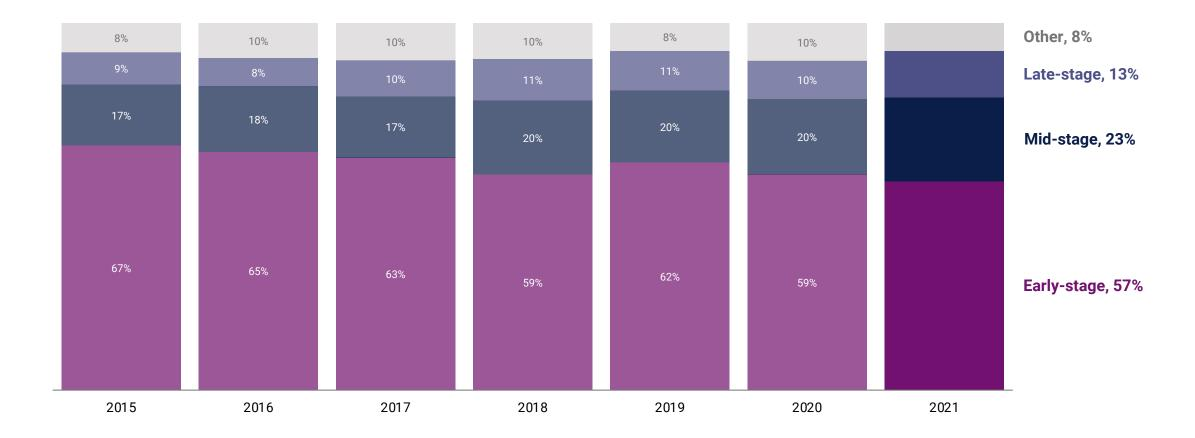


#### STATE OF VENTURE | US | SILICON VALLEY

## Silicon Valley funding reaches quarterly record total of \$29.3B in Q4'21



## Mid- and late-stage deal shares grow in 2021



#### **STATE OF VENTURE** US | SILICON VALLEY **Silicon Valley: Top equity deals in Q4'21**

	Company	Round Amount	<b>Round</b> Date	Round Valuation	Select Investors	Sector	<b>Industry</b> Subindustry	% of Total Funding
1	Lacework	\$1.3B	<b>Series E</b> 2021-11-18	\$8.3B	Altimeter Capital, D1 Capital Partners, Sutter Hill Ventures, Tiger Global Management, General Catalyst	Internet	Internet Software & Services Monitoring & Security	4.4%
2	Airtable	\$735M	<b>Series F</b> 2021-12-13	\$11.7B	XN Exponent Holdings, Benchmark, Caffeinated Capital, Coatue Management, D1 Capital Partners	Internet	<b>Internet Software &amp; Services</b> Database Management	2.5%
3	Forte Labs	\$725M	<b>Series B</b> 2021-11-12	N/A	Kora Management, Sea Capital, Andreessen Horowitz, Animoca Brands, Big Bets	Internet	Internet Software & Services Gaming	2.5%
4	Nuro	\$600M	<b>Series D</b> 2021-11-02	\$8.6B	Tiger Global Management, Baillie Gifford & Co., Fidelity Investments, Gaorong Capital, SoftBank Group	Industrials	Machinery & Equipment Robotics	2.1%
5	Impossible Foods	\$500M	<b>Series H</b> 2021-11-23	N/A	Mirae Asset Global Investments	Food & Beverages	Meat, Fish, Seafood & Alternative Proteins N/A	1.7%



US | Q4 2021



#### **STATE OF VENTURE** US NEW YORK **Funding increases 35% QoQ in Q4'21**

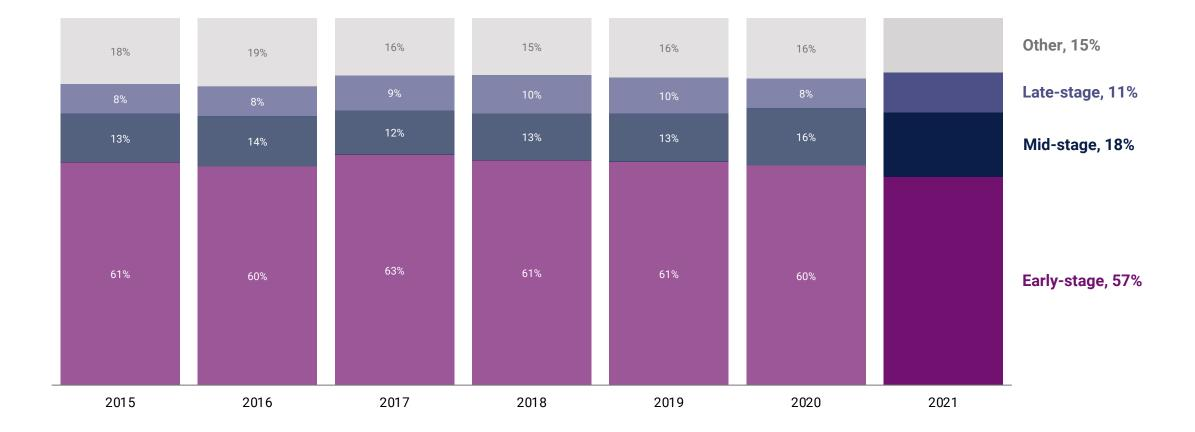


**CB**INSIGHTS

145


#### STATE OF VENTURE | US | NEW YORK

Mid- and late-stage deal shares grow while early-stage deal share shrinks



	Company	Round Amount	<b>Round</b> Date	Round Valuation	Select Investors	Sector	<b>Industry</b> Subindustry	% of Total Funding
1	Authentic Brands Group	\$3.5B	Private equity 2021-11-22	\$12.7B	CVC Capital Partners, HPS Investment Partners	Business Products & Services	<b>Advertising, Marketing &amp; PR</b> N/A	19.3%
2	NYDIG	\$1.0B	<b>Growth Equity</b> 2021-12-14	\$7.0B	WestCap Group, Bessemer Venture Partners, FinTech Collective, MassMutual, Morgan Stanley	Internet	<b>Internet Software &amp; Services</b> Asset & Financial Management & Trading	5.5%
3	Better.com	\$750M	Series F 2021-12-03	N/A	Aurora Acquisition, SoftBank Group	Internet	Internet Software & Services Accounting & Finance	4.1%
4	YipitData	\$475M	Series E 2021-12-06	\$1.0B	The Carlyle Group	Internet	<b>Internet Software &amp; Services</b> Information Providers & Portals	2.6%
5	Socure	\$450M	<b>Series E</b> 2021-11-09	\$4.5B	Bain Capital, Tiger Global Management, Commerce Ventures, Scale Venture Partners, Sorenson Ventures	Internet	Internet Software & Services Monitoring & Security	2.5%







# Los Angeles

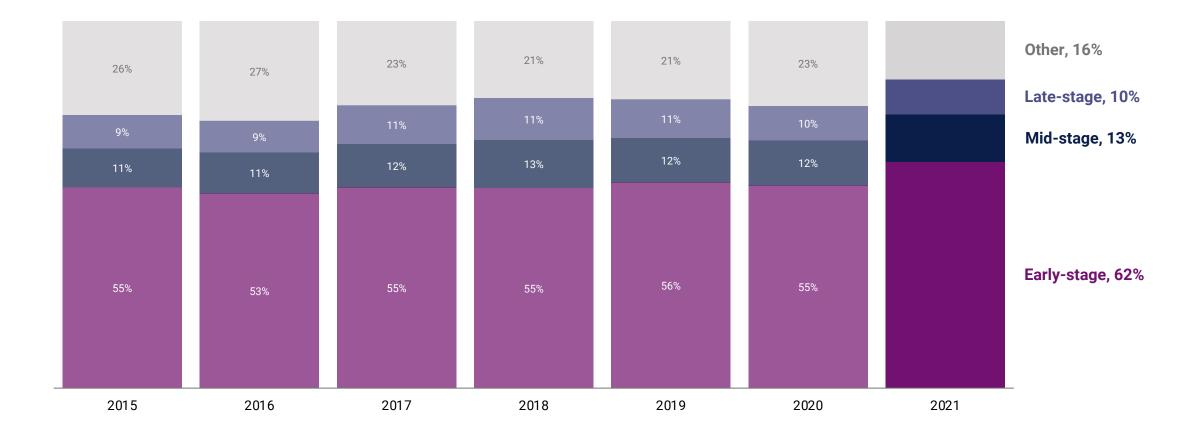
US | Q4 2021

#### STATE OF VENTURE | US | LOS ANGELES

## Deals drop while funding stays flat QoQ in Q4'21




## **STATE OF VENTURE** US | LOS ANGELES **Early-stage deal share hits new high**



## Los Angeles: Top equity deals in Q4'21

	Company	Round Amount	<b>Round</b> Date	Round Valuation	Select Investors	Sector	<b>Industry</b> Subindustry	% of Total Funding
1	Orca Security	\$340M	<b>Series C</b> 2021-10-05	\$1.8B	Temasek, GGV Capital, Redpoint Ventures, CapitalG, ICONIQ Capital	Internet	Internet Software & Services Monitoring & Security	5.9%
2	SpaceX	\$337M	Undisclosed 2021-12-04	N/A	Oman Investment Authority	Industrials	<b>Aerospace &amp; Defense</b> N/A	5.9%
3	Aspiration	\$315M	Private equity 2021-12-15	N/A	Oaktree Capital Management, Steve Ballmer	Internet	Internet Software & Services Accounting & Finance	5.5%
4	Cerebral	\$300M	<b>Series C</b> 2021-12-08	\$4.8B	SoftBank Group, Access Industries, Artis Ventures, WestCap Group, Prysm Capital	Healthcare	Medical Facilities & Services Medical Practice Management & Services	5.2%
5	VideoAmp	\$275M	<b>Series F</b> 2021-10-21	\$1.4B	Ankona Capital, D1 Capital Partners, EPIQ Capital Group, Spruce House Investment Management, Tiger Global Management	Internet	Internet Software & Services Advertising, Sales & Marketing	4.8%



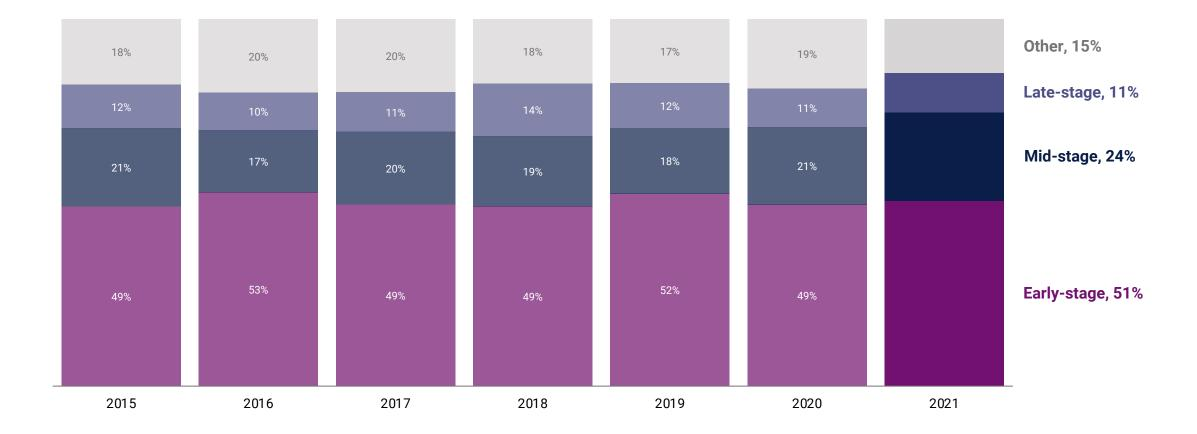


US | Q4 2021

## STATE OF VENTURE US | BOSTON Deals and dollars rise QoQ in Q4'21




# **Early- and mid-stage deal shares increase YoY**



## **STATE OF VENTURE** US BOSTON **Boston: Top equity deals in Q4'21**

	Company	Round Amount	<b>Round</b> Date	Round Valuation	Select Investors	Sector	<b>Industry</b> Subindustry	% of Total Funding
1	Commonwealth Fusion Systems	\$1.8B	Series B 2021-12-01	N/A	Tiger Global Management, Breakthrough Energy Ventures, Eni Next, Future Ventures, Hostplus	Energy & Utilities	<b>Electric</b> Nuclear	20.2%
2	Thrasio	\$1.0B	<b>Series D</b> 2021-10-25	\$10.0B	Advent International, Silver Lake, Oaktree Capital Management, PEAK6 Investments, RiverPark Ventures	Business Products & Services	Consulting & Outsourcing Management & Strategy Consulting	11.2%
3	Neumora Therapeutics	\$500M	<b>Series A</b> 2021-10-07	N/A	ARCH Venture Partners, Amgen	Healthcare	<b>Drug Development</b> N/A	5.6%
4	Generate Biomedicines	\$370M	<b>Series B</b> 2021-11-18	N/A	ARCH Venture Partners, Abu Dhabi Investment Authority, Alaska Permanent Fund, Altitude Life Science Ventures, Flagship Pioneering	Healthcare	<b>Biotechnology</b> N/A	4.1%
5	Cardurion Pharmaceuticals	\$300M	<b>Series B</b> 2021-10-28	N/A	Bain Capital, Polaris Partners, Takeda Pharmaceutical	Healthcare	<b>Biotechnology</b> N/A	3.4%





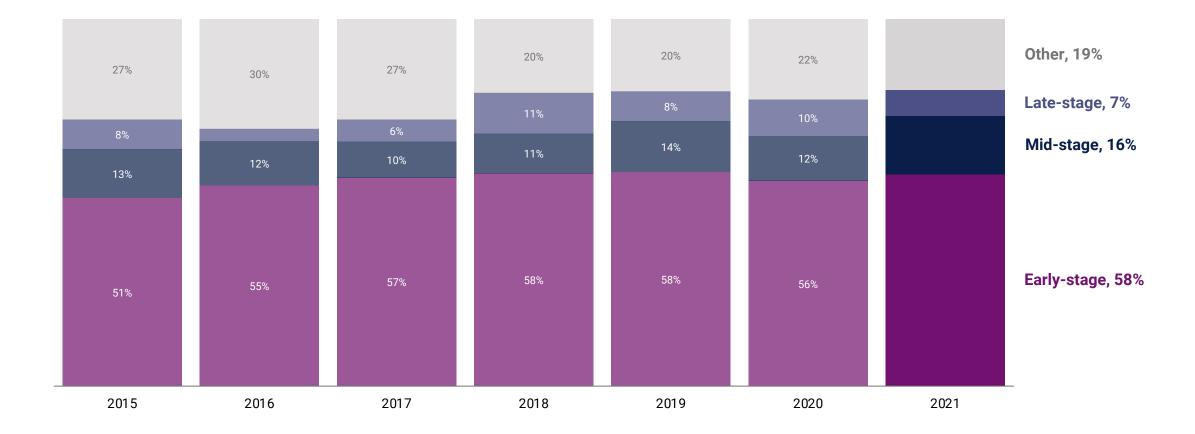


US | Q4 2021

## **STATE OF VENTURE | US | SEATTLE Funding increases 79% while deals drop QoQ in Q4'21**




## STATE OF VENTURE US | SEATTLE Mid-stage deal share sees most growth in 2021



## **State of venture** | US | SEATTLE **Seattle: Top equity deals in Q4'21**

	Company	Round Amount		Round Valuation	Select Investors	Sector	<b>Industry</b> Subindustry	% of Total Funding
1	Helion Energy	\$500M	<b>Series E</b> 2021-11-05	N/A	Sam Altman, Mithril Capital Management, Capricorn Investment Group, Dustin Moskovitz	Energy & Utilities	<b>Electric</b> Nuclear	19.9%
2	Chronosphere	\$200M	<b>Series C</b> 2021-10-07	\$1.0B	General Atlantic, Greylock Partners, Lux Capital, Addition, Founders Fund	Internet	Internet Software & Services Monitoring & Security	8.0%
3	Rad Power Bikes	\$154M	<b>Series D</b> 2021-10-28	N/A	Fidelity Investments, Durable Capital Partners, Morgan Stanley, T. Rowe Price, The Rise Fund	Consumer Products & Services	Consumer Electronics N/A	6.1%
4	Pure Watercraft	\$150M	Corporate Minority 2021-11-22	\$600M	General Motors	Electronics	Electrical Product Distribution Power Generation & Storage	6.0%
5	Rec Room	\$145M	<b>Series E</b> 2021-12-20	\$3.5B	Coatue Management, Index Ventures, Sequoia Capital, Madrona Venture Group	Internet	Internet Software & Services Gaming	5.8%



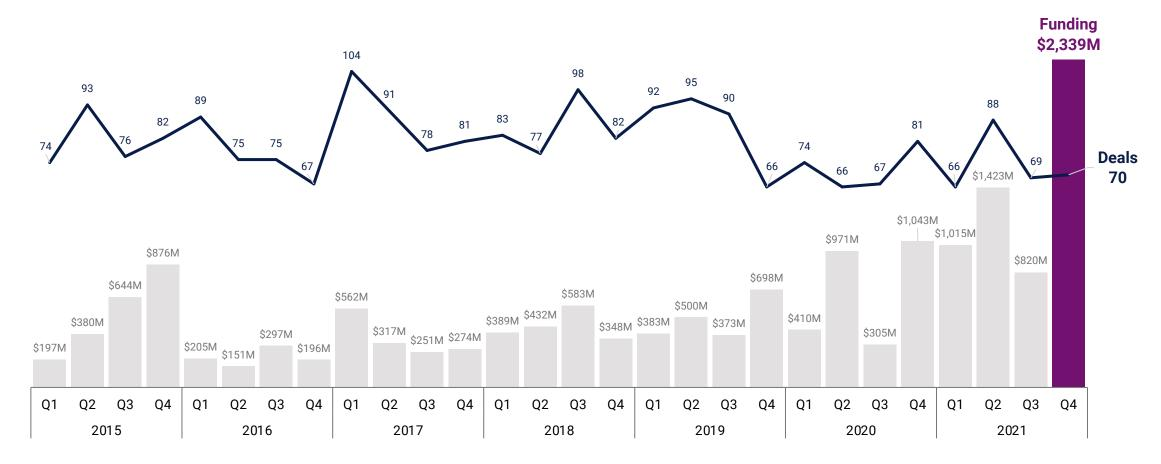


# Denver

US | Q4 2021

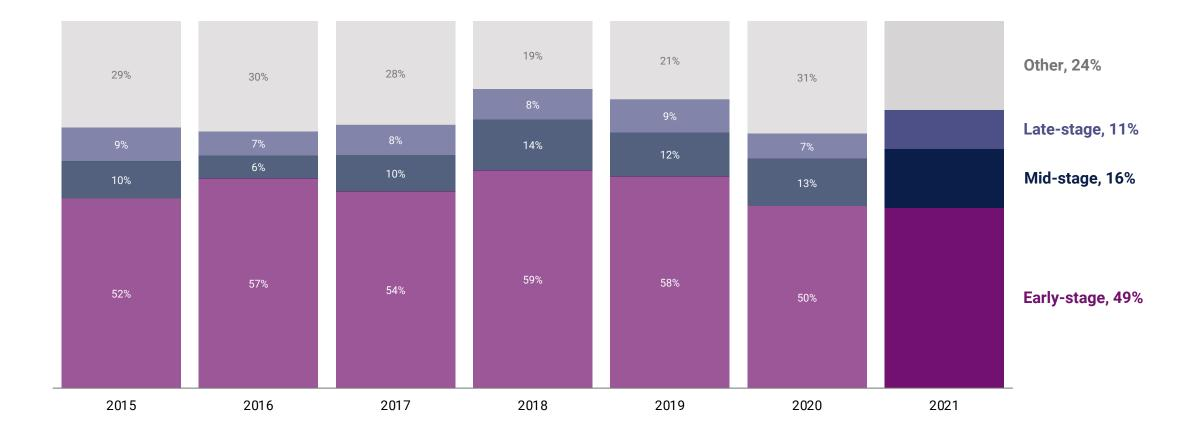
#### **STATE OF VENTURE** | US | DENVER

## Funding rises 185% QoQ to reach record high in Q4'21



#### **STATE OF VENTURE** | US | DENVER


## Early-stage deal share continues to fall in 2021



## **STATE OF VENTURE** US | DENVER **Denver: Top equity deals in Q4'21**

	Company	Round Amount	<b>Round</b> Date	Round Valuation	Select Investors	Sector	<b>Industry</b> Subindustry	% of Total Funding
1	Sierra Space	\$1.4B	<b>Series A</b> 2021-11-19	\$4.5B	Coatue Management, General Atlantic, Moore Strategic Ventures, AE Industrial Partners, BlackRock	Industrials	Aerospace & Defense N/A	59.9%
2	Veho	\$125M	<b>Series A</b> 2021-12-21	\$1.0B	General Catalyst, Bling Capital, Construct Capital, Fontinalis Partners, Industry Ventures	Mobile & Telecommunications	Mobile Software & Services Supply Chain & Logistics	5.3%
3	SonderMind	\$92M	<b>Series C</b> 2021-10-05	N/A	General Catalyst, Drive Capital, Kickstart Fund	Internet	Internet Software & Services Healthcare	3.9%
4	Bolder Industries	\$80M	<b>Series A</b> 2021-10-06	N/A	Aravaipa Ventures, CIM Group	Industrials	<b>Basic Materials</b> Specialty Chemicals	3.4%
5	AgentSync	\$75M	<b>Series B</b> 2021-12-07	\$1.2B	Valor Equity Partners, Craft Ventures, Anthemis, Atreides Management, Tiger Global Management	Internet	Internet Software & Services Compliance	3.2%







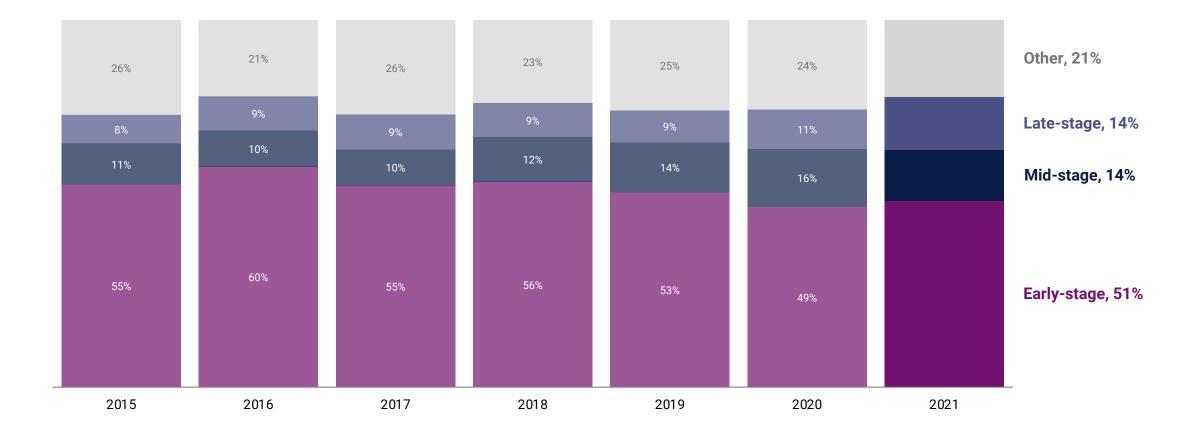
# DC

US | Q4 2021

## **STATE OF VENTURE | US | DC Funding hits \$1.6B in Q4'21, deals reach new quarterly record**



# **Early-stage deal share rebounds to hit 51%**



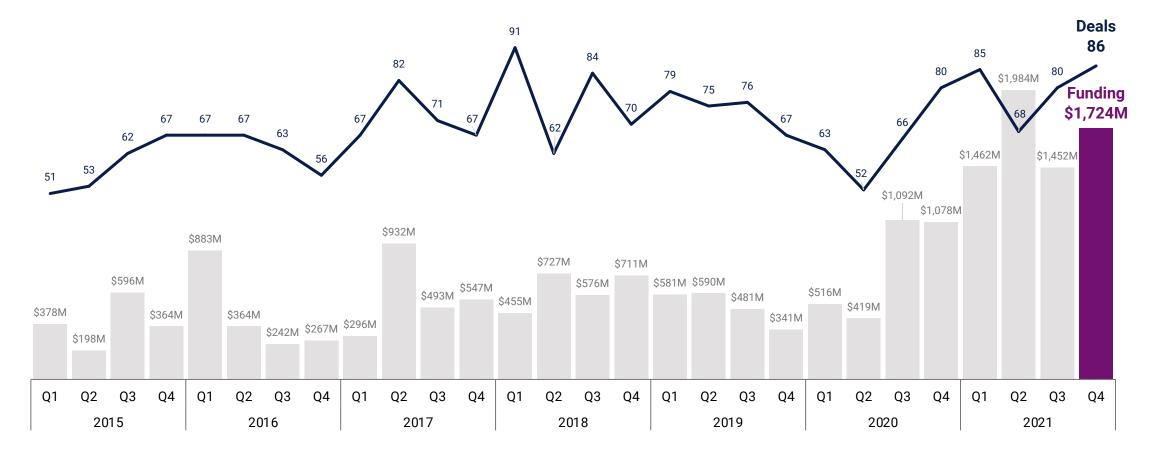
## **STATE OF VENTURE** US DC **DC: Top equity deals in Q4'21**

	Company	Round Amount	<b>Round</b> Date	Round Valuation	Select Investors	Sector	<b>Industry</b> Subindustry	% of Total Funding
1	Robotic Research	\$228M	<b>Series A</b> 2021-10-27	N/A	Enlightenment Capital, SoftBank Group, Crescent Cove Capital Management, Henry Crown and Company, Luminar Technologies	Industrials	Machinery & Equipment Robotics	14.4%
2	Dragos	\$200M	<b>Series D</b> 2021-10-28	\$1.7B	BlackRock, Koch Disruptive Technologies, AllegisCyber Capital, Canaan Partners, DataTribe	Internet	Internet Software & Services Monitoring & Security	12.6%
3	HawkEye360	\$145M	<b>Series D</b> 2021-11-08	N/A	Insight Partners, Seraphim Capital, Adage Capital Management, Advance, NightDragon	Industrials	<b>Aerospace &amp; Defense</b> N/A	9.2%
4	Expel	\$140M	<b>Series E</b> 2021-11-18	\$1.0B	CapitalG, Paladin Capital Group, Index Ventures, Greycroft, Scale Venture Partners	Software (non-internet/mobile)	<b>Security Software</b> N/A	8.9%
5	PowerUp Technology	\$125M	Undisclosed 2021-12-29	N/A	N/A	Internet	Internet Software & Services Asset & Financial Management & Trading	7.9%

# Chicago

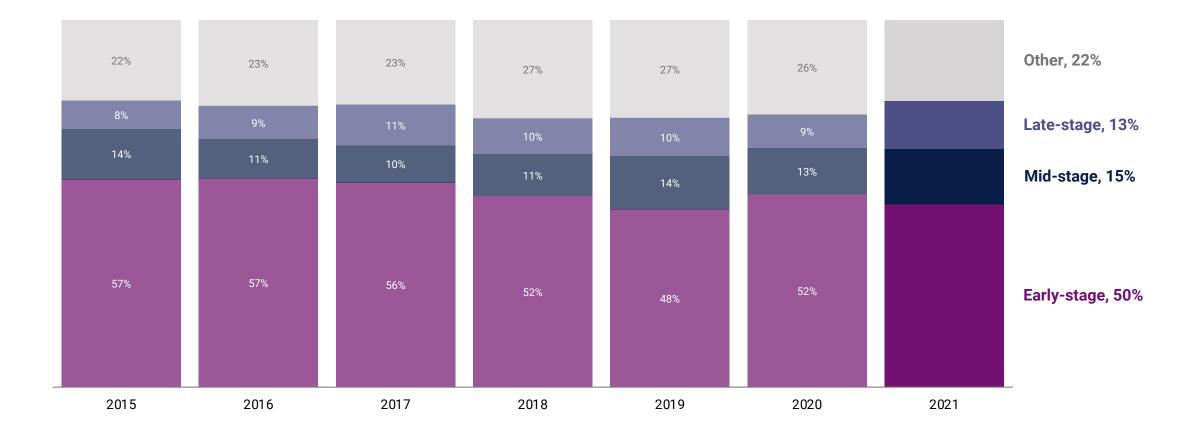
US | Q4 2021

# **Funding hits \$1.7B in Q4'21, rebounding after a dip last quarter**



#### STATE OF VENTURE | US | CHICAGO

## Mid- and late-stage deal shares grow as early-stage deal share falls



## state of venture US CHICAGO Chicago: Top equity deals in Q4'21

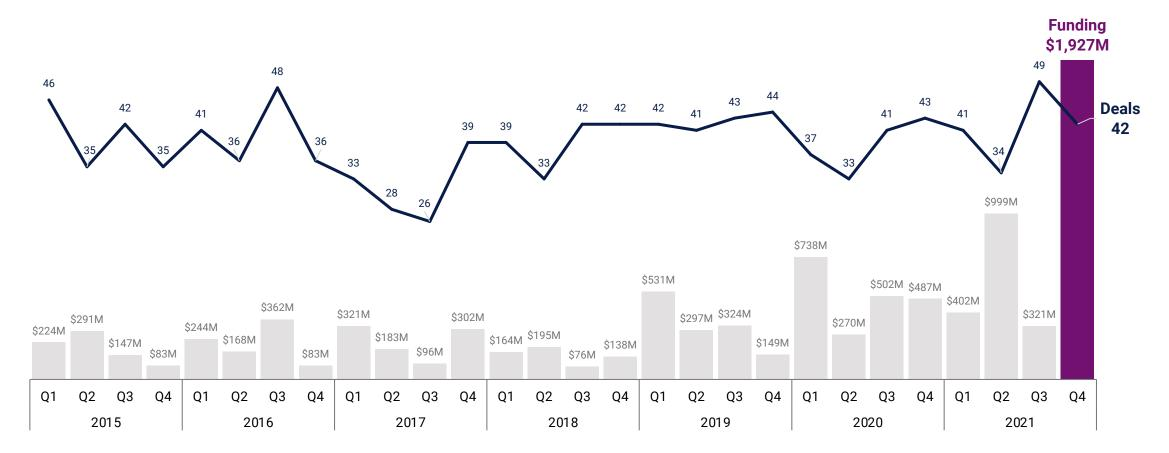
	Company	Round Amount	<b>Round</b> Date	Round Valuation	Select Investors	Sector	<b>Industry</b> Subindustry	% of Total Funding
1	Heyday	\$555M	<b>Series C</b> 2021-11-16	\$1.0B	Premji Invest, The Raine Group, General Catalyst, Khosla Ventures, Victory Park Capital	Internet	<b>E-commerce</b> E-commerce Enablement	32.2%
2	Interfirst	\$175M	<b>Corporate Minority</b> 2021-10-13	N/A	StoicLane, MFA Financial, Oaktree Capital Management	Internet	Internet Software & Services Accounting & Finance	10.2%
3	AUTO SAAS HOLDINGS	\$153M	Venture Capital 2021-10-18	N/A	Norwest Venture Partners	Internet	<b>Stealth Mode</b> N/A	8.8%
4	Halo Investing	\$100M	<b>Series C</b> 2021-10-12	N/A	Owl Capital, Allianz Life Ventures, William Blair & Company, Abu Dhabi Catalyst Partners, Alumni Ventures Group	Internet	Internet Software & Services Asset & Financial Management & Trading	5.8%
5	Tegus	\$90M	<b>Series B</b> 2021-11-29	N/A	Oberndorf Enterprises, Willoughby Capital Management	Internet	Internet Software & Services Information Providers & Portals	5.2%



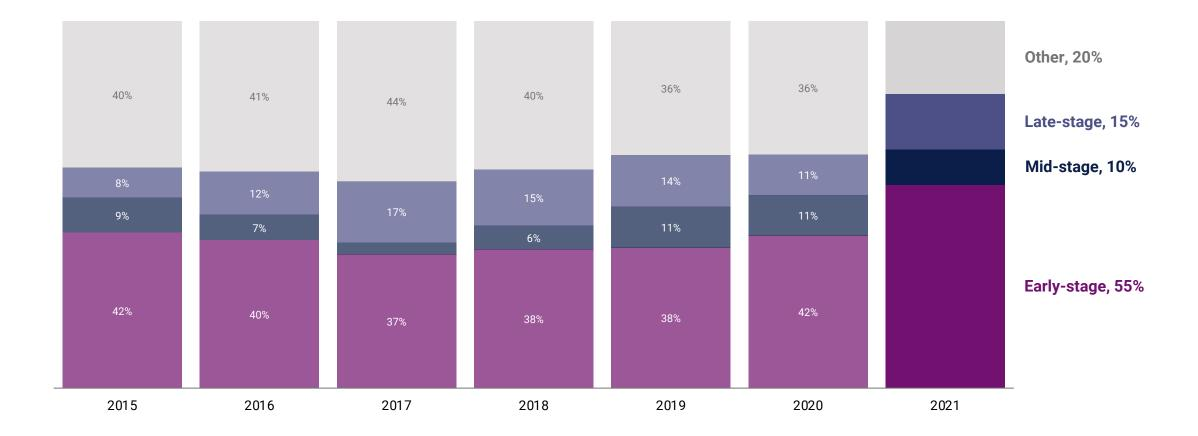


US | Q4 2021

## **STATE OF VENTURE | US | DALLAS Funding jumps 500% while deal count drops QoQ in Q4'21**




## STATE OF VENTURE US | DALLAS Early-stage deal share rises above 50% for the first time in 2021




## state of venture | US | DALLAS Dallas: Top equity deals in Q4'21

	Company	Round Amount	<b>Round</b> Date	Round Valuation	Select Investors	Sector	<b>Industry</b> Subindustry	% of Total Funding
1	Integrity Marketing Group	\$1.2B	Private equity 2021-12-09	N/A	Silver Lake	Finance	<b>Insurance</b> Life Insurance	62.3%
2	LTK	\$300M	Series B 2021-11-22	\$2.0B	SoftBank Group	Mobile & Telecommunications	<b>Mobile Software &amp;</b> <b>Services</b> Advertising, Sales & Marketing	15.6%
3	Fundbox	\$100M	<b>Series D</b> 2021-11-30	\$1.1B	HOOPP, Allianz X, Khosla Ventures, BNY Mellon, The Private Shares Fund	Internet	Internet Software & Services Accounting & Finance	5.2%
4	TrueNorth	\$50M	<b>Series B</b> 2021-12-08	N/A	Lachy Groom, Sam Altman, Jack Altman, 137 Ventures, Fifth Down Capital	Software (non-internet/mobile)	Supply Chain & Logistics Software N/A	2.6%
5	Solutions by Text	\$35M	<b>Growth Equity</b> 2021-11-30	N/A	Edison Partners, Stifel Financial	Business Products & Services	Consulting & Outsourcing N/A	1.8%

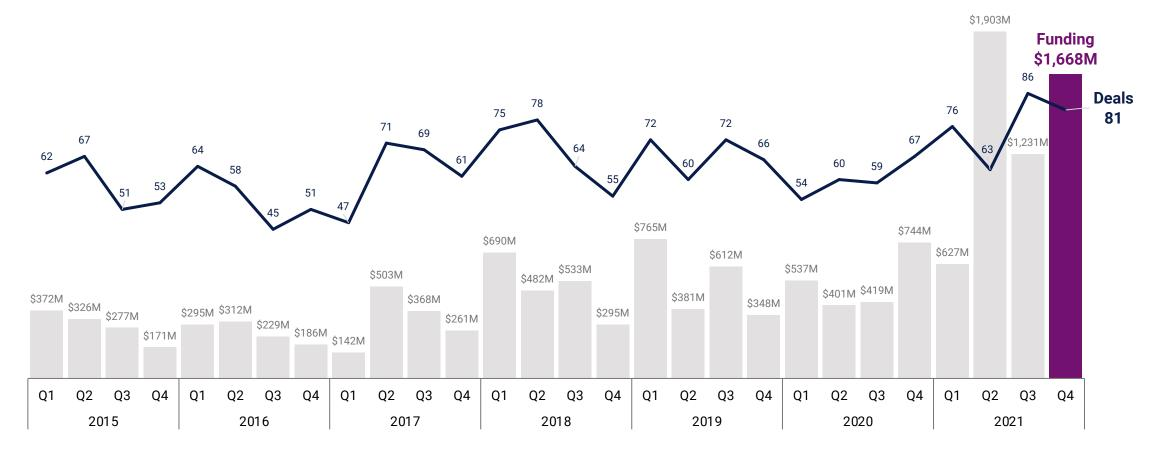






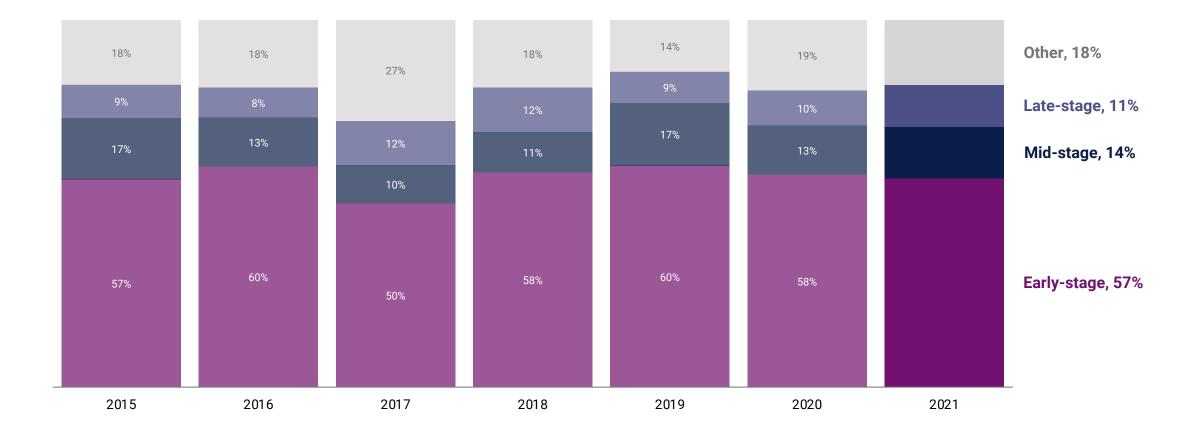
US | Q4 2021

## **Funding rebounds in Q4'21 to reach \$1.7B**



#### **STATE OF VENTURE** | US | AUSTIN

## Mid- and late-stage deal shares inch up to 14% and 11%, respectively



## **STATE OF VENTURE** US AUSTIN **Austin: Top equity deals in Q4'21**

	Company	Round Amount	<b>Round</b> Date	Round Valuation	Select Investors	Sector	<b>Industry</b> Subindustry	% of Total Funding
1	Invicti Security	\$625M	<b>Growth Equity</b> 2021-10-20	N/A	Summit Partners	Internet	Internet Software & Services Monitoring & Security	37.5%
2	ZenBusiness	\$200M	<b>Series C</b> 2021-11-09	\$1.7B	Oak HC/FT Partners, Cathay Innovation, Geekdom Fund, Greycroft, SoftBank Group	Internet	Internet Software & Services Business Intelligence, Analytics & Performance Mgmt	12.0%
3	Restore Hyper Wellness	\$140M	<b>Growth Equity</b> 2021-12-14	\$500M	General Atlantic	Consumer Products & Services	Health & Wellness (non- internet/mobile) N/A	8.4%
4	Royal	\$55M	<b>Series A</b> 2021-11-22	N/A	Andreessen Horowitz, Paradigm, Coinbase Ventures, Chainsmokers, Kyrre Gorvell-Dahll	Internet	<b>E-commerce</b> Marketplace	3.3%
5	Profound Commerce	\$53M	Private equity 2021-10-13	N/A	Atalaya Capital Management	Internet	<b>E-commerce</b> N/A	3.2%



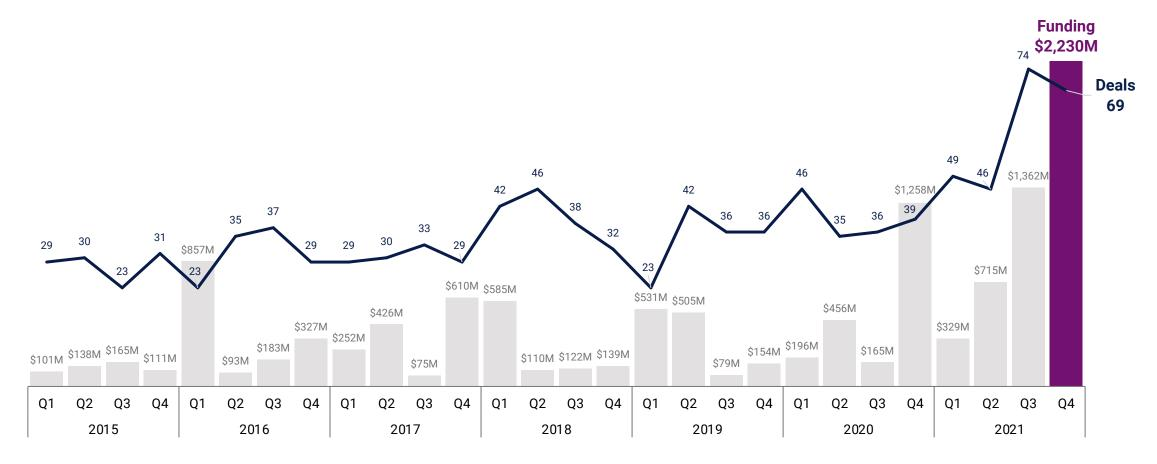




US | Q4 2021

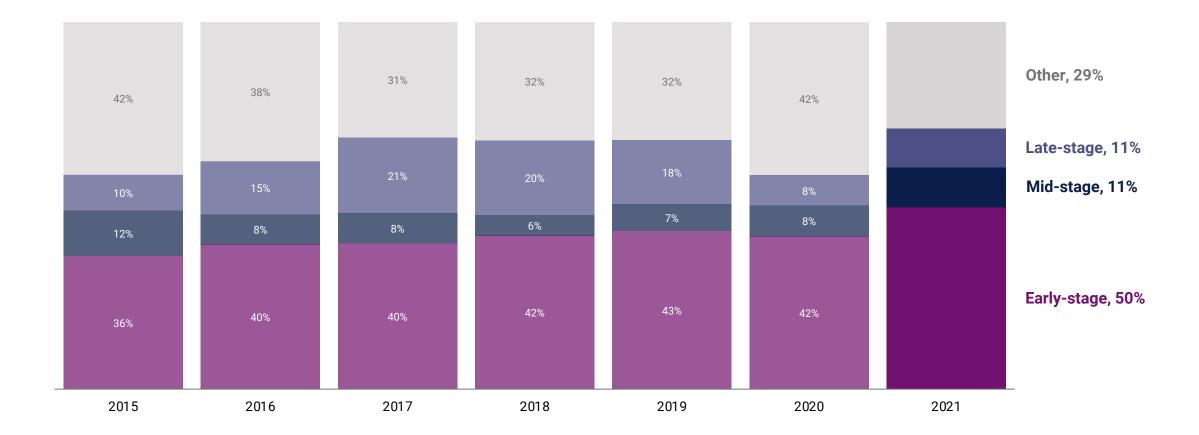
#### STATE OF VENTURE | US | MIAMI

### Despite drop in deals, funding increases QoQ to hit \$2.2B in Q4'21



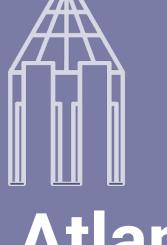
#### STATE OF VENTURE | US | MIAMI

### Early-stage deal share rises to reach 50% for the first time



#### state of venture US MIAMI Miami: Top equity deals in Q4'21

	Company	Round Amount		Round Valuation	Select Investors	Sector	<b>Industry</b> Subindustry	% of Total Funding
1	MoonPay	\$555M	<b>Series A</b> 2021-11-22	\$3.4B	Coatue Management, Tiger Global Management, New Enterprise Associates, Blossom Capital, Paradigm	Internet	<b>Internet Software &amp; Services</b> Asset & Financial Management & Trading	24.9%
2	Magic Leap	\$500M	<b>Series F</b> 2021-10-11	\$2.0B	N/A	Software (non- internet/mobile)	Scientific, Engineering Software N/A	22.4%
3	Enhance Health	\$150M	Private equity 2021-11-05	N/A	Bain Capital	Finance	<b>Insurance</b> Health Insurance	6.7%
3	Рара	\$150M	<b>Series D</b> 2021-11-04	\$1.4B	SoftBank Group, Canaan Partners, Initialized Capital, Tiger Global Management, Seven Seven Six	Mobile & Telecommunications	<b>Mobile Software &amp; Services</b> Health & Wellness	6.7%
5	HealthCare.com	\$130M	Undisclosed 2021-12-13	N/A	N/A	Internet	<b>E-commerce</b> Comparison Shopping	5.8%



# Atlanta

US | Q4 2021

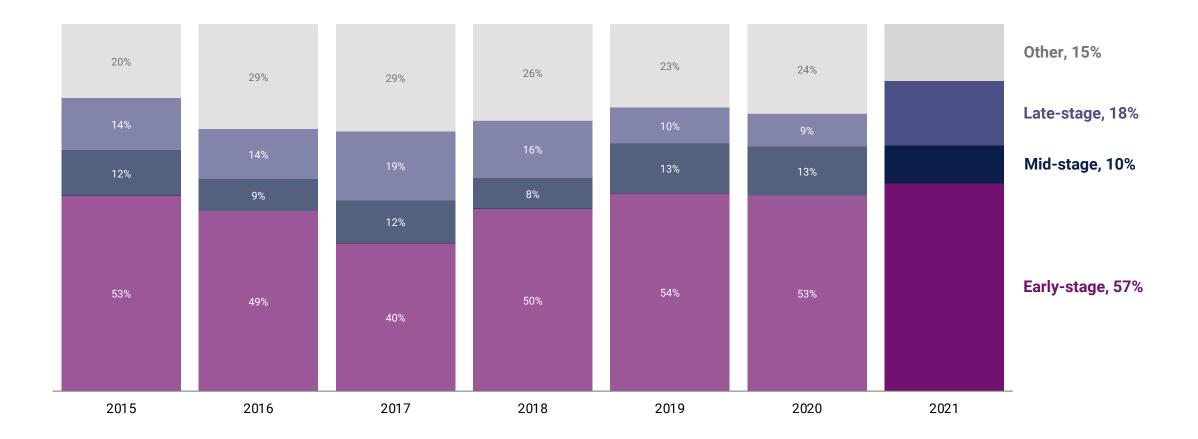
#### STATE OF VENTURE | US | ATLANTA

### Funding continues to drop QoQ while deal count hits new high in Q4'21



#### STATE OF VENTURE | US | ATLANTA

## Late-stage deal share rises to reach 18%



#### **STATE OF VENTURE** US ATLANTA **Atlanta: Top equity deals in Q4'21**

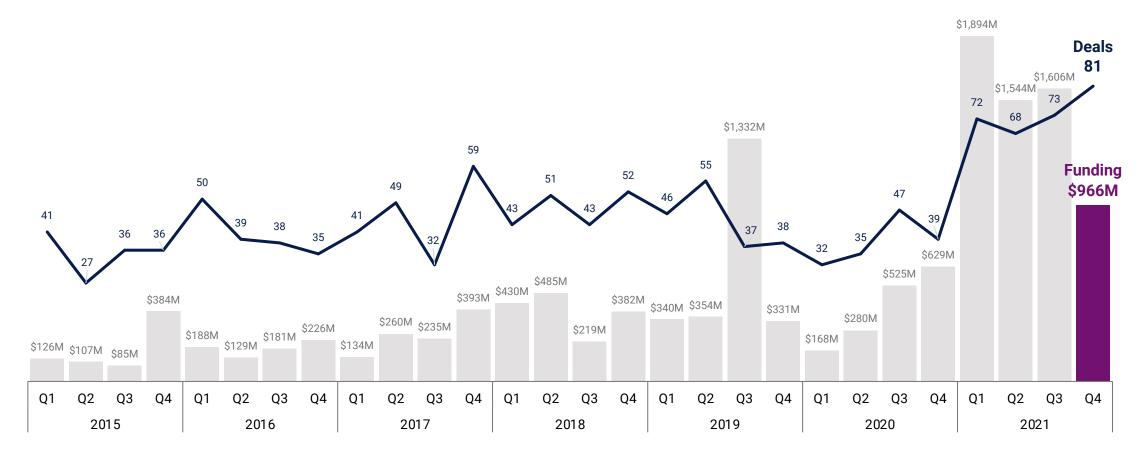
	Company	Round Amount		Round Valuation	Select Investors	Sector	<b>Industry</b> Subindustry	% of Total Funding
1	Antios Therapeutics	\$75M	<b>Series B</b> 2021-11-03	N/A	EPIQ Capital Group, GordonMD Global Investments, Adage Capital Management, Aisling Capital, Altium Capital	Healthcare	<b>Drug Development</b> N/A	14.6%
1	Reibus International	\$75M	<b>Series B</b> 2021-11-30	\$750M	SoftBank Group	Internet	<b>E-commerce</b> B2B Commerce	14.6%
3	IRONSCALES	\$64M	<b>Series C</b> 2021-12-07	N/A	PSG, Jump Capital, K1 Capital	Internet	Internet Software & Services Monitoring & Security	12.5%
4	Parallel	\$43M	<b>Convertible Note</b> 2021-10-04	N/A	N/A	Healthcare	<b>Pharmaceuticals / Drugs</b> N/A	8.4%
5	cove.tool	\$30M	<b>Series B</b> 2021-12-17	N/A	Coatue Management, Footprint Coalition Ventures, Knoll Ventures, Mucker Capital, Urban.us	Software (non- internet/mobile)	<b>Green/Environmental Software</b> N/A	5.8%

# 「「「「「「「」 「「」「「」 Philadelphia

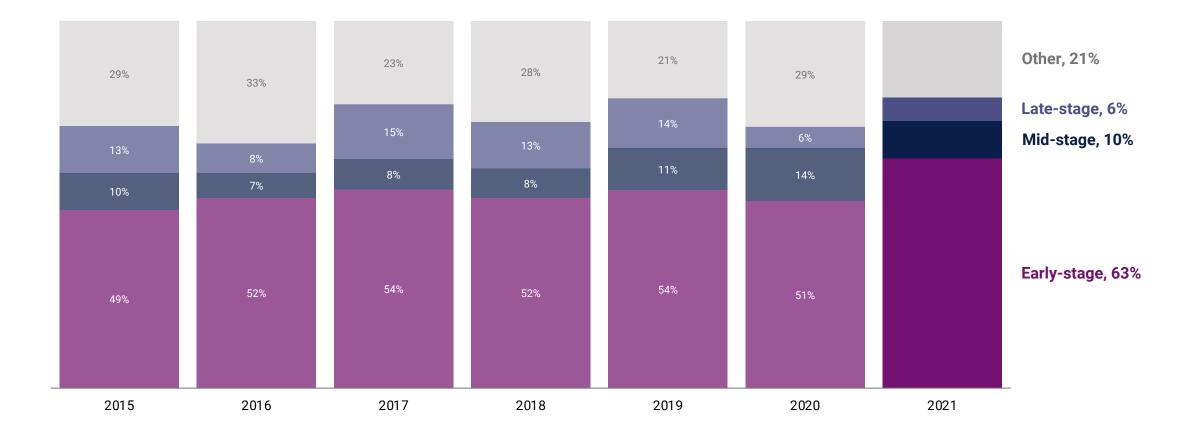
US | Q4 2021

#### STATE OF VENTURE | US | PHILADELPHIA

### Funding drops QoQ while deals reach record high in Q4'21



## Early-stage deal share surpasses 60% for the first time



#### state of venture | US | PHILADELPHIA Philadelphia: Top equity deals in Q4'21

	Company	Round Amount	<b>Round</b> Date	Round Valuation	Select Investors	Sector	<b>Industry</b> Subindustry	% of Total Funding
1	WatchBox	\$165M	Undisclosed 2021-11-23	N/A	Spruce House Investment Management, The Radcliff Companies, CMIA Capital Partners	Internet	<b>E-commerce</b> Jewelry	17.1%
2	Makatuu	\$154M	Undisclosed 2021-11-05	N/A	N/A	Internet	<b>Stealth Mode</b> N/A	15.9%
3	Rhodium	\$87M	Undisclosed 2021-10-22	N/A	N/A	Internet	Internet Software & Services Asset & Financial Management & Trading	9.0%
4	Crossbeam	\$76M	<b>Series C</b> 2021-10-26	N/A	Andreessen Horowitz, Redpoint Ventures, First Round Capital, FirstMark Capital, Okta Ventures	Internet	<b>Internet Software &amp; Services</b> Business Intelligence, Analytics & Performance Mgmt	7.9%
5	Patina	\$57M	<b>Series A</b> 2021-10-26	N/A	Andreessen Horowitz, Google Ventures, F- Prime Capital, Rock Springs Capital, Viking Global Investors	Internet	Internet Software & Services Healthcare	5.9%



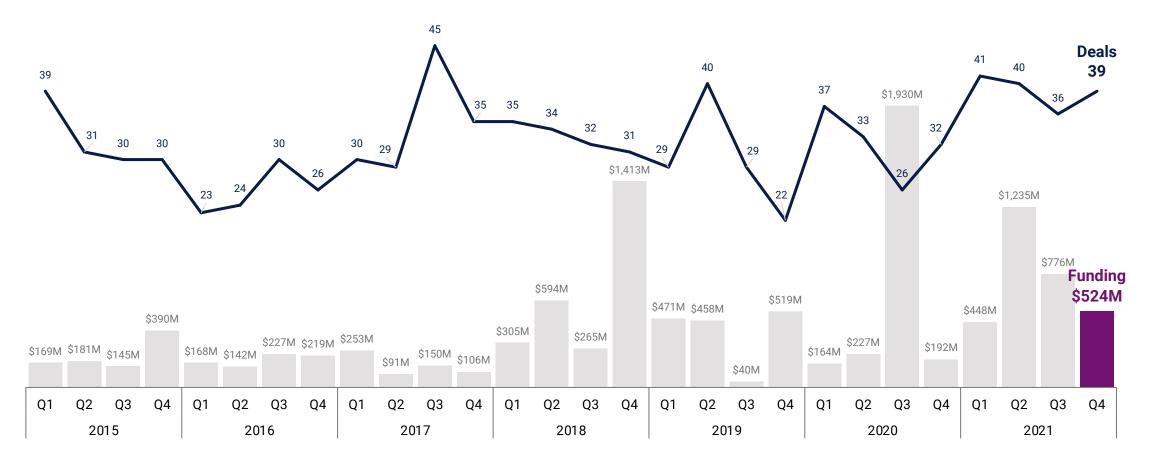




US | Q4 2021

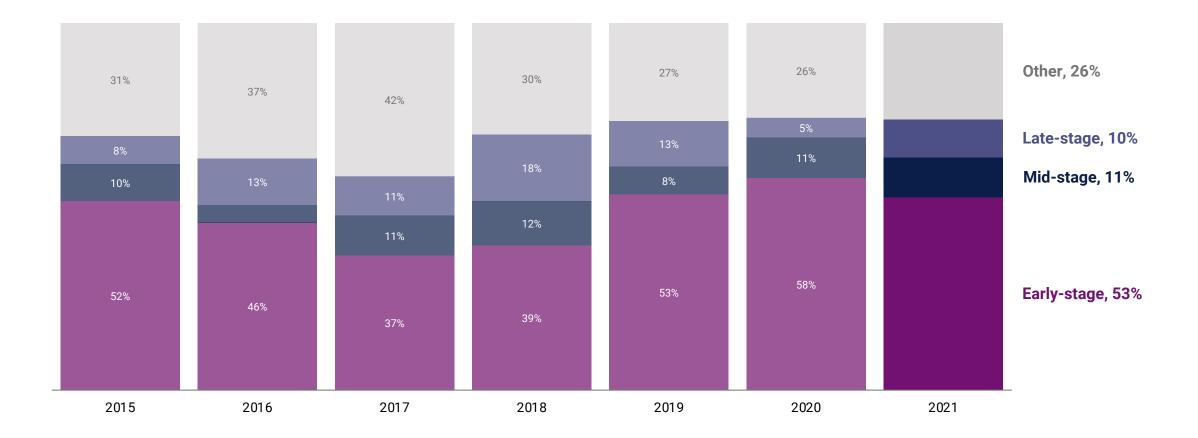
#### STATE OF VENTURE | US | RALEIGH

### Funding continues to drop QoQ in Q4'21



#### STATE OF VENTURE | US | RALEIGH


## Late-stage deal share jumps to 10%



#### state of venture US | RALEIGH Raleigh: Top equity deals in Q4'21

	Company	Round Amount	<b>Round</b> Date	Round Valuation	Select Investors	Sector	<b>Industry</b> Subindustry	% of Total Funding
1	CData Software	\$140M	<b>Series B</b> 2021-12-16	N/A	Updata Partners	Software (non-internet/mobile)	<b>Application &amp; Data</b> Integration Software N/A	26.7%
2	ServiceTrade	\$85M	Growth Equity 2021-12-06	N/A	JMI Equity, Bull City Venture Partners, Frontier Growth	Mobile & Telecommunications	<b>Mobile Software &amp;</b> <b>Services</b> Business Intelligence, Analytics & Performance Mgmt	16.2%
3	Well	\$70M	Series B 2021-12-17	N/A	Valeas Capital Partners, General Catalyst, Hellman & Friedman	Internet	Internet Software & Services Health & Wellness	13.4%
4	Tune Therapeutics	\$40M	Seed VC 2021-12-02	N/A	New Enterprise Associates, Hatteras Venture Partners, Mission BioCapital, Emerson Collective	Healthcare	<b>Biotechnology</b> N/A	7.6%
5	Medicom Technologies	\$22M	<b>Series B</b> 2021-11-18	N/A	Oval Park Capital, Cone Health, Grayhawk Capital, Vocap Investment Partners	Internet	Internet Software & Services Healthcare	4.2%



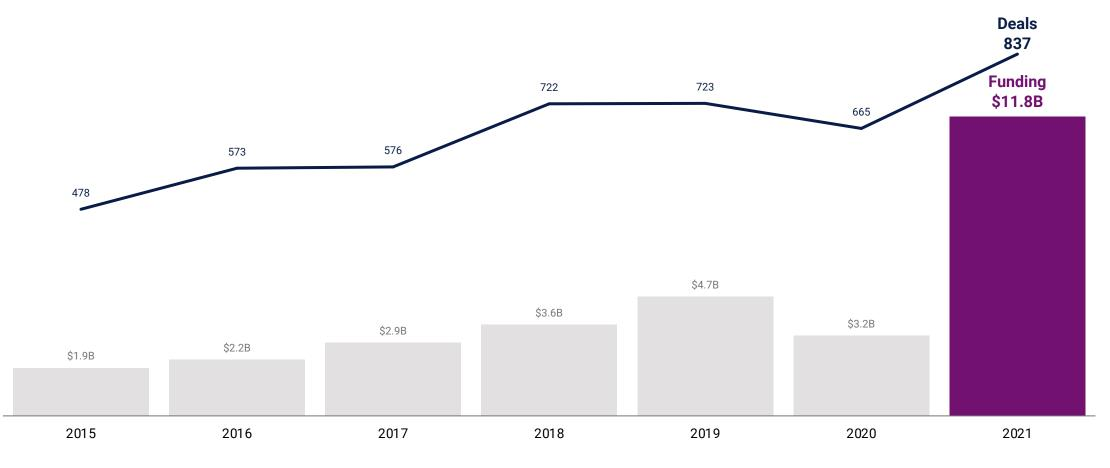




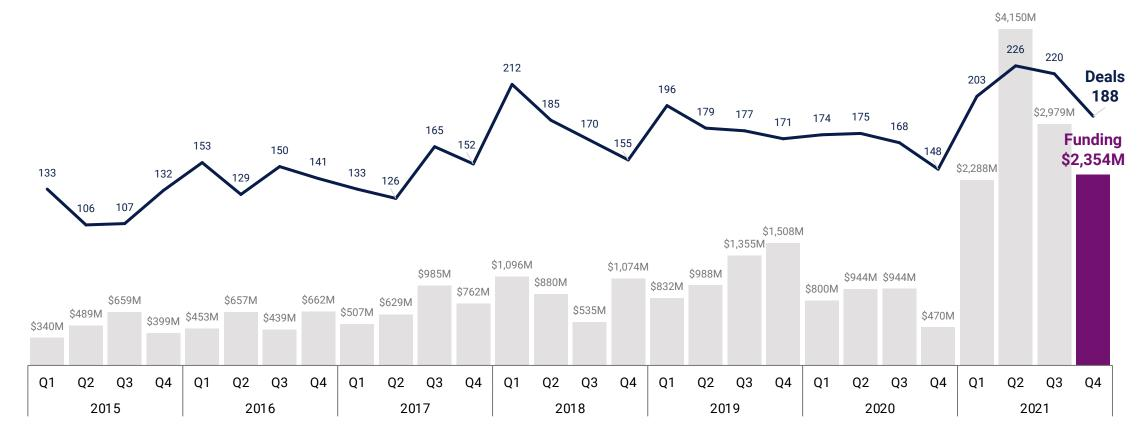
## **Canada Trends**

Q4 2021

## **Funding increases 269% YoY to reach \$11.8B**

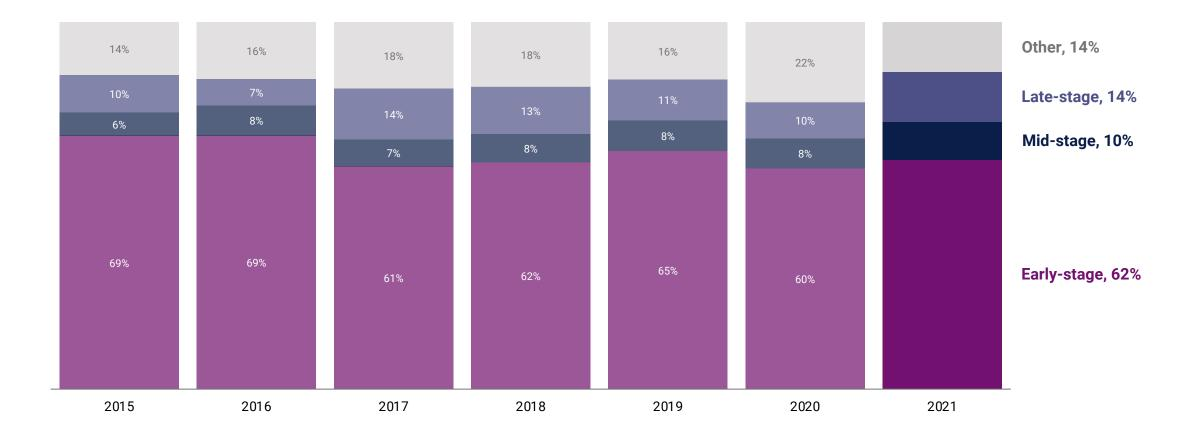


## **Deals and dollars both down QoQ in Q4'21**



#### STATE OF VENTURE | CANADA

## Early-stage deal share rebounds to hit 62%



#### STATE OF VENTURE | CANADA

## Canada: Top equity deals in Q4'21

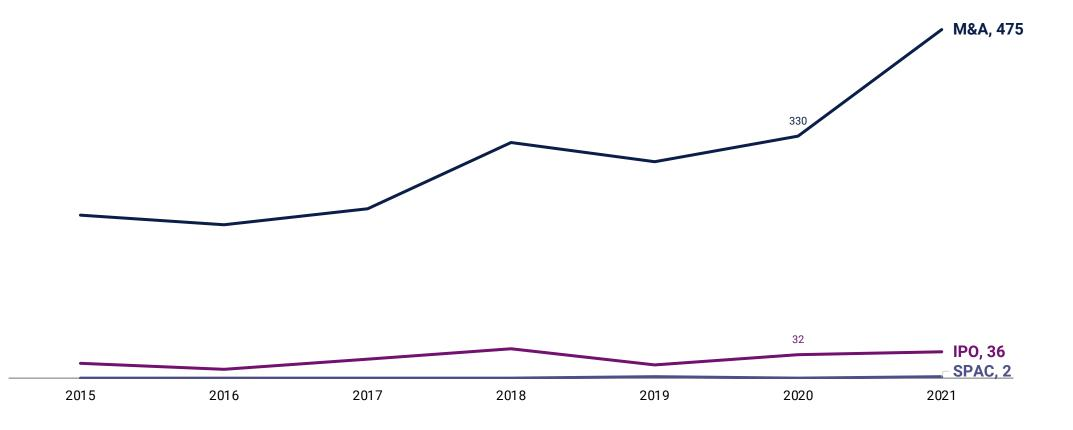
	Company	Round Amount		Round Jation	Select Investors	Sector	<b>Industry</b> Subindustry	% of Total Funding
1	Syntax	\$300M	Private equity 2021-10-21	N/A	Novacap Investments	Computer Hardware & Services	<b>IT Services</b> IT Solutions & Software Development	12.7%
2	Fullscript	\$240M	<b>Growth Equity</b> 2021-11-10	N/A	HGGC, Snapdragon Capital Partners	Internet	<b>E-commerce</b> N/A	10.2%
3	GaN Systems	\$150M	<b>Series F</b> 2021-11-18	N/A	Fidelity Investments, BMW i Ventures, HG Semiconductor, Vitesco Technologies	Electronics	Chips & Semiconductors Semiconductor Equipment	6.4%
4	General Fusion	\$130M	<b>Series E</b> 2021-11-30	N/A	Temasek, Bezos Expeditions, Business Development Bank of Canada, GIC, Thistledown Capital	Energy & Utilities	<b>Electric</b> Nuclear	5.5%
5	Figment	\$110M	<b>Series C</b> 2021-12-20		Thoma Bravo, Avon Ventures, B Capital Group, Bitstamp, DTCP	Internet	Internet Software & Services Asset & Financial Management & Trading	4.7%

#### state of venture | CANADA Canada: Top equity deals in Q4'21

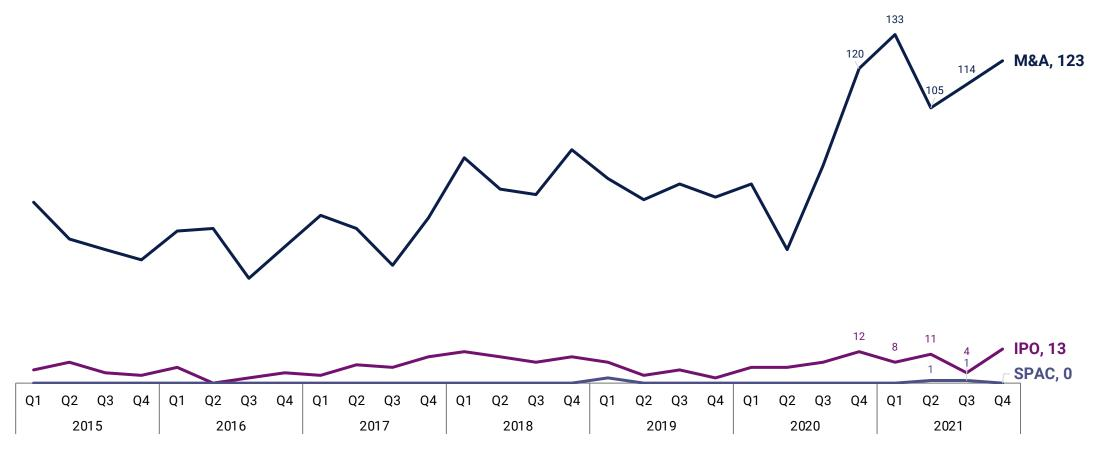
	Company	Round Amount	<b>Round</b> Date	Round Valuation	Select Investors	Sector	<b>Industry</b> Subindustry	% of Total Funding
6	Clutch	\$80M	<b>Series B</b> 2021-11-16	N/A	D1 Capital Partners, BrandProject, Canaan Partners, FJ Labs, Real Ventures	Internet	<b>E-commerce</b> Auto	3.4%
7	Ledn	\$70M	<b>Series B</b> 2021-12-15	\$540M	10T Fund, Alan Howard, CMT Digital, Coinbase Ventures, Global Founders Capital	Internet	Internet Software & Services Accounting & Finance	3.0%
8	Klue	\$62M	<b>Series B</b> 2021-12-01	N/A	Tiger Global Management, Salesforce Ventures	Internet	<b>Internet Software &amp; Services</b> Business Intelligence, Analytics & Performance Mgmt	2.6%
9	Bolt Logistics	\$60M	<b>Series B</b> 2021-11-08	N/A	Yaletown Partners, Intact Ventures, MIG Group, Michael Hyatt, Whitecap Venture Partners	Mobile & Telecommunications	<b>Mobile Commerce</b> Marketplace	2.6%
10	HiMama	\$56M	<b>Series B</b> 2021-11-18	N/A	Bain Capital Double Impact, Round13 Capital, BDC Capital	Mobile & Telecommunications	<b>Mobile Software &amp;</b> <b>Services</b> Collaboration & Project Management	2.4%

STATE OF VENTURE | CANADA

### M&A, IPO, and SPAC exits hit record highs



#### STATE OF VENTURE CANADA M&A and IPO exits up QoQ in Q4'21, SPACs down




STATE OF VENTURE | CANADA

## Canada: Top investors by company count in Q4'21

	Investor	Company Count	Investor Group
1	Dapper Labs	11	Corp
2	BDC Capital	8	VC
3	Garage Capital	7	VC
3	Golden Ventures	7	VC
3	Inovia Capital	7	VC
6	Haystack	6	VC
6	Round13 Capital	6	VC
8	CPP Investments	5	Asset/investment management
8	Lumira Ventures	5	VC
8	Real Ventures	5	VC





# Toronto

CANADA | Q4 2021

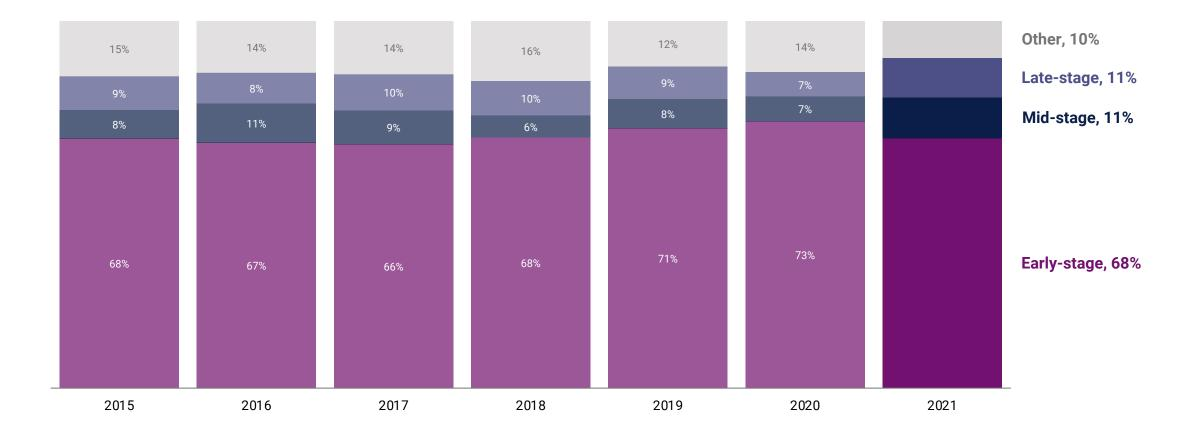
#### **STATE OF VENTURE** | CANADA | TORONTO

#### Funding drops for the 2nd consecutive quarter in Q4'21



#### **STATE OF VENTURE** | CANADA | TORONTO

### Mid- and late-stage deal shares both rise to reach 11%



## Toronto: Top equity deals in Q4'21

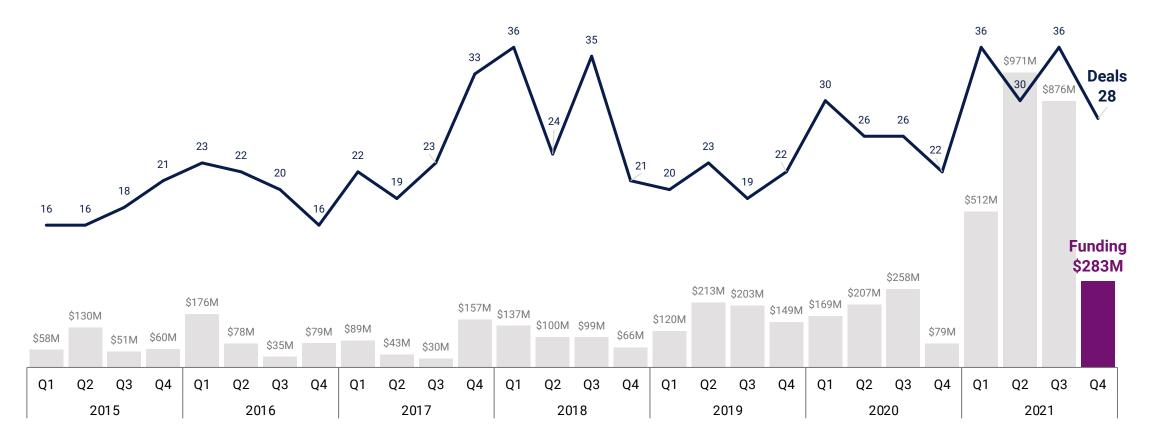
	Company	Round Amount	<b>Round</b> Date	Round Valuation	Select Investors	Sector	<b>Industry</b> Subindustry	% of Total Funding
1	Figment	\$110M	<b>Series C</b> 2021-12-20	\$1.4B	Thoma Bravo, Avon Ventures, B Capital Group, Bitstamp, DTCP	Internet	<b>Internet Software &amp; Services</b> Asset & Financial Management & Trading	16.7%
2	Ledn	\$70M	<b>Series B</b> 2021-12-15	\$540M	10T Fund, Alan Howard, CMT Digital, Coinbase Ventures, Global Founders Capital	Internet	Internet Software & Services Accounting & Finance	10.6%
3	Bolt Logistics	\$60M	<b>Series B</b> 2021-11-08	N/A	Yaletown Partners, Intact Ventures, MIG Group, Michael Hyatt, Whitecap Venture Partners	Mobile & Telecommunications	<b>Mobile Commerce</b> Marketplace	9.2%
4	HiMama	\$56M	<b>Series B</b> 2021-11-18	N/A	Bain Capital Double Impact, Round13 Capital, BDC Capital	Mobile & Telecommunications	Mobile Software & Services Collaboration & Project Management	8.5%
5	ResQ	\$39M	<b>Series A</b> 2021-10-12	N/A	Canvas Ventures, Tiger Global Management, Gokul Rajaram, Golden Ventures, Homebrew	Internet	Internet Software & Services Billing, Expense Management, And Procurement	5.9%



## Vancouver

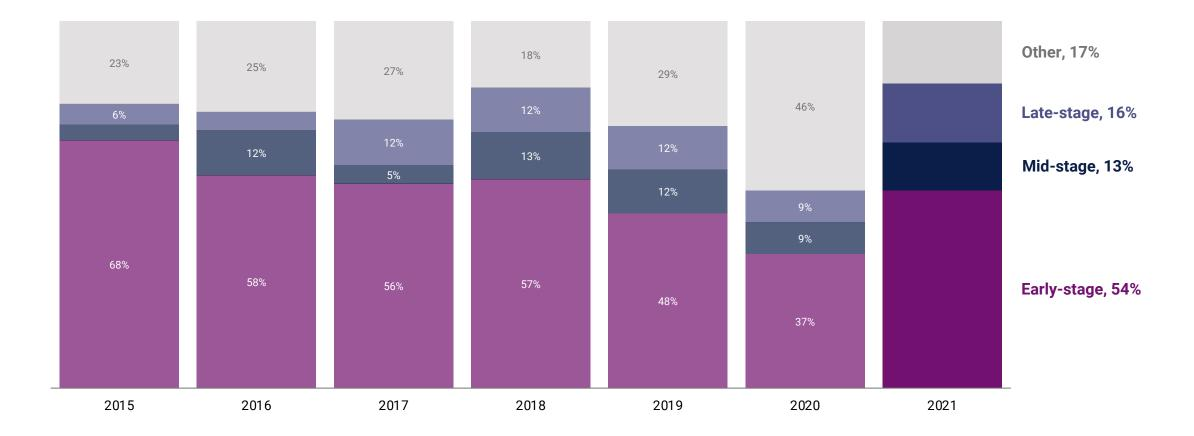
CANADA | Q4 2021

#### **STATE OF VENTURE** CANADA | VANCOUVER **Funding falls 68% QoQ in Q4'21**



#### **STATE OF VENTURE** | CANADA | VANCOUVER

#### Vancouver sees a significant jump in early-stage deal share



#### **STATE OF VENTURE** CANADA | VANCOUVER **Vancouver: Top equity deals in Q4'21**


	Company	Round Amount	<b>Round</b> Date	Round Valuation	Select Investors	Sector	<b>Industry</b> Subindustry	% of Total Funding
1	Klue	\$62M	<b>Series B</b> 2021-12-01	N/A	Tiger Global Management, Salesforce Ventures	Internet	Internet Software & Services Business Intelligence, Analytics & Performance Mgmt	21.9%
2	SkyHive	\$40M	<b>Series B</b> 2021-10-20	N/A	Eldridge, AllegisCyber Capital, Partnership Fund for New York City, Workday Ventures, Accenture Ventures	Internet	Internet Software & Services HR & Workforce Management	14.1%
3	Damon Motors	\$30M	<b>Series B</b> 2021-12-08	N/A	House of Lithium	Automotive & Transportation	<b>Other Transportation</b> Motorcycle & Small Engine Vehicles	10.6%
3	Owl Technologies	\$30M	<b>Series B</b> 2021-11-03	N/A	Cota Capital, Impression Ventures, Luge Capital, Plug and Play Ventures, FUSE	Internet	<b>Internet Software &amp; Services</b> Customer Relationship Management	10.6%
5	Dapper Labs	\$23M	Undisclosed 2021-12-15	N/A	N/A	Internet	<b>E-commerce</b> Marketplace	8.1%



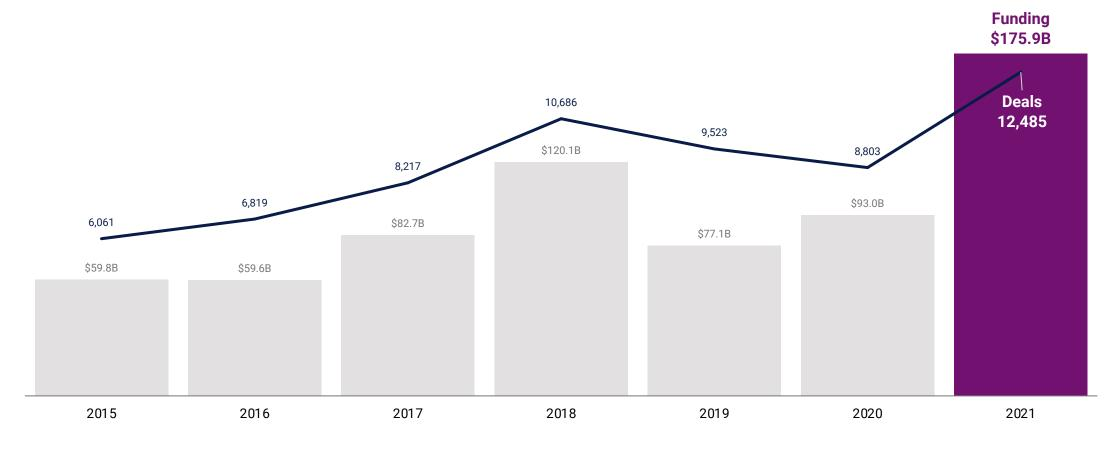
## Asia Trends

Q4 2021





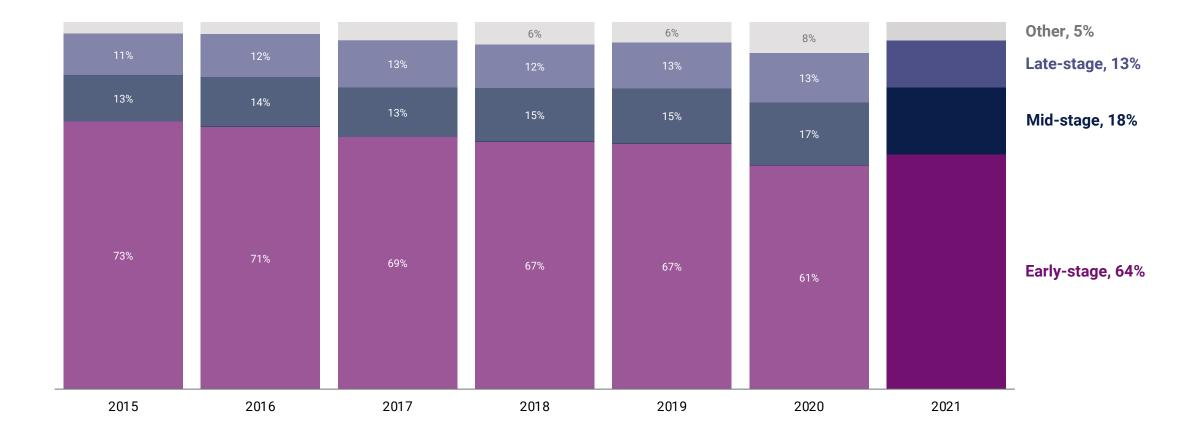
#### **STATE OF VENTURE** ASIA **Funding skyrockets in 2021, surpassing 2020's total by 89%**



#### **STATE OF VENTURE** ASIA Funding hits a record high while deals drop QoQ in Q4'21



## **Early-stage deal share continues to dominate in 2021**



# **STATE OF VENTURE** ASIA **Asia: Top equity deals in Q4'21**

	Company	Round Amount	<b>Round</b> Date	Round Valuation	Select Investors	Country	Sector	<b>Industry</b> Subindustry	% of Total Funding
1	J&T Express	\$2.5B	Private equity 2021-11-25	\$20.0B	Boyu Capital, Hillhouse Capital Management, Sequoia Capital China, SIG Asia Investments, Tencent Holdings	Indonesia	Automotive & Transportation	<b>Transportation</b> <b>Services</b> Freight Forwarding & Courier Services	4.8%
2	DNE Group	\$1.5B	Private equity 2021-12-16	N/A	Sequoia Capital, CPE, D1 Capital Partners, Partners Group, Warburg Pincus	China	Business Products & Services	Consulting & Outsourcing N/A	2.9%
3	GoTo	\$1.3B	Private equity 2021-11-11	N/A	Abu Dhabi Investment Authority, Avanda Investment Management, Fidelity International, Google, Permodalan Nasional Berhad	Indonesia	Internet	Internet Software & Services Accounting & Finance	2.5%
4	Chipone	\$1.0B	<b>Series E</b> 2021-12-16	\$4.7B	Oceanpine Capital, GGV Capital, Beijing Singularity Power Investment Fund, China Grand Prosperity Investment, CCB Principal Capital Management	China	Electronics	<b>Electronic</b> <b>Components</b> Display Components	1.9%
5	Envision Group	\$1.0B	Private equity 2021-11-02	N/A	GIC, Primavera Capital Group, Sequoia Capital China	China	Energy & Utilities	<b>Renewables</b> Wind	1.9%

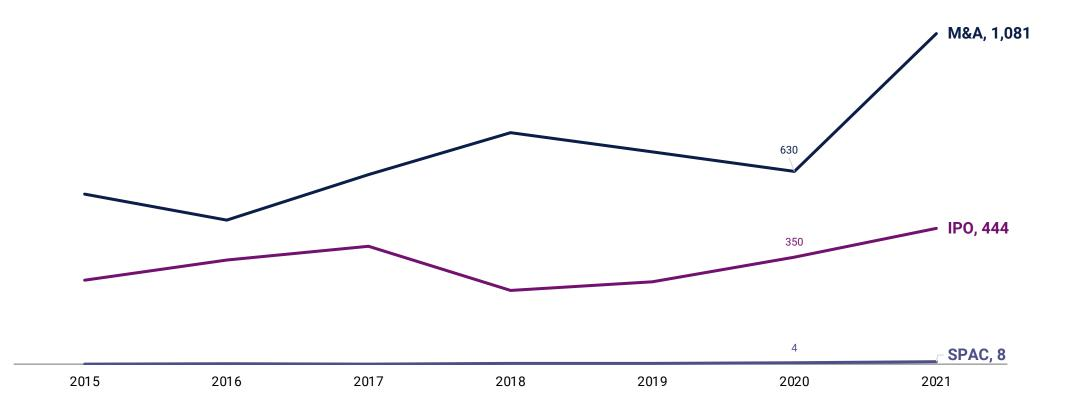
# **STATE OF VENTURE** ASIA **Asia: Top equity deals in Q4'21**

	Company	Round Amount	<b>Round</b> Date	Round Valuation	Select Investors	Country	Sector	<b>Industry</b> Subindustry	% of Total Funding
6	Dream11	\$840M	<b>Series F</b> 2021-11-24	\$8.0B	Alpha Wave Global, D1 Capital Partners, DST Global, RedBird Capital Partners, Tiger Global Management	India	Internet	Internet Software & Services Sports	1.6%
7	Hozon Auto	\$626M	<b>Series D</b> 2021-10-28	N/A	Qihoo 360 Technology, CCB International, GF Venture Capital, CITIC Securities Investment, Shenwan Hongyuan Securities	China	Automotive & Transportation	<b>Automobile Manufacturing</b> N/A	1.2%
8	Dreame Technology	\$563M	<b>Series C</b> 2021-10-20	N/A	CPE, Huasheng Capital, IDG Capital, Shunwei Capital Partners, Xiaomi	China	Consumer Products & Services	<b>Appliances</b> N/A	1.1%
9	Medlinker	\$514M	<b>Series E</b> 2021-12-13	\$3.9B	Sino Biopharmaceutical	China	Mobile & Telecommunications	Mobile Software & Services Social	1.0%
10	Atome	\$500M	Corporate Minority 2021-10-13	N/A	Standard Chartered	Singapore	Internet	Internet Software & Services Payments	1.0%

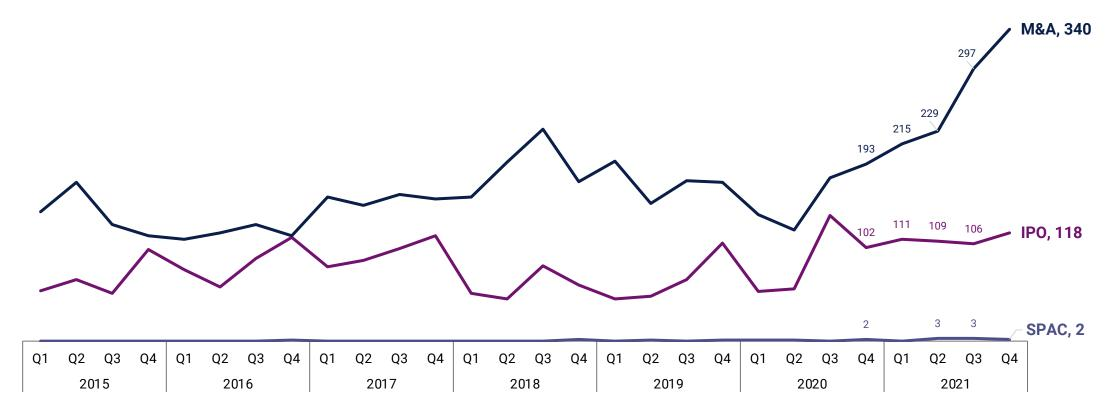
# **STATE OF VENTURE** ASIA **Asia: Top equity deals in Q4'21**

	Company	Round Amount	<b>Round</b> Date	Round Valuation	Select Investors	Country	Sector	<b>Industry</b> Subindustry	% of Total Funding
10	Momenta	\$500M	<b>Series C</b> 2021-11-04	N/A	Temasek, The Bosch Group, Yunfeng Capital, General Motors, SAIC Motor	China	Software (non- internet/mobile)	Scientific, Engineering Software N/A	1.0%
10	NIUTRON	\$500M	<b>Series A</b> 2021-12-15	N/A	Coatue Management, IDG Capital	China	Automotive & Transportation	<b>Automobile Manufacturing</b> N/A	1.0%
10	Xiaohongshu	\$500M	<b>Series E</b> 2021-11-08	\$20.0B	Temasek, Tencent Holdings, Alibaba Group, Genesis Capital, Tiantu Capital	China	Mobile & Telecommunications	<b>Mobile Software &amp; Services</b> Social	1.0%

**Exits up across the board in 2021** 




# STATE OF VENTURE ASIA M&A exits hit quarterly high while IPOs increase QoQ in Q4'21



# state of venture ASIA Asia: Top investors by company count in Q4'21

	Investor	Company Count	Investor Group	Country
1	Sequoia Capital China	61	VC	China
2	Hillhouse Capital Management	41	Asset/investment management	China
3	Tencent Holdings	39	Corp	China
4	Sequoia Capital India	36	VC	India
5	Animoca Brands	35	Corp	Hong Kong
6	Xiaomi	31	Corp	China
7	Shenzhen Capital Group	30	VC	China
7	Shunwei Capital Partners	30	VC	China
9	Matrix Partners China	27	VC	China
10	5Y Capital	25	VC	China
10	Addor Capital	25	VC	China







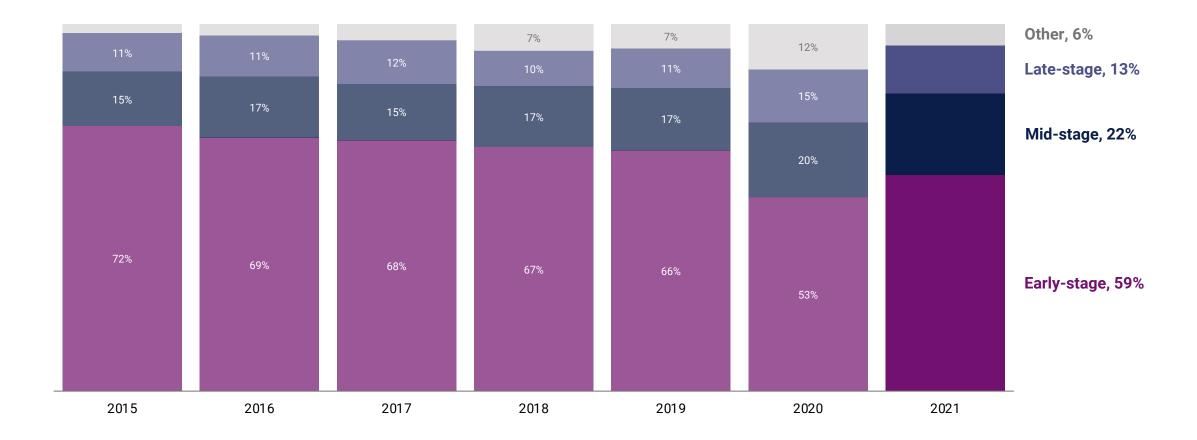
ASIA | Q4 2021

# Funding stays level while deals drop sharply QoQ in Q4'21



#### STATE OF VENTURE | ASIA | CHINA


# Early-stage deal share jumps to 59%



#### STATE OF VENTURE | ASIA | CHINA

# China: Top equity deals in Q4'21

	Company	Round Amount	<b>Round</b> Date	Round Valuation	Select Investors	Sector	<b>Industry</b> Subindustry	% of Total Funding
1	DNE Group	\$1.5B	Private equity 2021-12-16	N/A	Sequoia Capital, CPE, D1 Capital Partners, Partners Group, Warburg Pincus	Business Products & Services	Consulting & Outsourcing N/A	6.0%
2	Chipone	\$1.0B	<b>Series E</b> 2021-12-16	\$4.7B	Oceanpine Capital, GGV Capital, Beijing Singularity Power Investment Fund, China Grand Prosperity Investment, CCB Principal Capital Management	Electronics	<b>Electronic</b> <b>Components</b> Display Components	4.1%
3	Envision Group	\$1.0B	Private equity 2021-11-02	N/A	GIC, Primavera Capital Group, Sequoia Capital China	Energy & Utilities	<b>Renewables</b> Wind	4.0%
4	Hozon Auto	\$626M	<b>Series D</b> 2021-10-28	N/A	Qihoo 360 Technology, CCB International, GF Venture Capital, CITIC Securities Investment, Shenwan Hongyuan Securities	Automotive & Transportation	<b>Automobile Manufacturing</b> N/A	2.5%
5	Dreame Technology	\$563M	Series C 2021-10-20	N/A	CPE, Huasheng Capital, IDG Capital, Shunwei Capital Partners, Xiaomi	Consumer Products & Services	<b>Appliances</b> N/A	2.3%







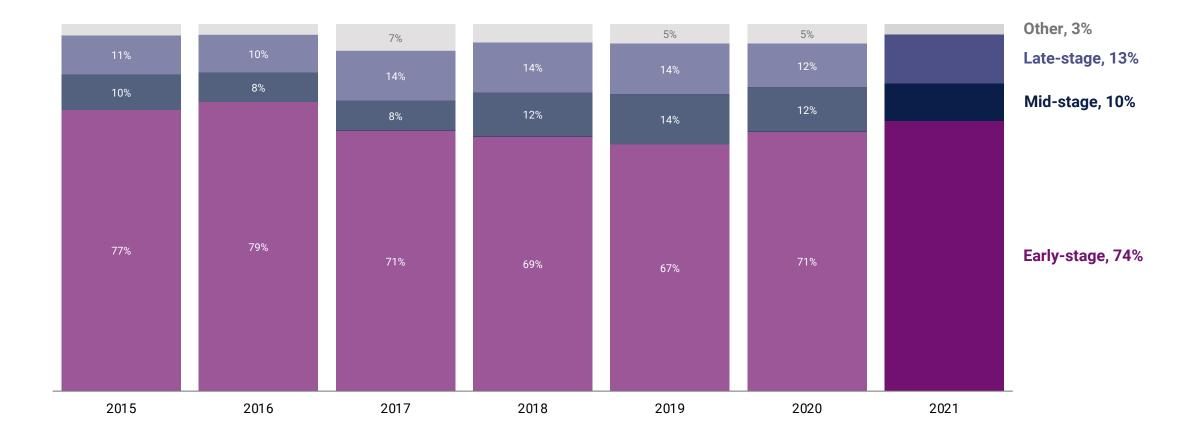
ASIA | Q4 2021

### STATE OF VENTURE ASIA INDIA Deals and dollars reach record highs in 2021




#### STATE OF VENTURE | ASIA | INDIA

# Early-stage deal share hits 74% in 2021



# state of venture ASIA INDIA India: Top equity deals in Q4'21

	Company	Round Amount	<b>Round</b> Date	Round Valuation	Select Investors	Sector	<b>Industry</b> Subindustry	% of Total Funding
1	Dream11	\$840M	<b>Series F</b> 2021-11-24	\$8.0B	Alpha Wave Global, D1 Capital Partners, DST Global, RedBird Capital Partners, Tiger Global Management	Internet	Internet Software & Services Sports	8.2%
2	Razorpay	\$375M	<b>Series F</b> 2021-12-20	\$7.5B	Alkeon Capital Management, Lone Pine Capital, Technology Crossover Ventures, GIC, Sequoia Capital India	Internet	Internet Software & Services Payments	3.7%
3	OfBusiness	\$325M	<b>Series G</b> 2021-12-20	\$5.0B	Alpha Wave Global, SoftBank Group, Tiger Global Management	Internet	<b>E-commerce</b> B2B Commerce	3.2%
4	BYJU's	\$300M	<b>Series H</b> 2021-10-04	\$18.0B	Oxshott Capital Partners, IIFL, XN Exponent Holdings, Time Capital, Verition Fund Management	Internet	<b>Internet Software &amp; Services</b> Education & Training	2.9%
4	Cars24	\$300M	<b>Series G</b> 2021-12-20	\$3.3B	Alpha Wave Global, DST Global, EXOR Seeds, Moore Strategic Ventures, SoftBank Group	Internet	<b>E-commerce</b> Auto	2.9%

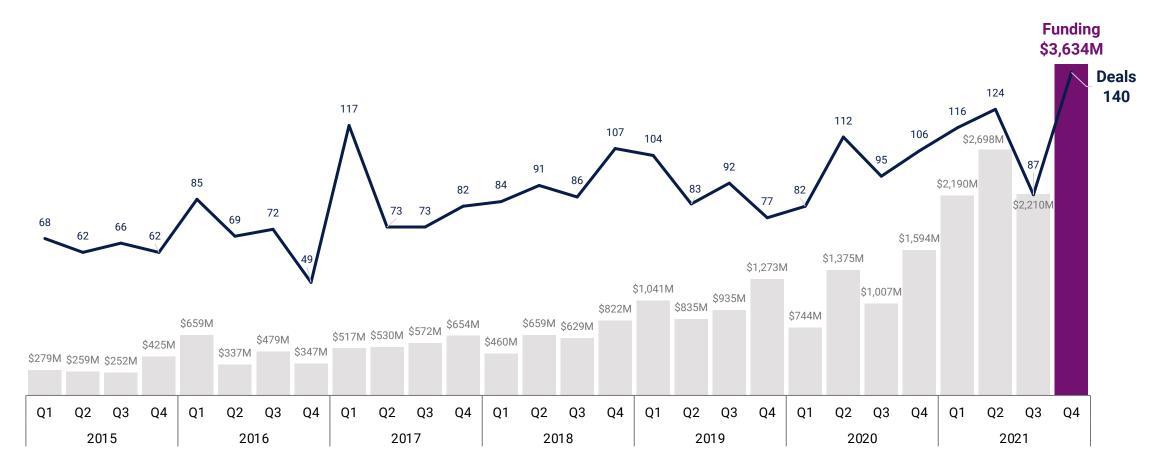




ASIA | Q4 2021

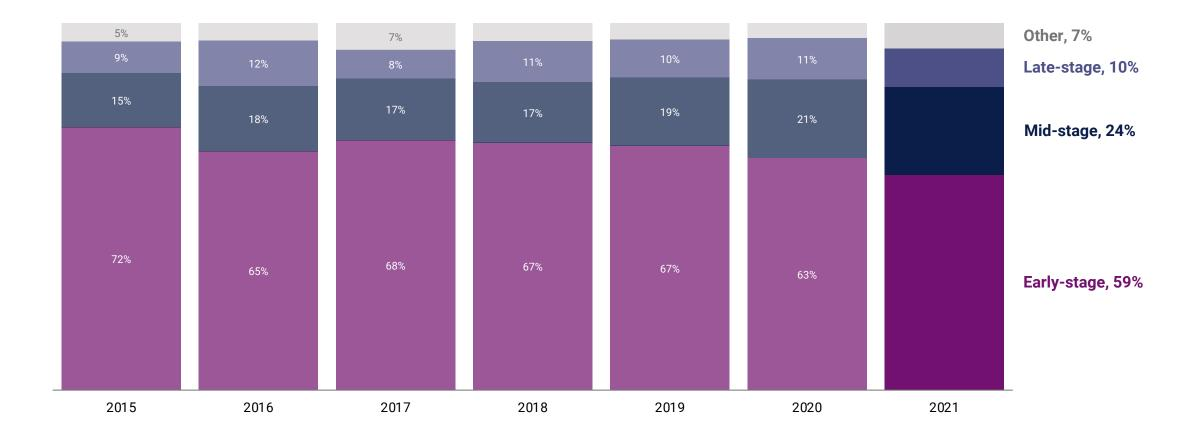
#### STATE OF VENTURE | ASIA | ISRAEL

# Funding and deals hit new quarterly highs in Q4'21



#### STATE OF VENTURE | ASIA | ISRAEL


# Early-stage deal share continues to drop



## state of venture | ASIA | ISRAEL Israel: Top equity deals in Q4'21

	Company	Round Amount	<b>Round</b> Date	Round Valuation	Select Investors	Sector	<b>Industry</b> Subindustry	% of Total Funding
1	Future Meat Technologies	\$347M	<b>Series B</b> 2021-12-17	\$600M	ADM Ventures, S2G Ventures, ADM Capital, Bits x Bites, Emerald Technology Ventures	Food & Beverages	<b>Meat, Fish, Seafood &amp; Alternative Proteins</b> N/A	9.5%
2	Wiz	\$250M	<b>Series D</b> 2021-10-11	\$6.0B	Greenoaks Capital Management, Insight Partners, Index Ventures, Sequoia Capital, CyberStarts	Internet	Internet Software & Services Monitoring & Security	6.9%
3	immunai	\$215M	<b>Series B</b> 2021-10-27	N/A	Koch Disruptive Technologies, 8VC, Alexandria Venture Investments, Piedmont Investment Advisors, Talos	Healthcare	<b>Biotechnology</b> N/A	5.9%
4	Cato Networks	\$200M	<b>Series F</b> 2021-10-19	\$2.5B	Lightspeed Venture Partners, Greylock Partners, Aspect Ventures, Coatue Management, Shlomo Kramer	Internet	Internet Software & Services Monitoring & Security	5.5%
5	UBQ Materials	\$170M	<b>Series A</b> 2021-12-15	N/A	TPG Capital, The Rise Fund, Battery Ventures, M&G Investments	Environmental Services & Equipment	<b>Recycling</b> N/A	4.7%



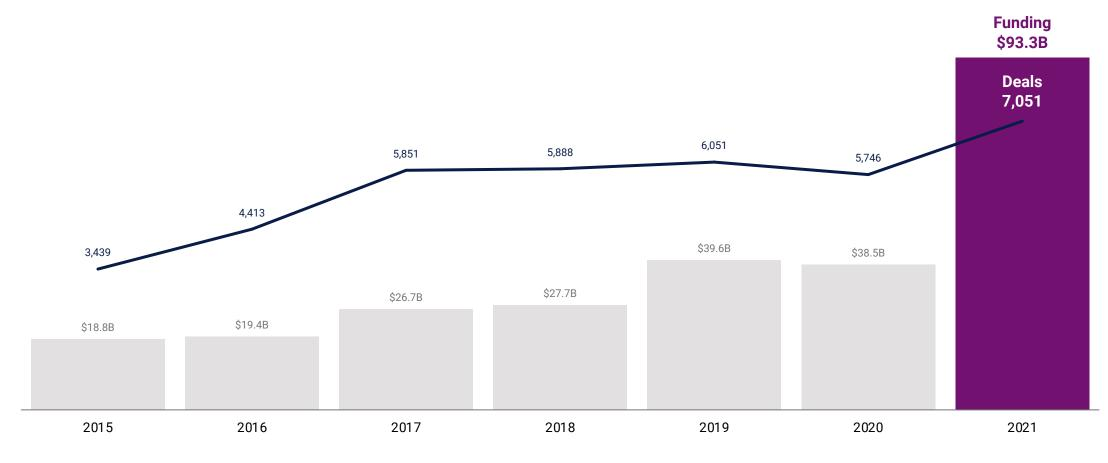




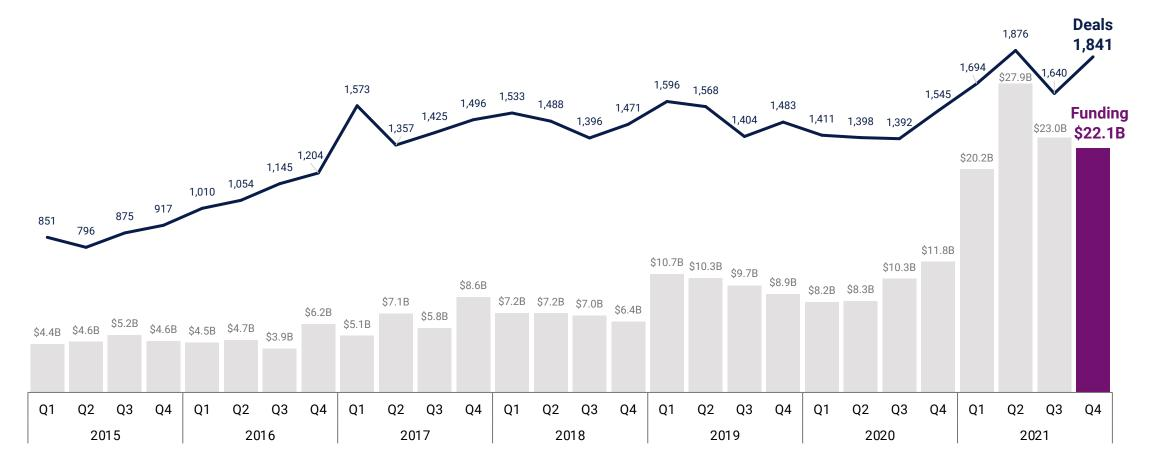
# **Europe Trends**

Q4 2021

### **STATE OF VENTURE | EUROPE Funding skyrockets to reach \$93.3B in 2021 — a 142% increase YoY**

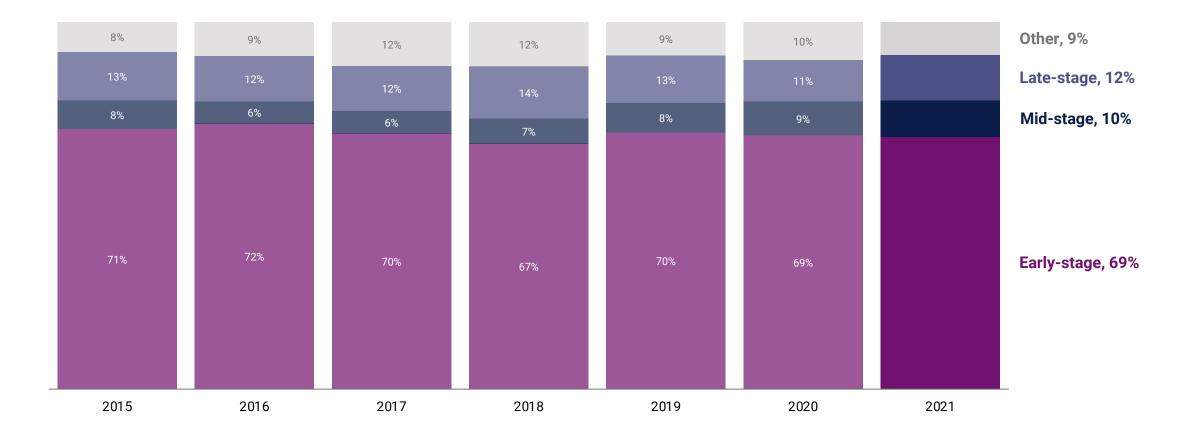


## **STATE OF VENTURE | EUROPE Funding drops slightly while deals jump up QoQ in Q4'21**



#### STATE OF VENTURE | EUROPE

# Mid- and late-stage deal shares inch up in 2021



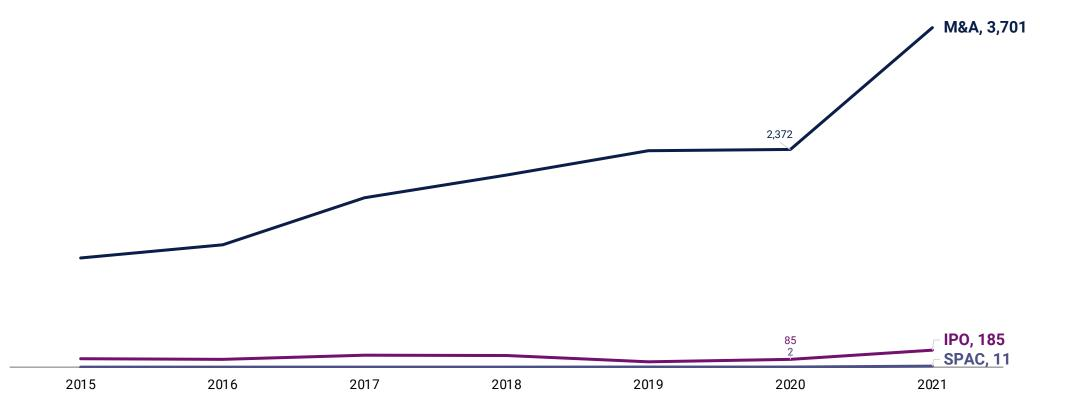
# **STATE OF VENTURE** | EUROPE **Europe: Top equity deals in Q4'21**

	Company	Round Amount	<b>Round</b> Date	Round Valuation	Select Investors	Country	Sector	<b>Industry</b> Subindustry	% of Total Funding
1	Gorillas	\$1.0B	<b>Series C</b> 2021-10-18	\$3.1B	Delivery Hero, DST Global, Atlantic Food Labs, Coatue Management, Dragoneer Investment Group	Germany	Mobile & Telecommunications	Mobile Commerce Food & Grocery	4.5%
2	N26	\$900M	<b>Series E</b> 2021-10-11	\$9.2B	Coatue Management, Third Point Ventures, Dragoneer Investment Group	Germany	Mobile & Telecommunications	Mobile Software & Services Accounting & Finance	4.1%
3	Flink	\$750M	<b>Series B</b> 2021-12-01	\$2.9B	Bond, DoorDash, Mubadala Capital, Prosus Ventures, REWE Group	Germany	Mobile & Telecommunications	Mobile Commerce Food & Grocery	3.4%
4	Jobandtalent	\$500M	<b>Series E</b> 2021-12-01	\$2.4B	Kinnevik, Atomico, DN Capital, InfraVia Capital, Kibo Ventures	Spain	Internet	Internet Software & Services HR & Workforce Management	2.3%
4	Monzo	\$500M	<b>Series H</b> 2021-12-08	\$4.5B	Abu Dhabi Fund for Development, Accel, General Catalyst, Goodwater Capital, Coatue Management	United Kingdom	Mobile & Telecommunications	Mobile Software & Services Accounting & Finance	2.3%

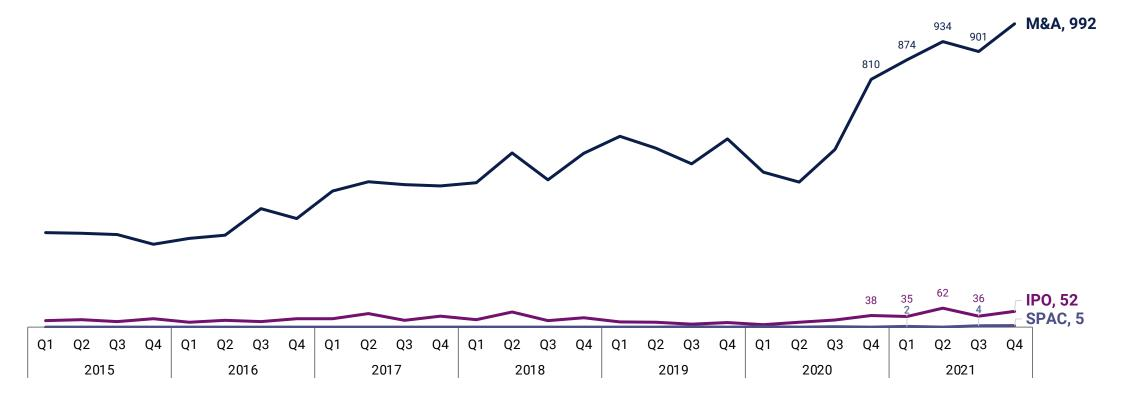
# **Europe: Top equity deals in Q4'21**

	Company	Round Amount		Round Valuation	Select Investors	Country	Sector	<b>Industry</b> Subindustry	% of Total Funding
6	SaltPay	\$345M	<b>Series D</b> 2021-11-23	N/A	N/A	United Kingdom	Computer Hardware & Services	<b>Specialty Computer</b> <b>Hardware</b> Point of Sale & Retail Computer Systems	1.6%
7	<b>SOTIO</b>	\$315M	Undisclosed 2021-12-02	N/A	PPF Group	Czech Republic	Healthcare	<b>Drug Development</b> N/A	1.4%
8	Zopa	\$300M	<b>Series J</b> 2021-10-19	\$1.0B	SoftBank Group, Augmentum Fintech, IAG Capital Partners, Northzone Ventures, Chimera Investments	United Kingdom	Internet	<b>E-commerce</b> Marketplace	1.4%
9	Personio	\$270M	<b>Series E</b> 2021-10-11	\$6.3B	Greenoaks Capital Management, Accel, Index Ventures, Global Founders Capital, Meritech Capital Partners	Germany	Internet	Internet Software & Services HR & Workforce Management	1.2%
10	Mambu	\$266M	<b>Series E</b> 2021-12-09	\$5.5B	EQT Partners	Netherlands	Internet	Internet Software & Services Accounting & Finance	1.2%

## STATE OF VENTURE | EUROPE M&A, IPO, and SPAC exits hit new highs in 2021




## STATE OF VENTURE EUROPE M&A, IPO, and SPAC exits up QoQ in Q4'21



# **Europe: Top investors by company count in Q4'21**

	Investor	Company Count	Investor Group	Country
1	Global Founders Capital	71	VC	Germany
2	Index Ventures	30	VC	United Kingdom
3	Seedcamp	22	VC	United Kingdom
4	Kima Ventures	18	Angel	France
4	Speedinvest	18	VC	Austria
6	ZBS Capital	17	VC	Ukraine
7	Balderton Capital	15	VC	United Kingdom
7	High-Tech Grunderfonds	15	VC	Germany
7	Magnus Capital	15	VC	Netherlands
7	Prosus Ventures	15	CVC	Netherlands





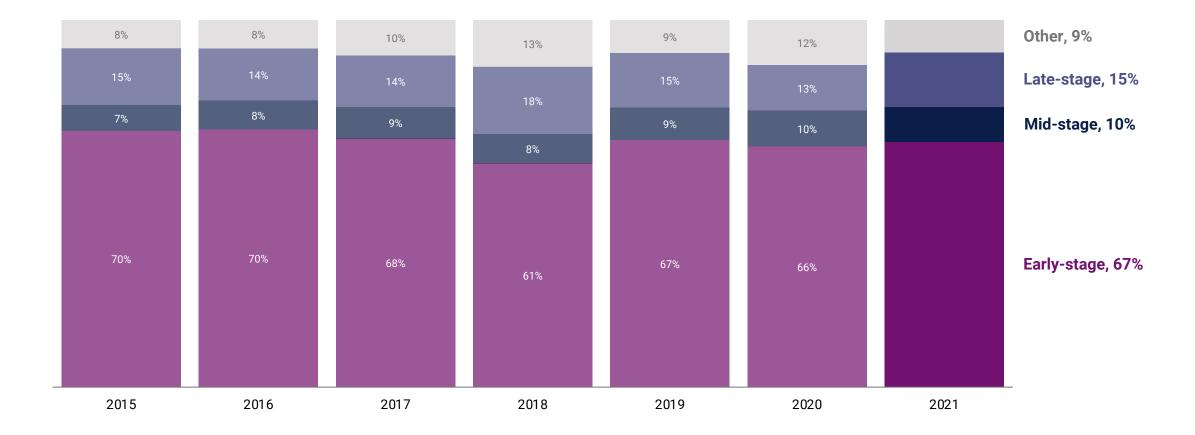
# **United Kingdom**

EUROPE | Q4 2021

### STATE OF VENTURE | EUROPE | UNITED KINGDOM Funding down 12% QoQ in Q4'21




# **Early- and late-stage deal shares inch up in 2021**



# STATE OF VENTURE | EUROPE | UNITED KINGDOM United Kingdom: Top equity deals in Q4'21

	Company	Round Amount	<b>Round</b> Date	Round Valuation	Select Investors	Sector	<b>Industry</b> Subindustry	% of Total Funding
1	Monzo	\$500M	Series H 2021-12-08	\$4.5B	Abu Dhabi Fund for Development, Accel, General Catalyst, Goodwater Capital, Coatue Management	Mobile & Telecommunications	Mobile Software & Services Accounting & Finance	7.5%
2	SaltPay	\$345M	<b>Series D</b> 2021-11-23	N/A	N/A	Computer Hardware & Services	<b>Specialty Computer Hardware</b> Point of Sale & Retail Computer Systems	5.1%
3	Zopa	\$300M	<b>Series J</b> 2021-10-19	\$1.0B	SoftBank Group, Augmentum Fintech, IAG Capital Partners, Northzone Ventures, Chimera Investments	Internet	<b>E-commerce</b> Marketplace	4.5%
4	Thought Machine	\$200M	<b>Series C</b> 2021-11-29	\$1.0B	Nyca Partners, Backed VC, British Patient Capital, Eurazeo, IQ Capital	Software (non- internet/mobile)	Accounting & Finance Software N/A	3.0%
5	Motorway	\$189M	<b>Series C</b> 2021-11-29	\$1.3B	ICONIQ Growth, Index Ventures, BMW i Ventures, Latitude, Unbound	Internet	<b>E-commerce</b> Marketplace	2.8%





# Germany

EUROPE | Q4 2021

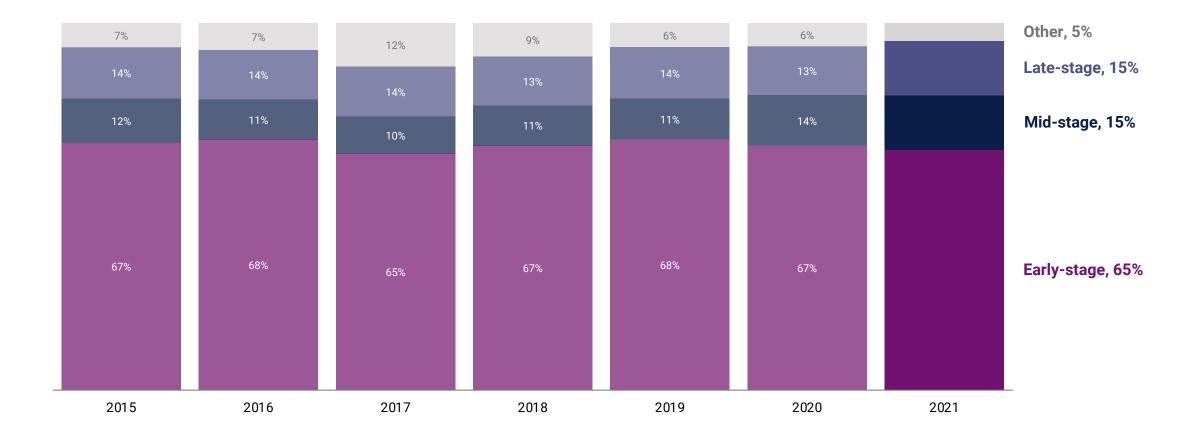
STATE OF VENTURE | EUROPE | GERMANY

# Funding doubles QoQ to reach record total in Q4'21



**STATE OF VENTURE** | EUROPE | GERMANY

# Mid- and late-stage deal shares both increase to 15%



# **STATE OF VENTURE** | EUROPE | GERMANY **Germany: Top equity deals in Q4'21**

	Company	Round Amount	<b>Round</b> Date	Round Valuation	Select Investors	Sector	<b>Industry</b> Subindustry	% of Total Funding
1	Gorillas	\$1.0B	<b>Series C</b> 2021-10-18	\$3.1B	Delivery Hero, DST Global, Atlantic Food Labs, Coatue Management, Dragoneer Investment Group	Mobile & Telecommunications	Mobile Commerce Food & Grocery	16.6%
2	N26	\$900M	Series E 2021-10-11	\$9.2B	Coatue Management, Third Point Ventures, Dragoneer Investment Group	Mobile & Telecommunications	Mobile Software & Services Accounting & Finance	14.9%
3	Flink	\$750M	Series B 2021-12-01	\$2.9B	Bond, DoorDash, Mubadala Capital, Prosus Ventures, REWE Group	Mobile & Telecommunications	Mobile Commerce Food & Grocery	12.4%
4	Personio	\$270M	<b>Series E</b> 2021-10-11	\$6.3B	Greenoaks Capital Management, Accel, Index Ventures, Global Founders Capital, Meritech Capital Partners	Internet	Internet Software & Services HR & Workforce Management	4.5%
5	InFarm	\$200M	Series D 2021-12-16	\$1.0B	Qatar Investment Authority, Atomico, Bonnier Ventures, Hanaco Venture Capital, Lightrock	Agriculture	Agricultural Products & Related Activities N/A	3.3%
5	TIER	\$200M	<b>Series D</b> 2021-10-25	\$2.0B	Mubadala Capital, SoftBank Group, Northzone Ventures, Novator Partners, RTP Global	Mobile & Telecommunications	<b>Mobile Commerce</b> Travel (mobile)	3.3%

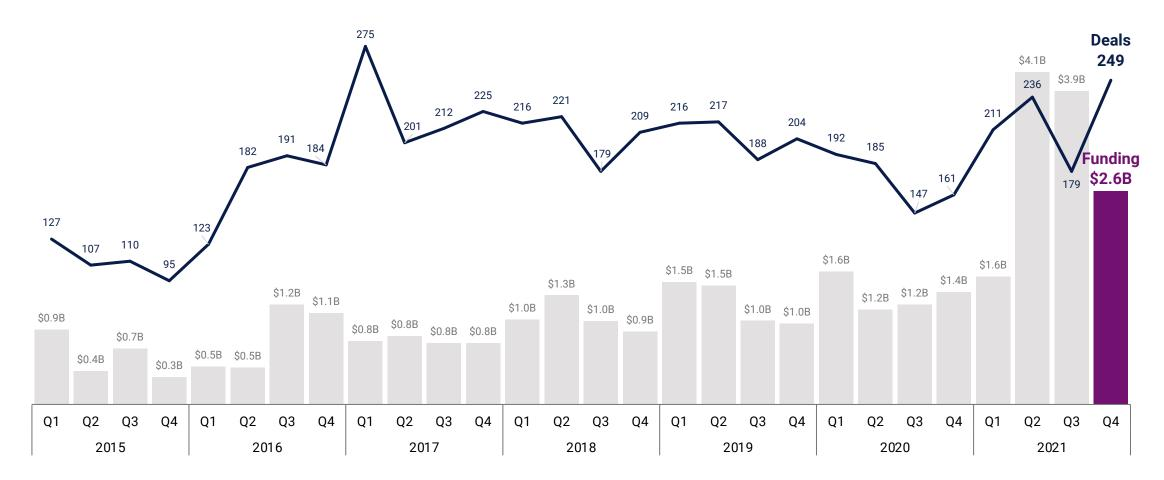




# France

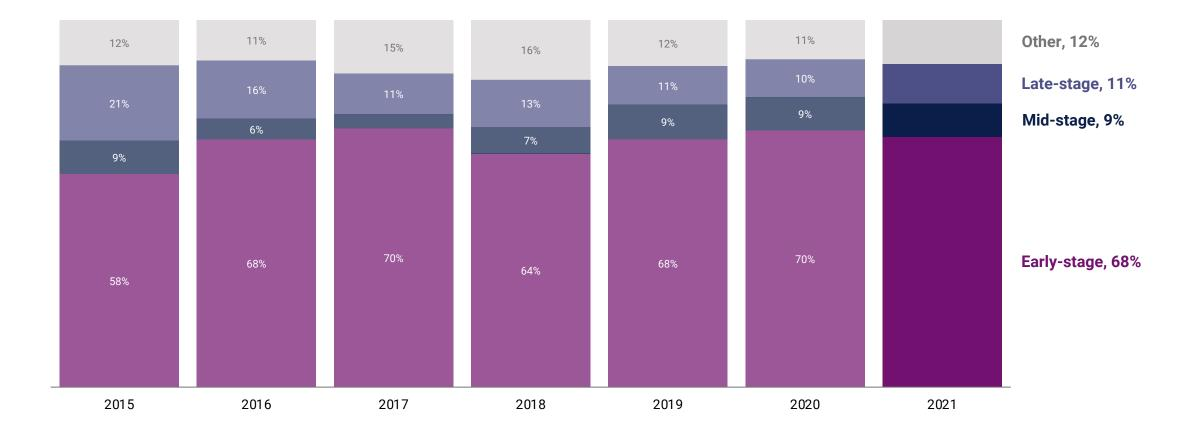
EUROPE | Q4 2021

# **Funding drops while deals rise QoQ in Q4'21**



### **STATE OF VENTURE** | EUROPE | FRANCE


# Early-stage deal share drops slightly but continues to dominate



### **STATE OF VENTURE** | EUROPE | FRANCE **France: Top equity deals in Q4'21**

	Company	Round Amount	<b>Round</b> Date	Round Valuation	Select Investors	Sector	<b>Industry</b> Subindustry	% of Total Funding
1	360Learning	\$200M	Series C 2021-10-20	N/A	Bpifrance, Educapital, XAnge Private Equity, Silver Lake, Sumeru Equity Partners	Internet	Internet Software & Services Education & Training	7.6%
1	Swile	\$200M	<b>Series D</b> 2021-10-11	\$1.0B	SoftBank Latin America Fund, Index Ventures, Bpifrance, Eurazeo, Headline	Mobile & Telecommunications	Mobile Software & Services HR & Workforce Management	7.6%
3	DNA Script	\$165M	<b>Series C</b> 2021-10-26	N/A	Catalio Capital Management, Coatue Management, Agilent Technologies, Bpifrance, Casdin Capital	Healthcare	<b>Biotechnology</b> N/A	6.3%
4	Dental Monitoring	\$150M	<b>Series B</b> 2021-10-21	\$1.0B	Merieux Equity Partners, Vitruvian Partners	Mobile & Telecommunications	<b>Mobile Software &amp; Services</b> Healthcare	5.7%
5	Lydia	\$100M	<b>Series C</b> 2021-12-08	\$1.0B	Dragoneer Investment Group, Echo Street, Accel, Tencent Holdings, Founders Future	Mobile & Telecommunications	<b>Mobile Software &amp;</b> <b>Services</b> Payments	3.8%





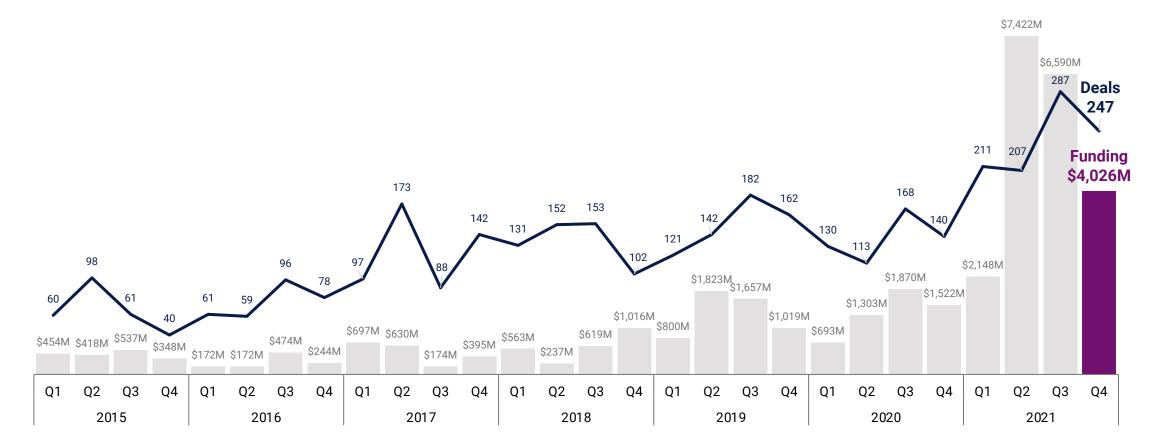
# LatAm Trends

Q4 2021

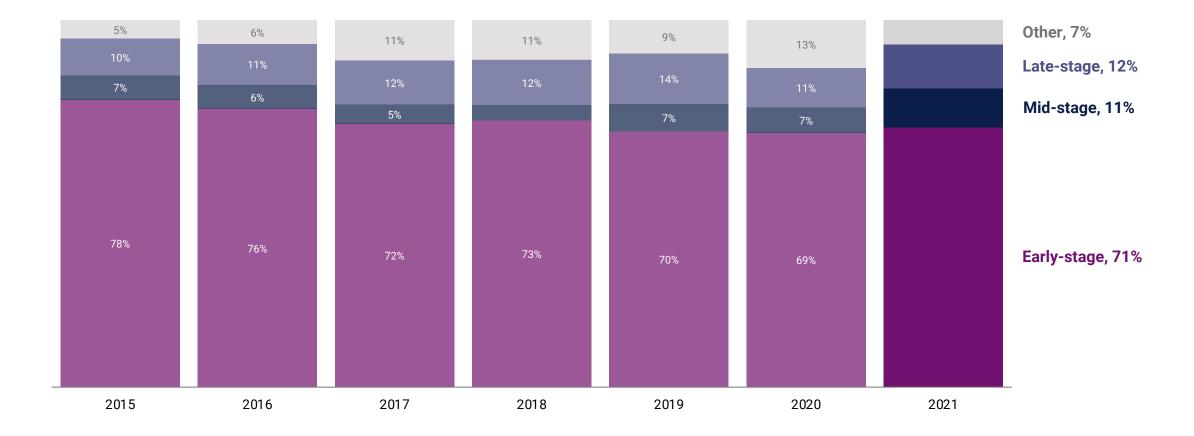
# **LatAm funding soars to reach \$20.2B in 2021**



### STATE OF VENTURE LATAM LatAm funding drops 39% QoQ in Q4'21



### STATE OF VENTURE LATAM Mid-stage deal share sees largest growth in 2021



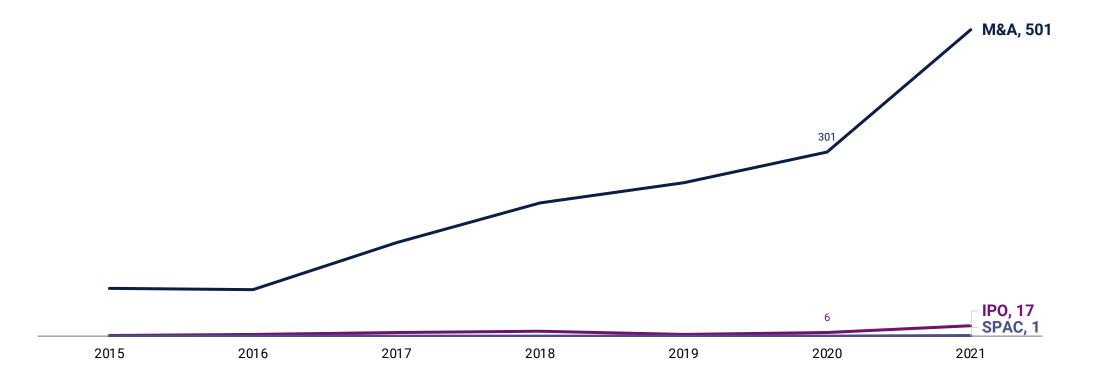
## STATE OF VENTURE LATAM LatAm: Top equity deals in Q4'21

	Company	Round Amount		Round Valuation	Select Investors	Country	Sector	<b>Industry</b> Subindustry	% of Total Funding
1	FTX	\$421M	<b>Series B</b> 2021-10-21	\$25.0B	Institutional Venture Partners, Lightspeed Venture Partners, Sequoia Capital, Ribbit Capital, Temasek	Bahamas	Internet	Internet Software & Services Asset & Financial Management & Trading	10.4%
2	Facily	\$250M	<b>Series D</b> 2021-11-16	\$850M	DX Ventures, Delivery Hero, Tru Arrow Partners	Brazil	Internet	<b>E-commerce</b> E-commerce Enablement	6.2%
3	CargoX	\$200M	<b>Series F</b> 2021-10-21	\$1.0B	SoftBank Group, Tencent Holdings, Lightrock, Valor Capital Group, Oikos	Brazil	Internet	Internet Software & Services Supply Chain & Logistics	5.0%
4	Olist	\$186M	<b>Series E</b> 2021-12-15	\$1.5B	Wellington Management, Goldman Sachs Asset Management, Kevin Efrusy, SoftBank Latin America Fund, Valor Capital Group	Brazil	Internet	<b>E-commerce</b> Marketplace	4.6%
5	Facily	\$135M	<b>Series D</b> 2021-12-23	N/A	Goodwater Capital, Prosus Ventures, Quona Capital, Tru Arrow Partners, Citius	Brazil	Internet	<b>E-commerce</b> E-commerce Enablement	3.4%

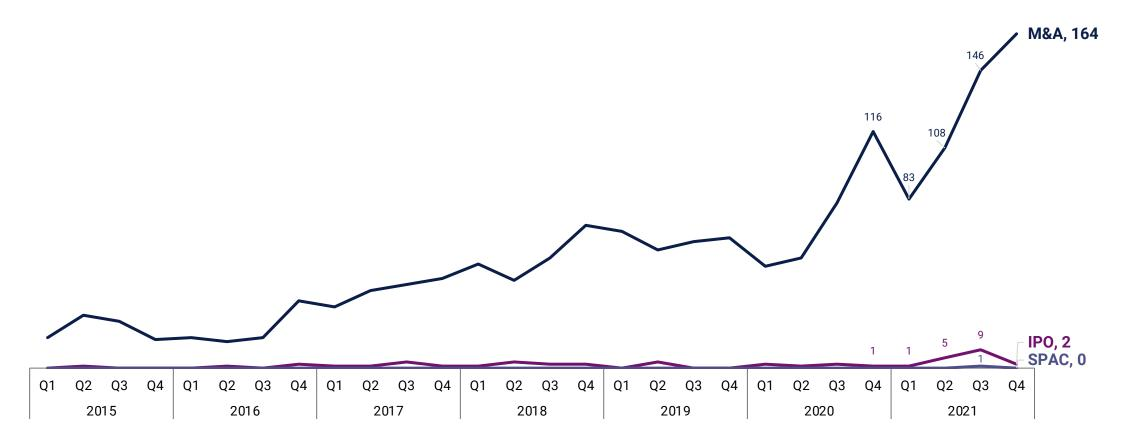
## STATE OF VENTURE LATAM LatAm: Top equity deals in Q4'21

	Company	Round Amount	<b>Round</b> Date	Round Valuation	Select Investors	Country	Sector	<b>Industry</b> Subindustry	% of Total Funding
6	Alice	\$127M	Series C 2021-12-21	N/A	SoftBank Group, Kaszek Ventures, ThornTree Capital Partners, Allen & Company, G Squared	Brazil	Internet	<b>Internet Software &amp;</b> <b>Services</b> Healthcare	3.2%
7	isaac	\$125M	<b>Series B</b> 2021-11-09	N/A	General Atlantic, Kaszek Ventures, SoftBank Latin America Fund	Brazil	Software (non- internet/mobile)	<b>Billing, Expense Management, And Procurement Software</b> N/A	3.1%
7	stori	\$125M	<b>Series C</b> 2021-11-11	N/A	GGV Capital, GIC, General Catalyst, Lightspeed Venture Partners, Source Code Capital	Mexico	Mobile & Telecommunications	Mobile Software & Services Accounting & Finance	3.1%
9	Open Co	\$115M	<b>Series A</b> 2021-12-15	N/A	SoftBank Latin America Fund, International Finance Corporation, LTS Investments, Raiz Investimentos	Brazil	Software (non- internet/mobile)	<b>Accounting &amp; Finance Software</b> N/A	2.9%
10	Pismo	\$108M	<b>Series B</b> 2021-10-19	N/A	SoftBank Group, Accel, Redpoint e.ventures, Amazon, B3	Brazil	Internet	<b>Internet Software &amp; Services</b> Payments	2.7%

### STATE OF VENTURE LATAM M&A, IPO, and SPAC exits all reach record totals




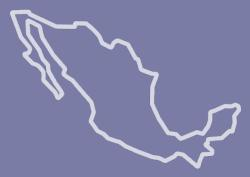
### STATE OF VENTURE LATAM M&A exits hit a quarterly high in Q4'21, IPOs and SPACs down QoQ



## STATE OF VENTURE LATAM LatAm: Top investors by company count in Q4'21

	Investor	Company Count	Investor Group	Country
1	Kaszek Ventures	15	VC	Argentina
2	Monashees+	13	VC	Brazil
3	SkyVision Capital	10	VC	Virgin Islands (British)
4	Norte Ventures	7	VC	Brazil
5	Canary VC	6	VC	Brazil
5	FTX	6	Corp	Bahamas
5	Gate.io	6	Corp	Cayman Islands
5	ONEVC	6	VC	Brazil
5	Solar Eco Fund	6	Asset/investment management	Virgin Islands (British)
5	Youbi Capital	6	Private equity	Cayman Islands
5	mgnr	6	VC	Cayman Islands





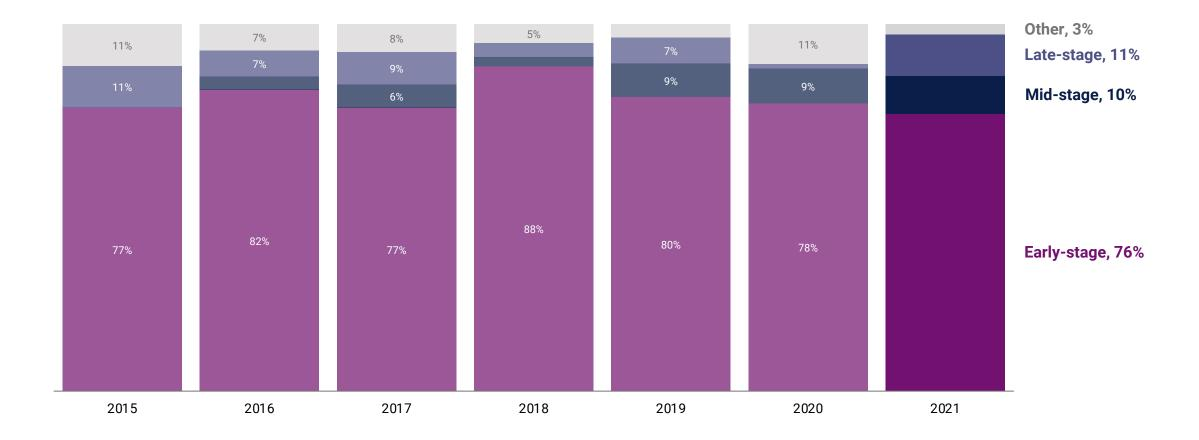
# Mexico

LATAM | Q4 2021

# **Funding and deals drop QoQ in Q4'21**




### **STATE OF VENTURE** LATAM MEXICO Late-stage deal share jumps to 11%



## **STATE OF VENTURE** LATAM MEXICO **Mexico: Top equity deals in Q4'21**

	Company	Round Amount	<b>Round</b> Date	Round Valuation	Select Investors	Sector	<b>Industry</b> Subindustry	% of Total Funding
1	stori	\$125M	Series C 2021-11-11	N/A	GGV Capital, GIC, General Catalyst, Lightspeed Venture Partners, Source Code Capital	Mobile & Telecommunications	Mobile Software & Services Accounting & Finance	19.9%
2	Kueski	\$102M	<b>Series D</b> 2021-12-02	N/A	Stepstone Group, Angel Ventures Mexico, Richmond Global, Rise Capital, Tuesday Capital	Internet	Internet Software & Services Accounting & Finance	16.2%
3	Clara	\$70M	<b>Series B</b> 2021-12-06	\$1.0B	Coatue Management, DST Global, General Catalyst, Monashees+, Picus Capital	Internet	<b>Internet Software &amp; Services</b> Billing, Expense Management, And Procurement	11.1%
4	Merama	\$60M	<b>Series B</b> 2021-12-09	\$1.2B	Advent International, SoftBank Latin America Fund	Business Products & Services	<b>Consulting &amp; Outsourcing</b> Management & Strategy Consulting	9.6%
4	Nowports	\$60M	<b>Series B</b> 2021-12-17	N/A	Tiger Global Management, DST Global, Base10 Partners, Broadhaven Capital Partners, Foundation Capital	Software (non- internet/mobile)	<b>Supply Chain &amp; Logistics Software</b> N/A	9.6%

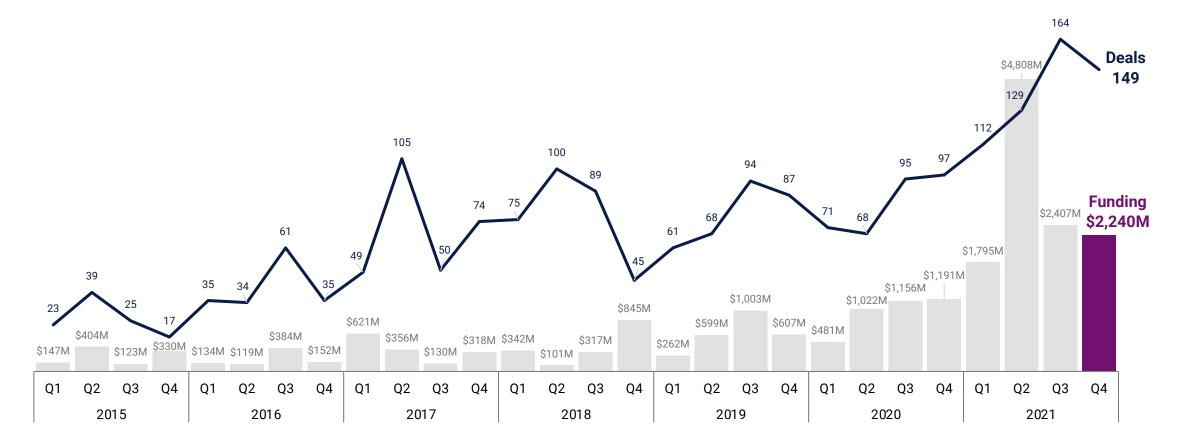






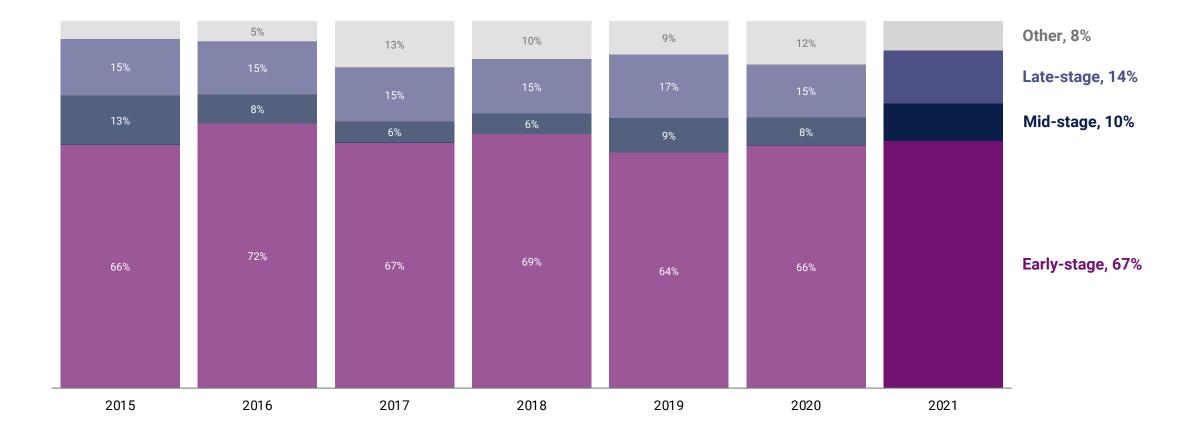
LATAM | Q4 2021

### STATE OF VENTURE | LATAM | BRAZIL Funding down slightly QoQ in Q4'21



### **STATE OF VENTURE** | LATAM | BRAZIL

# Early-stage deal share continues to dominate



## **STATE OF VENTURE** LATAM BRAZIL **Brazil: Top equity deals in Q4'21**

	Company	Round Amount	<b>Round</b> Date	Round Valuation	Select Investors	Sector	<b>Industry</b> Subindustry	% of Total Funding
1	Facily	\$250M	<b>Series D</b> 2021-11-16	\$850M	DX Ventures, Delivery Hero, Tru Arrow Partners	Internet	<b>E-commerce</b> E-commerce Enablement	11.2%
2	CargoX	\$200M	<b>Series F</b> 2021-10-21	\$1.0B	SoftBank Group, Tencent Holdings, Lightrock, Valor Capital Group, Oikos	Internet	Internet Software & Services Supply Chain & Logistics	8.9%
3	Olist	\$186M	<b>Series E</b> 2021-12-15	\$1.5B	Wellington Management, Goldman Sachs Asset Management, Kevin Efrusy, SoftBank Latin America Fund, Valor Capital Group	Internet	<b>E-commerce</b> Marketplace	8.3%
4	Facily	\$135M	<b>Series D</b> 2021-12-23	N/A	Goodwater Capital, Prosus Ventures, Quona Capital, Tru Arrow Partners, Citius	Internet	<b>E-commerce</b> E-commerce Enablement	6.0%
5	Alice	\$127M	Series C 2021-12-21	N/A	SoftBank Group, Kaszek Ventures, ThornTree Capital Partners, Allen & Company, G Squared	Internet	Internet Software & Services Healthcare	5.7%

#### STATE OF VENTURE

### **Report Methodology**

You can download the underlying data found in this report here: https://www.cbinsights.com/reports/CB-

Insights\_Venture-Trends-2021.xlsx.

If you have questions about the definitions or methodological principles used, or if you feel that your firm has been underrepresented, please reach out to info@cbinsights.com.

#### What is included:

Equity financings into private companies only. Funding rounds raised by public companies of any kind on any exchange (including Pink Sheets) are excluded from our numbers, even if they received investment from a venture firm.

Only includes the investment made in the quarter for tranched investments. If a company does a second closing of its Series B round for \$5M and previously had closed \$2M in a prior quarter, only the \$5M is reflected.

Round numbers reflect what has closed, not what is intended. If a company indicates the closing of \$5M out of a desired raise of \$15M, our numbers reflect only the amount which has closed.

Only verifiable fundings are included. Fundings are verified via (1) various federal and state regulatory filings; (2) direct confirmation with firm or investor; (3) press release; or (4) credible media sources.

Equity fundings to joint ventures and spinoffs/spinouts are included.

Unicorn data includes private companies valued at \$1B or more in the private markets globally, per the same 4 sources listed above and relied on for funding events, which include valuations disclosed in credible media sources. The list is maintained publicly and updated in real time at https://www.cbinsights.com/research-unicorn-companies.

Geography notes: Israel funding figures are classified in Asia; Caribbean region figures included in Latin America, or "LatAm"; funding to Australia and Africa is included in global figures but not spotlighted in this report.

Rounds to private companies that may be majority- or minorityowned subsidiaries of other private companies.

Valuation data includes estimates to calibrate median and average valuations based on current and previous quarter disclosed valuations gathered from the aforementioned four sources. The estimating method will control for the oversampling of large rounds that are reported quickly versus a comparative lag in valuations obtained from other sources.

Exits include IPO, SPACs, M&A and other liquidity events; only first exits are counted.

Headquarters are determined by publicly available sources including company-owned websites and profiles, legal filings, and press releases.

All figures in the report are in USD.

US financing trends follow the combined statistical area (CSA) methodology. Silicon Valley refers to the San Jose-San Francisco-Oakland CSA.

### What is excluded:

No contingent funding. If a company receives a commitment for \$20M subject to hitting certain milestones but first gets \$8M, only the \$8M is included in our data.

No business development/R&D arrangements, whether transferable into equity now, later, or never. If a company signs a \$300M R&D partnership with a larger corporation, this is not equity financing nor is it from venture capital firms. As a result, it is not included.

No buyouts, consolidations, or recapitalizations. All three of these transaction types are commonly employed by private equity firms and are tracked by CB Insights. However, they are excluded for the purposes of this report.

No private placements. These investments, also known as PIPEs (Private Investment in Public Equities), are not included even if made by a venture capital firm.

No debt/loans of any kind (except convertible notes). Venture debt or any kind of debt/loan issued to emerging, startup companies, even if included as an additional part of an equity financing, is not included. If a company receives \$3M with \$2M from venture investors and \$1M in debt, only the \$2M is included in these statistics.

No non-equity government funding. Grants or loans by the federal government, state agencies, or public-private partnerships to emerging, startup companies are not included.

No fundings to subsidiaries of a larger parent corporation unless that subsidiary is a private entity and meets other criteria for inclusion.

Accelerators, incubators, business plan competitions, and economic development entities are excluded from rankings of most active investors, even if making equity financings.

Rankings for top investors are calculated according to "company count," or the number of unique companies an investor funds in a quarter, and so excludes follow-on deals.

